



Children's Social Care Statistics for Northern Ireland 2021/22







Reader Information

Document purpose This bulletin details statistical information relating to children's

social care services in Northern Ireland during the year ending

31 March 2022.

Reporting period 1 April 2021 – 31 March 2022.

Authors / statisticians Heidi Rodgers and Jessica McCluney.

Publication Date 3 November 2022.

Issued by Community Information Branch

Information & Analysis Directorate, Department of Health

Stormont Estate, Belfast, BT4 3SQ, Northern Ireland

Tel (028) 90522580

Email cib@health-ni.gov.uk

www.health-ni.gov.uk/articles/children-adopted-care

Target Audience Directors of Children's Services, Chief Executives of Boards

and HSC Trusts in Northern Ireland, health care professionals,

academics and social care stakeholders.

User Feedback We welcome your feedback. If you have any comments on

this publication, please contact Community Information Branch

cib@health-ni.gov.uk.

Copyright This publication is Crown copyright and may be reproduced

free of charge in any format or medium. Any material used must be acknowledged, and the title of the publication

specified.

Price Free.



Statistics and research for the <u>Department of Health</u> is provided by the <u>Information and Analysis Directorate</u> (IAD). IAD is responsible for compiling, processing, analysing, interpreting and disseminating a wide range of statistics covering health and social care.

The statisticians within IAD are out posted from the <u>Northern Ireland Statistics & Research Agency</u> (NISRA) and the statistics are produced in accordance with the principles and protocols set out in the <u>Code of Practice for Official Statistics</u>.

IAD comprises four statistical sections: Hospital Information, Community Information, Public Health Information & Research and Project Support Analysis. This publication is produced by Community Information Branch.

About Community Information Branch: The purpose of Community Information Branch (CIB) is to promote effective decision making in children and adult social services by providing quality information and analysis.

We collect, analyse, and publish a wide range of community information that is used to help monitor the delivery of personal social services policy. Information collected by CIB is used to assess HSC Trust performance, for corporate monitoring, policy evaluation, and to respond to parliamentary/assembly questions. All publications can be found on the Department of Health's website.

Our Vision and Values

- Provide up-to-date, quality information on children and adult social services and community health;
- to disseminate findings widely with a view to stimulating debate, promoting effective decision-making and improvement in service provision; and
- be an expert voice on social care information.

© Crown Copyright 2022

CONTENT

READER INFORMATION	2
CONTENT	4
CHILDREN'S SOCIAL CARE SUMMARY	7
INTRODUCTION	8
Children (Northern Ireland) Order 1995	8
Children in Northern Ireland	8
SECTION ONE: CHILDREN IN NEED	10
Key Findings	10
Children in Need in Northern Ireland	10
Children in Need with a disability	12
Children in Need – Religion and Ethnicity	13
Children in Need Referrals	13
SECTION TWO: CHILD PROTECTION	15
Key Findings	15
The Child Protection Register	15
Category of Abuse	19
Legal Status	20
Duration on the Register	20
Child Protection Referrals	22
Child Protection Investigations	23
Initial Case Conferences	24
Registrations, De-registrations and Re-registrations	25
Child Protection Comparability across the United Kingdom	28
SECTION THREE: CHILDREN IN CARE	29
Key Findings	29
Children in Care in Northern Ireland	29
Children in care by HSC Trust	32

Children in care with a Disability	32
Legal Status of Children in Care	34
Placement of Children in Care	35
Duration in Care	37
Admissions to Care	38
Discharges from Care	39
UK & Ireland Comparison of Children in Care Statistics	42
Short Breaks	44
SECTION FOUR: CHILDREN'S RESIDENTIAL HOMES	45
Statutory and Independent Residential Homes	
SECTION FIVE: CHILDREN'S DAY CARE	
Key Findings	
Children's Day Care Provision in Northern Ireland	
HSC Trust Sponsored Places in Day Care	48
SECTION SIX: FOSTER CARERS – EXPERIMENTAL STATISTICS	49
Key Findings	49
Foster carers	49
Number of foster care placements	50
Going the Extra Mile	50
Foster Care Recruitment	51
De-Registrations	52
SECTION SIX: YOUNG PEOPLE SUBJECT TO LEAVING CARE ACT – EXP	ERIMENTAL
STATISTICS	53
Key Findings	53
Leaving Care Act	53
Named social worker and personal adviser	54
Accommodation of those young people who had left care	54
APPENDIX A - TECHNICAL NOTES	56
APPENDIX B – DATA DEFINITIONS	59

ADDITIONAL INFORMATION6			
Data tables can be downloaded from:			
Children's Social Care Statistics in Northern Ireland Web Link			

Children's social care summary

5 year comparison

Children's social care	2016/17	2021/22	Direction of travel
Number of Children in Need	22,737	24,545	1
Number of Children in Need Referrals	37,618	34,969	1
Number on the Child Protection Register	2,132	2,346	1
Number of new Child Protection registrations	2,139	2,051	1
Number of Children in Care	2,983	3,624	1
Proportion in Foster Care	78%	83%	1
Number of Children's Residential Homes	45	48	1
Number of Providers of Daycare	4,524	3,606	1
Number of Daycare places	60,903	59,213	1

Introduction

Children (Northern Ireland) Order 1995

The Children (Northern Ireland) Order 1995 (the Children Order) is the principal statute governing the care, upbringing and protection of children in Northern Ireland. It affects all those who work and care for children, whether parents, paid carers or volunteers. The Children Order emphasises the unique advantages to a child being brought up within his or her own family. In practice, this means that the Children Order sees families as a major way of supporting and helping children. Health and Social Care (HSC) Trusts have the power and in some circumstances the duty, under the Children Order, to help children by providing services to their families.

A child can be referred to Social Services for a variety of reasons. When a child is referred, Social Services undertake an initial assessment to determine if that child is a 'child in need' as defined by the Children Order. If a child is considered to be a child in need, services should be offered to assist the child's parents/carers to meet that identified need. Should there be concerns that a child may be suffering or at risk of suffering 'significant harm', Social Services will conduct an investigation under Article 66 of the Children Order and respond appropriately. A Child Protection Case Conference may be convened and the child's name included on the Child Protection Register and a Child Protection Plan drawn up to safeguard the child. If there are significant concerns that indicate authoritative intervention is required, Social Services may make an application to the Court for a Legal Order to enable them to afford an appropriate level of safeguarding to the child. This may include removing a child from its family and into the care of the HSC Trust.

Children in Northern Ireland

There are 441,108 children living in Northern Ireland¹. At 31 March 2022, 24,545 of these were known to Social Services as a child in need. Furthermore, 2,346 were on the Child Protection Register and 3,624 were children in care of the HSC Trusts (a looked after child).

Considerable resources go into safeguarding children. Just under £277m is spent annually on family and child care within Personal Social Services in Northern Ireland^{2,3} and some 2,009 Social Service staff employed are specifically graded as Child and Family Care social workers⁴. Many other work groups would also be involved in children's social care, such as managerial and administrative teams, multidisciplinary teams and staff in different residential settings. In addition, the Courts and educational system could also be involved in many aspects of children's social care.

¹ Mid-Year Estimate 2020 (NISRA 2021).

² Trust Financial Returns (TFR P), 2019/20, Personal and Social Service Spend (excluding Community Spend) for Family and Child Care Programme of Care (PoC3).

³ Children can also be treated under other Programmes of Care e.g. Independent and Statutory Residential Homes for Children with learning disabilities come under the Learning Disability PoC 6.

⁴ Northern Ireland Health and Social Care Workforce Census (31 March 2022), DoH.

This annual bulletin presents the latest figures on children in need, the Child Protection Register and looked after children, as well as information on residential homes and day care provision.

Figure 1. Rate of Children in Need, on the Child Protection Register and Looked after per 10,000 child population in Northern Ireland at 31 March 2022

Source: Delegated Statutory Functions / Corporate Parenting Returns Mid-Year Estimate 2020 (NISRA 2021).

	Children in Need (Rate per 10,000	Child Protection Register (Rate per 10,000	Looked after children (Rate per 10,000
HSC Trust	child population)	child population)	child population)
Belfast	501.6	44.5	121.9
Northern	498.5	47.8	68.6
South Eastern	480.8	43.9	78.4
Southern	686.6	59.4	59.2
Western	608.5	72.3	95.6
Northern Ireland	556.4	53.2	82.2

Section One: Children in Need

A Child is in Need if:

- He or she is unlikely to achieve or maintain, or to have the opportunity of achieving or maintaining, a reasonable standard of health or development without the provision of services by an authority;
- His or her health or development is likely to be significantly impaired;
- Or further impaired without the provision of such services, or he or she is disabled.

Source: Children (Northern Ireland) Order 1995 - Guidance and Regulations.

Key Findings

- At 31 March 2022, 24,545 children in Northern Ireland were known to Social Services as a child in need;
- Some 34,969 children were referred to Social Services during 2021/22, the largest proportion of these children were referred by the Police (36%).

Children in Need in Northern Ireland

At 31 March 2022, 24,545 children in Northern Ireland were known to social services as a child in need⁵. This represented 556 children per 10,000 child population⁶. The Southern HSC Trust had the largest proportion (28%) of the children in need and the highest rate of children in need (687 children per 10,000 child population).

⁵ Known to social services indicates that social services has an open case file for a child.

⁶ 2020 Mid-Year Population Estimate (NISRA 2021).

Figure 2. Number of Children in Need by HSC Trust (31 March 2022)

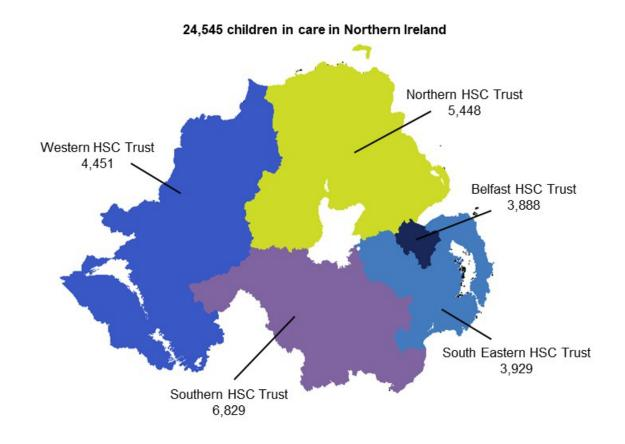


Table 1. Number and rate of children in need by Health and Social Care Trust

Source: Delegated Statutory Functions Return 10.1.1. 2020 Mid-Year Population Estimate (NISRA 2021).

HSC Trust	Number of children in need	Rate of children in need per 10,000 child population
Belfast	3,888	501.6
Northern	5,448	498.5
South Eastern	3,929	480.8
Southern	6,829	686.6
Western	4,451	608.5
Northern Ireland	24,545	556.4

Of the children in need at 31 March 2022, a higher proportion were male than female (55% and 45% respectively). This gap was slightly larger than the gender split in the child population in general, with 51% male and 49% female under 18 years of age⁷. The age profile of the children in need population was similar to that observed in the general Northern Ireland population (see Table 2).

⁷ 2020 Mid-Year Population Estimate (NISRA 2021).

Table 2. Age distribution of Children in Need and the Northern Ireland Child Population

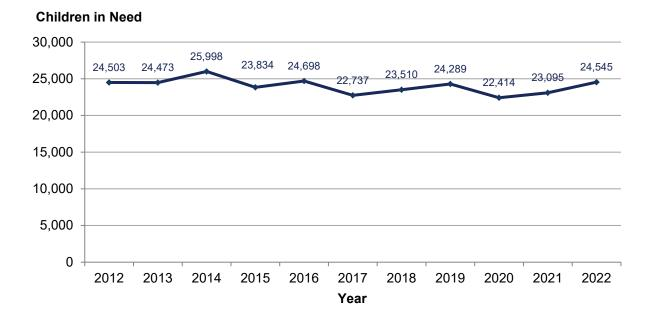
Source: Delegated Statutory Functions Return 10.1.1. 2020 Mid-Year Population Estimate (NISRA 2021).

Children in Northern Ireland	Under 1 year	1 – 4 years old	5 – 11 years old	12 – 15 years old	16+ years old
Children in Need	3%	18%	42%	25%	11%
Northern Ireland child population	5%	22%	41%	22%	10%

The number of children in need regionally at 31 March 2022 was 6% higher than in 2021 when there were 23,095 children in need. Although the regional number was similar, there was some larger annual change within the Trusts, with the Southern HSC Trust figure increasing by 24% and Western HSC Trust decreasing by 12%. Year on year fluctuations in children in need figures, in each HSC Trust area, are not uncommon.

Figure 3. Number of Children in Need in Northern Ireland at 31 March (2012 – 2022)

Source: Delegated Statutory Functions Return 10.1.1.



Children in Need with a disability

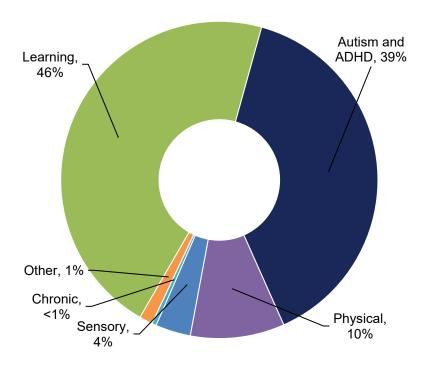
Of the 24,545 children in need in Northern Ireland, 19% (4,601) were recorded as having a disability. There is no statutory requirement for a child with a disability to be registered or have an open case file with the Social Services. The figures presented here therefore do not represent the prevalence of children with different disabilities in Northern Ireland but are rather a reflection of the service demand.

The HSC Trusts reported more male children in need with a disability (23%) than females (13%). Furthermore, each of the disability categories (with the exception of 'Other disabilities') had higher numbers of males than females. This was most evident amongst

those recorded as having Autism (including Aspergers) or ADHD⁸, where almost three quarters (74%) were males. These findings are consistent with those published in *'The Prevalence of Autism (including Asperger's syndrome) in School Age Children in Northern Ireland* ⁹, published on the Department's website.

Figure 4. Type of disability of the 4,545 Children in Need who were recorded with a disability at 31 March 2022





Children in Need - Religion and Ethnicity

Just under a third of children in need (31%) had their religion recorded as Roman Catholic; 24% were Protestant including other Christian faiths; and 7% had other religious faiths. Some 4% were recorded as having no religious beliefs, while religious affiliation was not recorded, not known or refused to be disclosed for 34%.

Almost three quarters (71%) of the children in need were recorded as White, with 6% from Ethnic Minorities (including Irish Travellers, Roma Travellers, Asian, Black and those of mixed Ethnicity). Ethnic background was not recorded for 22% of children in need.

Children in Need Referrals

A referral is defined as a request for services to be provided by children's social care and is in respect of a child who is currently not assessed to be in need¹⁰. A referral may result in an

⁸ Autism and ADHD are recorded together due to the way the service is configured.

⁹ https://www.health-ni.gov.uk/articles/autism-statistics

¹⁰ A referral for a child who is already assessed to be in need is treated as a 'significant event' and in the child's file is not counted as a new referral.

initial assessment of the child's needs, the provision of information or advice, referral to another agency or alternatively no further action.

During the year ending 31 March 2022, 34,969 children were referred to HSC Trusts in Northern Ireland¹¹, an increase of 9% on the previous year. As in previous years, the South Eastern HSC Trust received the smallest proportion of the regional total of referrals (10%), the other Trusts shared between 20% and 25% of all referrals¹². The Northern HSC Trust had the largest increase in the number of referrals received between 2020 and 2021 (13%) and the Western HSC Trust had the least increase (6%).

As in previous years, the police were the source of the referrals for the largest proportion of children in need referred (36%), followed by Social Services (8%).

Table 3. Children Referred by Source Year Ending 31 March

Source: Delegated Statutory Functions Return 10.1.4(b).

Referral Source	2017	2018	2019	2020	2021	2022
Police	29%	31%	33%	33%	39%	36%
Social Services	20%	17%	12%	11%	9%	8%
Hospital	7%	7%	7%	7%	6%	6%
School/Educational Welfare Officer	7%	8%	8%	8%	5%	8%
Relative	6%	5%	6%	5%	4%	4%
Court/Probation Officer	5%	4%	3%	3%	2%	3%
Anonymous	4%	4%	4%	4%	4%	4%
General Practitioner	3%	3%	3%	3%	3%	3%
Community Nurse/Health Visitor	3%	3%	4%	3%	3%	3%
Voluntary Organisation	3%	2%	2%	1%	1%	1%
Self	1%	1%	2%	2%	1%	1%
Northern Ireland Housing Executive	<1%	<1%	<1%	<1%	<1%	<1%
Other	11%	14%	16%	20%	23%	24%

¹¹ Please note that to calculate this figure two half yearly collections are combined, therefore it is possible that some double counting may occur.

12 See Tables for further details - https://www.health-ni.gov.uk/articles/children-need.

Section Two: Child Protection

The Child Protection Register is a confidential list of all children in the area who have been identified at a child protection conference as being at significant risk of harm and for whom a specific Child Protection Plan has been set out to keep them safe from harm.

Source: Children's Legal Centre

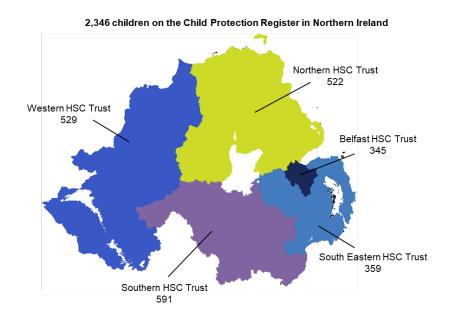
Key Findings

- At 31 March 2022, 2,346 children were listed on the Child Protection Register;
- Neglect and physical abuse were the main reasons for a child being on the Child
 Protection Register and accounted for over three quarters of all on the register (73%);
- A total of 1,552 child protection referrals were received by HSC Trusts¹³;
- There were 2,051 new registrations to the Child Protection Register and 1,963 deregistrations during the year.

The Child Protection Register¹⁴

At 31 March 2022, 2,346 children and young people were listed on the Child Protection Register in Northern Ireland. This represented 53.2 children per 10,000 population under 18 years of age.

Figure 5. Number of children on the Child Protection Register by HSC Trust (31 March 2022)



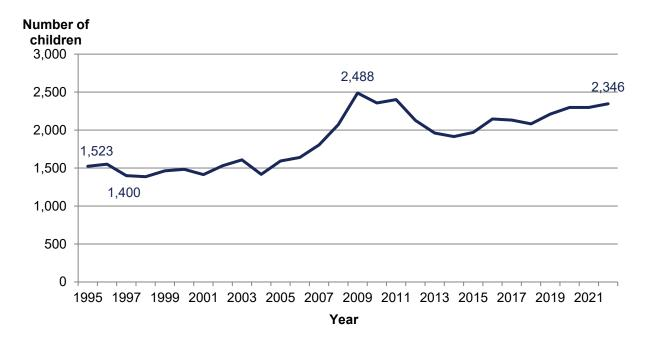
¹³ Referrals in regards to children without an open social work case file.

¹⁴ The figures presented in this section relate to child protection statistics for the year ending 31 March. The Department of Health also publish <u>quarterly child protection</u> statistics.

Since the introduction of the Children Order (1995), the highest number of children registered on the Child Protection Register occurred in 2009 (2,488), which may have been influenced by several high profile child protection cases covered by the media around this time. The lowest number of children on the Register occurred in 1997, when 946 fewer children were on the Register than in 2022. Overall, there has been a small, gradual increase of numbers since 2014, and the numbers on the Register increased by 2% between 2021 and 2022.

Figure 6. Number of children on the Child Protection Register in Northern Ireland at 31 March (1995 – 2022)

Source: Children Order Return CPR1.



There was a 50:50 split of males and females of the 2,346 children on the Register, similar to the gender split in the general children's population. However, the age distribution on the register did not mirror the general age distribution of the child population in Northern Ireland. The Child Protection Register had a higher proportion of children aged under five compared with the overall child population (36% and 27% respectively). Conversely, the Northern Ireland population had a higher proportion of those aged 12 and over than represented on the register (33% and 27% respectively).

Table 4. Age distribution on the Child Protection Register and the Northern Ireland Child Population

Source: Children Order Return CPR1, 31 March 2022. 2020 Mid-Year Population Estimate (NISRA 2021).

Children in Northern Ireland	Under 1 year	1 – 4 years old	5 – 11 years old	12 – 15 years old	16 years old and over
Children on the Child Protection Register	10%	27%	37%	21%	6%
Northern Ireland child population	5%	22%	41%	22%	10%

The Southern HSC Trust had the largest number of children on their Child Protection Register compared with the other HSC Trusts (25% of the overall number). When taking the Trusts' child populations into account, the Western HSC Trust had the highest rate of children on the Child Protection Register (72.3 children per 10,000 child population). The South Eastern HSC Trust had the lowest rate with 43.9 children per 10,000 population.

Table 5. Children on the Child Protection Register by HSC Trust (31 March 2022)

Children Order Return CPR1, 31 March 2022.

2020 Mid-Year Population Estimate (NISRA 2021).

HSC Trust	Numbers on the Child Protection Register	Rate of children in need per 10,000 child population
Belfast	345	44.5
Northern	522	47.8
South Eastern	359	43.9
Southern	591	59.4
Western	529	72.3
Northern Ireland	2,346	53.2

Figure 7. Rate of children on the Child Protection Register per 10,000 population under 18 by HSC Trust at 31 March (2014 – 2022)

Source: Children Order Return CPR1.

2020 Mid-Year Population Estimates (NISRA 2021).

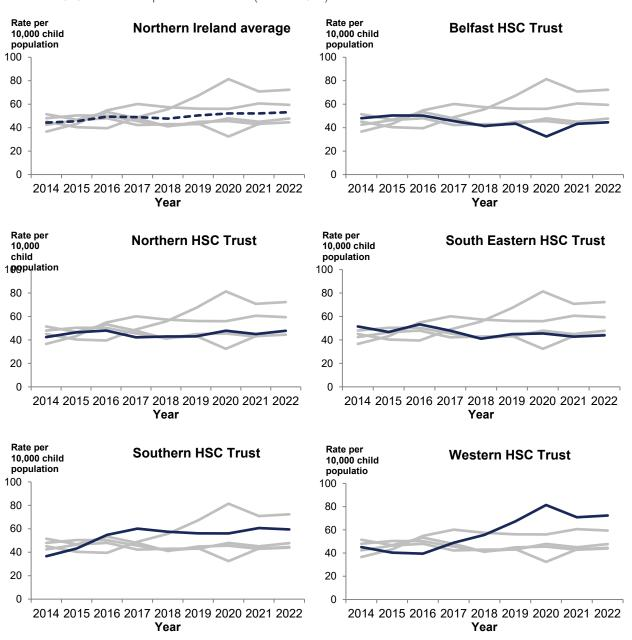


Figure 7 sets out the rate of children on the Child Protection Register per 10,000 child population between 2014 and 2022. The Northern Ireland rate has gradually risen over this period from 44.3 to 53.2 children per 10,000 of the child population.

There can be some year-on-year fluctuation in the rates at HSC Trust level, however the Western HSC Trust rate has seen a large increase since 2014 and the Northern HSC Trust has had the most stabile rate.

Category of Abuse

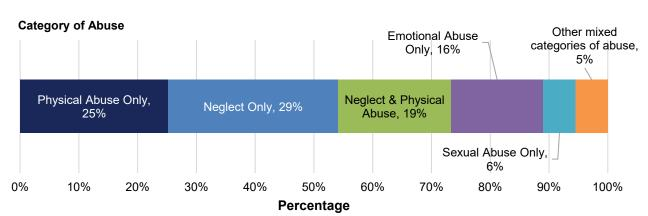
The category of abuse under which each child is considered to be at risk is decided at the Child Protection Case Conference. When agreement is reached that the child is at risk and protection is necessary, each child is recorded under the category that best reflects the nature of the risk.

The four main categories used are: **neglect**, **physical abuse**, **sexual abuse**, and **emotional abuse**. For more complex cases mixed categories are used e.g. 'neglect and physical abuse' or 'physical and sexual abuse.'

- **Neglect:** Actual or likely persistent or severe neglect of a child, or the failure to protect a child from exposure to any kind of danger, including cold and starvation, or persistent failure to carry out important aspects of care, resulting in significant impairment of the child's health or development, including non-organic failure to thrive.
- **Physical Abuse:** Actual or likely deliberate physical injury to a child, or wilful or neglectful failure to prevent physical injury or suffering to a child including deliberate poisoning, suffocation or Munchausen syndrome by proxy.
- **Sexual Abuse:** Actual or likely exploitation of children or adolescents. The child may be dependent and/or developmentally immature.
- Emotional Abuse: Actual or likely, persistent or severe emotional ill treatment or rejection resulting in severe adverse effects on the emotional, physical and/or behavioural development of a child.

Neglect and Physical Abuse were the main reasons for a child or young person being on the Child Protection Register. The categories Neglect Only, Physical Abuse Only, and Neglect and Physical Abuse accounted for 73% of all cases on the Child Protection Register at 31 March 2022. Neglect Only was the largest single cause of a child being placed on the register (29%) while the combination of Neglect and Physical was the most common cause of the mixed categories (19%). Sexual abuse was the least likely single cause of a child being placed on the protection register (6%).

Figure 8. Children on the Child Protection Register by Category of Abuse at 31 March 2022



Source: Children Order Return CPR2, 31 March 2022.

There were some differences between the HSC Trusts in category of abuse. In the Belfast HSC Trust Neglect and Physical Abuse and Neglect Only were the most common categories of abuse, Physical Abuse Only in the Northern and Southern HSC Trust, Neglect and Physical Abuse in the South Eastern HSC Trust, and Emotional Abuse Only in the Western HSC Trust¹⁵.

There may be some year on year fluctuation in category of abuse at Trust level, however, the regional figures have stayed relatively stable. The proportion of children on the register in each category of abuse has only seen small percentage point changes over recent years 16.

Legal Status

The Child Protection Register identifies any children for whom there are serious concerns, and as such, the children on the register do not need to have a specific legal status. Those children on the register with a legal status are in a number of cases likely to be crossovers with looked after children.

The majority, 87%, of children on the Child Protection Register at 31 March 2022 had no recorded legal status, 6% were Accommodated (Article 21), 4% had Interim Care Orders and 1% had Care Order (Article 50 or 59), 1% had Supervision Orders, and a further 1% had Other legal statuses¹⁷. These figures were similar to those recorded in previous years.

There was some variation between the Trusts, with 6% in the Southern HSC Trust and 7% in the Northern HSC Trust having a legal status whereas in the other three HSC Trusts, between 16% and 21% of children registered had a legal status.

Duration on the Register

Of the 2,346 children on the Child Protection Register at 31 March 2022, almost two-thirds (64%) had been on the register for less than one year. Some 105 children (4%) had been on the register for three years or longer.

There has been a gradual increase in the duration children are on the Child Protection Register between 2014 and 2022 (Fig.9). Some 26% of children had been registered for a year or longer at 31 March 2014 compared to 36% at 31 March 2022. There were only minor differences in the duration on the Child Protection Register across the HSC Trusts (see tables for details).

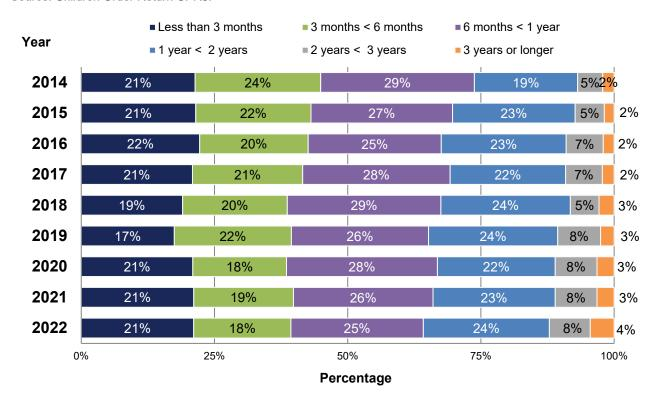
¹⁵ Some of these differences may in part be down to how the categories are recorded on the administrative systems.

¹⁶ Please see <u>Tables</u> for details of category of abuse broken down by HSC Trust and annual trend figures.

¹⁷ Please see Appendix B for definitions of different legal statuses.

Figure 9. Children on the Child Protection Register by duration at 31 March (2014 – 2022)

Source: Children Order Return CPR5.



Child Protection Referrals

A Child Protection Referral is one for which the initial assessment indicates that there may be Child Protection issues. The threshold for action should be the allegation or suspicion of child abuse. However the balance needs to be struck between taking action designed to protect the child from abuse while at the same time avoiding unnecessary intervention. Except in emergency situations or urgent cases when immediate protective action is required, referrals will require preliminary discussion with other professionals from the child protection agencies and with the referrer. In some cases it will be necessary to seek specialist opinion.

Source: 'Co-operating to Safeguard Children' DHSSPS, 2003.

A referral to social services that leads to a child protection investigation can take several routes. The definition above relates to a referral in regards to a child that is not already known to social services ¹⁸. A referral can also be made in regards to a child that is already known to social services, or who indeed is already on the child protection register. These referrals are called a 'significant event', indicating that an investigation may have to be carried out in light of new information relating to the child. Lastly, a referral may be made to social services that initially is not deemed to be child protection (eg a family support referral), however, during the initial assessment, social workers regard the child's situation to require a child protection investigation.

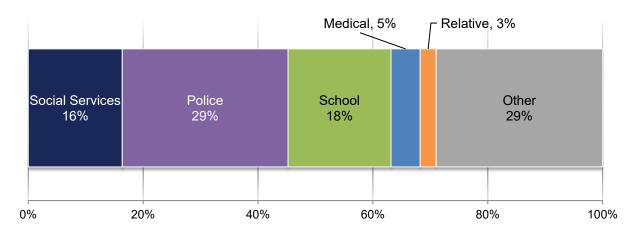
Although all routes may lead to a child protection investigation, only the first route described above is per definition a child protection referral. Historically, significant events have also been included in referral statistics. The work on trying to align these different strands of referrals in the five HSC Trusts into a consistent count is ongoing and therefore the reported referral figures have, as a result artificially dropped. HSC Trust comparison and year on year comparisons may therefore not be like-for-like comparisons. This must be kept in mind when interpreting the figures below¹⁹.

Figure 10. Child Protection Referrals by source of referral, year ending 31 March 2022

Source: Children Order Return CPR3 Part 1, 31 March 2022.

Note: Medical covers GPs, Community Nursing and Hospital.

'Other' includes Self, Anonymous, Voluntary Organisations and Other.



¹⁸ A child that currently does not have an open social work case file.

Children's Social Care Statistics 2021/22

¹⁹ Please note that it is anticipated that all strands of referrals will be reported on in future publications.

A total of 1,552 child protection referrals were received during the year ending 31 March 2022. This amounted to 35.2 referrals per 10,000 of the population under 18²⁰.

During 2021/22, Social Services accounted for 16% of all child protection referrals received, with 29% from the police and 18% from schools. Furthermore, 43 referrals were made by relatives, neighbours or friends (3%). Compared with previous years, there was an increase in the proportion of referrals from schools combined with a reduction in the proportion from Social Services. This change in source of referral may have been influenced by measures put in place in connection with Covid-19 restrictions during the 2020/21 year.

Child Protection Investigations

"Social Services and the police have, for some time, recognised the need to co-ordinate their investigations into suspected child abuse to ensure that each can fulfil its functions in a manner which best serves the child. Both are concerned about the child's welfare, although the former's concerns are dealt with by the civil law, and those of the police, by criminal law."

Child Protection Investigations are classified using one of the following categories:

- Joint Protocol (carried out jointly by social workers and the PSNI)
- Social workers
- PSNI

There were 3,208 child protection investigations carried out during 2021/22, a 8% increase from the previous year.

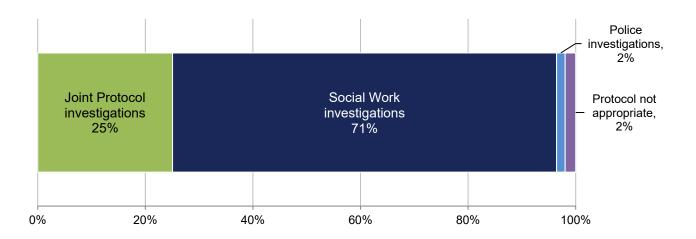
Almost three quarters (71%) of the 3,208 child protection investigations were carried out by social workers, with a further 25% Joint Protocol Investigations involving both the police and social workers. These figures were similar to those recorded the previous year. The remaining 4% (114 investigations) were either recorded as carried out by police only (51) or were deemed Protocol Not Appropriate (63).

Children's Social Care Statistics 2021/22

²⁰ Mid Year Estimate 2020 (NISRA 2021).

Figure 11. Child Protection Investigations (year ending 31 March 2022)

Source: Children Order Return CPR6, 31 March 2022.



Initial Case Conferences

The Case Conference is a meeting organised by the social work services to consult with other agencies to collate information about the child and family. The Child Protection Case Conference has a specific role regarding the protection of children. The purpose is to allow the participants to pool their knowledge of the child's health, development and functioning and the carer's capacity to ensure the safety and well-being of the child and assess risk.

During the year ending 31 March 2022, 2,346 Initial Case Conferences had been completed across Northern Ireland, a 4% increase on the previous year.

Some 87% of Initial Case Conferences resulted in a child being placed on the Child Protection Register during 2021/22. At HSC Trust level there was some variation ranging from 95% of case conferences resulting in registration in the South Eastern HSC Trusts to 79% in the Northern HSC Trust.

It is worth noting, the act of registration itself confers no protection on the child, and must be accompanied by a Child Protection Plan. It is the responsibility of the Case Conference to make recommendations on how agencies, professionals, and family should work together to ensure that the child will be safeguarded from future harm²¹.

²¹ Children's Services Definitions and Monitoring Guidance, Health and Social Care Board, 2014.

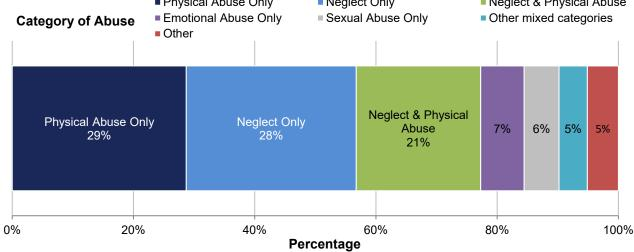
Registrations, De-registrations and Re-registrations

- Registration: The placement of a child onto the Child Protection Register. Where a
 child has moved on, or off the Register several times during the year each registration
 is recorded.
- **De-registration**: The removal of a child from the Child Protection Register. Where a child has moved on, or off the Register several times during the year each deregistration is recorded.
- Re-registration: The placement onto the Child Protection Register of a child who has already been on the register, irrespective of the date of their first registration on the Register.

During the year ending 31 March 2022, there were 2,051 registrations to the Child Protection Register, a 1% decrease on the previous year. The largest number of registrations occurred in the Southern HSC Trust where 513 took place during the year, with the Belfast HSC Trust accounting for the least amount (300 registrations). By age group, young people aged 16 and over were the least likely to be registered (4% of the overall total).

Figure 12. Registrations to the Child Protection Register by Category of Abuse year ending 31 March 2022





As it might be expected, the category of abuse reasons for new registrations *during* the year were similar to those of children on the Child Protection Register at *the end* of the year (see previous section). Some 77% of those children registered during the year were likely to suffer from Physical Abuse Only, Neglect Only or a combination of the two. Physical Abuse Only was the single largest category closely followed by Neglect Only, accounting for 29% and 28% of registrations respectively. Category of abuse broken down by HSC Trusts can be found in the Tables²²; however, it should be noted that figures at Trust level are small and therefore may exhibit large year on year variances.

²² Child protection register | Department of Health (health-ni.gov.uk)

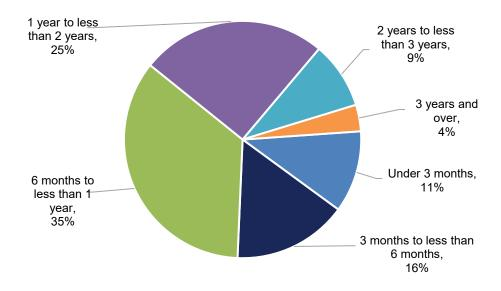
There were 377 re-registrations to the Child Protection Register during 2021/22, a decrease of 5% on the previous year when there were 396 re-registrations. Some 23% of all registrations in the Northern and South Eastern HSC Trusts were re-registrations, whereas the proportion in the other Trusts ranged from 13% to 17%.

Some 1,963 children were removed from the Child Protection Register during 2021/22, a decrease of 6% from the previous year.

Over a third (35%) of children were de-registered after spending between six months and one year on the register. A further 25% had been on the register for between one and two years. Some 11% of the children were de-registered after being registered for less than three months.

Figure 13. Child protection de-registrations by duration on register year ending 31 March 2022

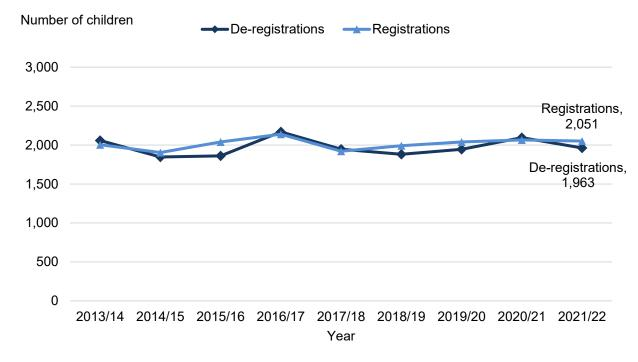
Source: Children Order Return CPR10.



Regionally, there were 88 more new registrations than de-registrations during the year. In general, the number of registrations and de-registrations have been similar the last years.

Figure 14. Number of registrations and number of de-registrations to the Child Protection Register, year ending 31 March (2014-2022)

Source: Children Order Return CPR10.



Child Protection Comparability across the United Kingdom

Child Protection systems across the United Kingdom vary but are generally comparable. Scotland's collection year for these figures are year end figures at 31 July. In comparison the collections in England, Wales and Northern Ireland are at 31 March.

Child protection figures in Northern Ireland during the first years of the century show a much different pattern compared to the other UK countries. Up to 2009 there was a very steep rise in the rate; followed by a slow decline to 2014. It has since been similar just above the rate in Wales and England.

Scotland has consistently had the lowest, and most consistent rate of children on its child protection register. A decline in numbers have been seen in both England and Wales the last years.

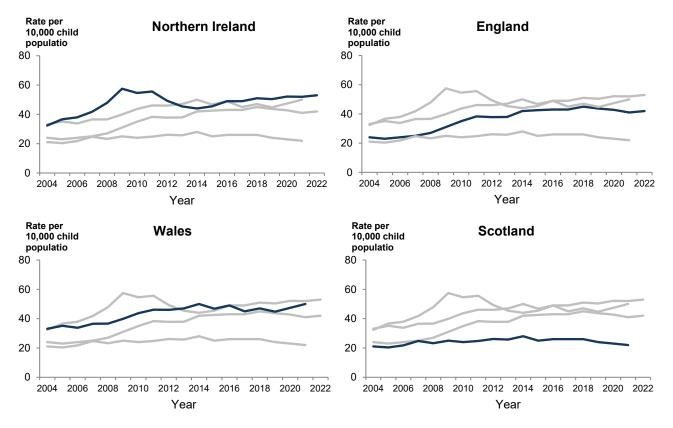
Figure 15. Cross UK comparison of rate of children on the Child Protection Register per 10,000 under 18's, 2004 – 2022

Sources:

England – 'Characteristics of Children in need' (figures at 31 March). Note: England changed source of collection in 2010, so caution should be made when comparing 2009 and 2010 figures.

Wales – StatsWales (figures at 31 March). Note: Wales did not collect data for 2019/20 and figure has therefore been estimated. The 2022 data has, at time of publication, not yet been released.

Scotland - 'Children's Social Work Statistics.' (figures at 31 July). The 2022 data has, at time of publication, not yet been released.



Section Three: Children in Care

A Child is Looked After by an Authority if he or she is in their care or if he or she is provided with accommodation for a continuous period of more than 24 hours by the Authority in the exercise of its Social Services function.

Source: 'Northern Ireland Social Work Law', White, 2006.

Key Findings

- At 31 March 2022, 3,624 children and young people were in care in Northern Ireland.
 This was the highest number recorded since the introduction of the Children (Northern Ireland) Order 1995;
- Some 22% of the children in care had been looked after for less than a year, with 32% looked after for five years or longer;
- Just over four fifths of the children in care were in foster care placements (83%), 7% placed with parents, 7% in residential care and 4% in other placements. This was similar to previous years;
- During 2020/21 there were 893 admissions to care and 726 discharges.

Children in Care in Northern Ireland

At 31 March 2022, 3,624 children were looked after in Northern Ireland. This was the highest recorded number of children in care since the introduction of the Children (Northern Ireland) Order 1995, representing 82.2 children per 10,000 of the child population²³.

The number of looked after children in Northern Ireland has risen by 37% in the last ten years and by 56% since 1999, the year with the lowest recorded number of looked after children under the 1995 Children Order legislation. The number of looked after children at 31 March 2022 was 3% higher than at the same time the previous year (3,530).

Of those children looked after at 31 March 2022, a slightly higher proportion were male than female (54% and 46% respectively). This differed to the general childrens population in Northern Ireland where there is a more even gender split (51% male and 49% female)²⁴.

Children in care had an older age profile compared with the general child population; 41% of the looked after population were aged 12 years and over whereas 33% of the general child population were in this age group.

²³ 2020 Mid-Year Population Estimate (NISRA 2021).

²⁴ 2020 Mid-Year Population Estimate (NISRA 2021).

Figure 16. Number of Children in Care by HSC Trust (31 March 2022)

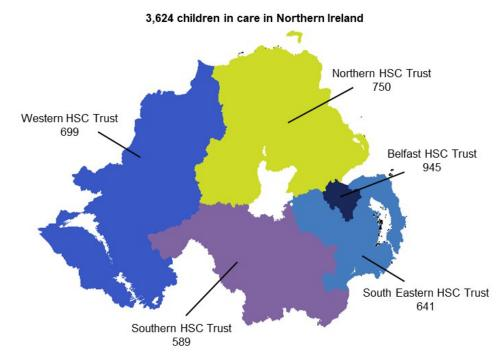


Figure 17. Children in Care in Northern Ireland at 31 March (1995 – 2022)

Source: Children Order Return LA1 & Delegated Statutory Functions Return 10.3.1.

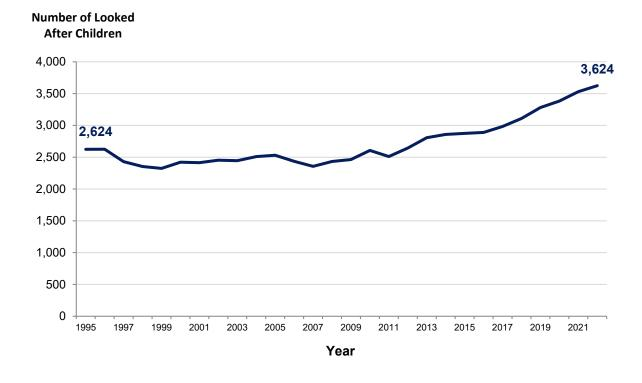


Table 6. Age distribution of Children in Care and the Northern Ireland child population

Source: Mid-Year Population Estimates 2020, NISRA (2021).

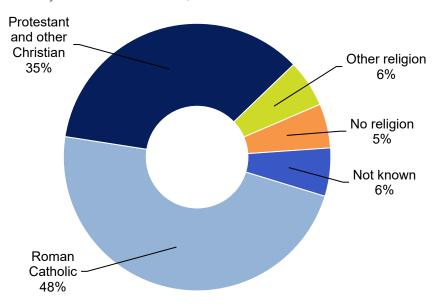
Source: Delegated Statutory Functions Return 10.3.1, 31 March 2022.

Children in Northern Ireland	Under 1 year	1 – 4 years old	5 – 11 years old	12 – 15 years old	16+ years old
Looked after children	3%	20%	36%	25%	16%
Northern Ireland child population	5%	22%	41%	22%	10%

Disaggregating on the basis of **religion** shows that the largest proportion of looked after children were Roman Catholics (48%), with 35% from Protestant or other Christian churches. Some 6% had other religious backgrounds and 5% were recorded as having no religious faith. Religion was unknown for 6% of the children in care.

Figure 18. Children in Care by religion (31 March 2022)

Source: Delegated Statutory Functions Return 10.3.2, 31 March 2022.



The **ethnicity** for the vast majority of children looked after in Northern Ireland was white (91%). A further 7% was made up of a variety of ethnicities including Black, Irish / Roma Travellers, Chinese, Indian, Bangladeshi and mixed / other ethnic groups²⁵.

At 31 March 2022, some 7% (256) of the looked after children were also on the **Child Protection Register** in Northern Ireland²⁶. This was one percentage point higher than the previous year. Proportions ranged from 4% in the Northern and Southern HSC Trusts, to 12% in the Western HSC Trust.

²⁵ Ethnicity was not stated for 2% of the children in care.

²⁶ Source: Delegated Statutory Functions Return 10.3.11.

Children in care by HSC Trust

The Belfast HSC Trust had the highest numbers of looked after children at 31 March 2022 followed by the Northern HSC Trust. Taking into account the size of the Trusts' general child population²⁷; the Belfast HSC Trust also had the highest rate of looked after children compared to the other Trusts (see Table below).

Changes in the number of looked after children in the HSC Trusts between 2021 and 2022 ranged from a decrease of less than 1% in the Southern HSC Trust to an increase of 8% in the Belfast HSC Trust.

Table 7. Children in Care by HSC Trust (31 March 2022)

Source: Delegated Statutory Functions Return 10.3.1 Mid-Year Population Estimate (NISRA 2021).

HSC Trust	Numbers of children in care	Rate of children in care per 10,000 child population
Belfast	945	121.9
Northern	750	68.6
South Eastern	641	78.4
Southern	589	59.2
Western	699	95.6
Northern Ireland	3,624	82.2

Children in care with a Disability

Of the 3,624 children in care in Northern Ireland, 13% were recorded as having a disability. Nearly half of these children and young people had autism (including Aspergers) or ADHD (48%), while a further 36% had a learning disability.

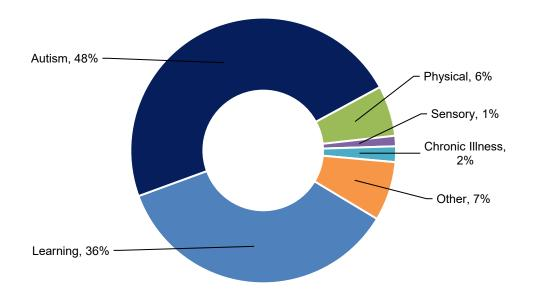
Disability was more prevalent in the male population with 16% of males having a disability recorded compared to 9% of females. Generally the same proportion of males and females were recorded for each disability, with the main exception being autism (including Aspergers) or ADHD. Some 8% of males were recorded in this category compared with 4% of females. These findings are consistent with those published in 'The Prevalence of Autism (including Asperger's syndrome) in School Age Children in Northern Ireland'²⁸, published on the Department's website.

²⁷ 2020 Mid-Year Population Estimate (NISRA 2021).

²⁸ Department of Health Autism Statistics link.

Figure 19. Children in Care with a disability (31 March 2022)

Source: Delegated Statutory Functions Return 10.3.12, 31 March 2022.



Legal Status of Children in Care

Before a Court makes a Care Order it must be satisfied that the child is suffering, or is likely to suffer, significant harm; and that the harm, or likelihood of harm, is attributable to: '(i) the care given to the child, or likely to be given to him if the order were not made, not being what it would be reasonable to expect a parent to give him; or (ii) the child's being beyond parental control.

Source: White, C. 'Northern Ireland Social Work Law' 2006.

Minor annual variations in the legal status of children in care have been recorded in the last number of years. As in previous years, the majority, 55%, of looked after children were subject to a Care Order (Article 50) at 31 March 2022, 26% were Accommodated (Article 21), 17% had an Interim Care Order and 2% had other legal statuses²⁹.

There was some variation between the HSC Trusts, with a higher proportion of the looked after population in the South Eastern and Southern Trusts with an Interim Care Order, and a lower proportion of children in the Belfast and Southern HSC Trusts were Accommodated under Article 21. Children accommodated under Article 21 have been placed in care with the consent of their parents.

 Table 8.
 Legal Status of Children in Care at 31 March 2022

Source: Delegated Statutory Functions Return 10.3.1, 31 March 2022.

HSC Trust	Care Order (Art 50(1)(a))	Accommodated (Art 21)	Interim Care Order (Art 57(1))	Other	Total
Belfast	65%	19%	14%	3%	100%
Northern	50%	31%	18%	<1%	100%
South Eastern	47%	29%	20%	5%	100%
Southern	57%	20%	20%	3%	100%
Western	51%	34%	13%	1%	100%
Northern Ireland	55%	26%	17%	2%	100%

²⁹ Definitions of the different legal statuses can be found in appendix B.

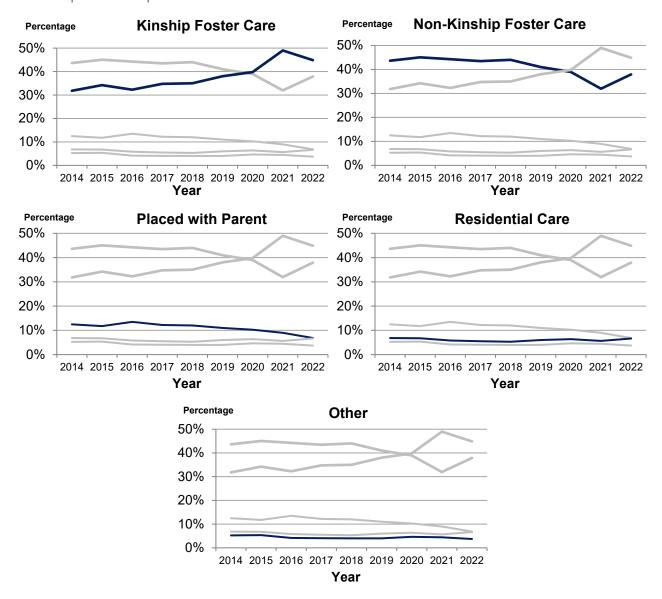
Placement of Children in Care

The favouring of foster care as a placement type can be linked to the philosophy running through the Children (Northern Ireland) Order 1995 that safe family settings are a major way of supporting and helping children³⁰. Furthermore, the last years there has been an emphasis on kinship care, which means the child is placed with a relative, friend or other person with a prior connection with the child. It is however essential to note that the needs and circumstances of each child are unique and that a kinship care placement is not suitable for every child.

Figure 20. Children in Care by placement at 31 March (2014 – 2022)

Source: Delegated Statutory Functions Return 10.3.3.

Note: Non-kinship foster care includes placements provided by Independent Providers, and 'Other' includes children placed for adoption.



³⁰ See "Introduction" for further details.

Fostering continues to be the preferred placement option for children in care, with 45% placed in kinship care placements and 38% in non-kinship or independent foster care placements at 31 March 2022. This is the third year that kinship care placements are higher than non-kinship foster placements. The Northern HSC Trust had the highest proportion of children in kinship foster care (53%).

At 31 March 2022, 7% of children had been placed with parents, 7% were in residential care and 4% in other placements³¹. There have only been minor variations to these proportions the last nine years.

Table 9. Placement of children in care by age group, 31 March 2022

Source: Delegated Statutory Functions Return 10.3.3, 31 March 2022.

Note: Non-kinship foster care includes placements provided by Independent providers and 'Other' includes children placed for adoption..

Children in Northern Ireland	0 – 4 years old	5 – 11 years old	12 – 15 years old	16 years old and over
Residential Care	<1%	2%	12%	17%
Non-kinship Foster Care	40%	39%	38%	32%
Kinship Foster Care	50%	51%	41%	29%
Placed with Parents	4%	7%	7%	11%
Other	6%	1%	1%	11%

The age of a child in care can have an influence on the suitability of placement. In all age groups the majority of children were placed in foster care, though we can see from Table 9 that this proportion decreased for the older age groups, and only 61% of those aged 16 and over were in a foster care placement. Furthermore, post-primary school aged children were more likely than their younger counterparts to find themselves in residential care, with 17% of those aged 16 and over in this placement. These figures are similar to those recorded in previous years.

³¹ 'Other' includes children placed with prospective adopters while waiting for Adoption Order.

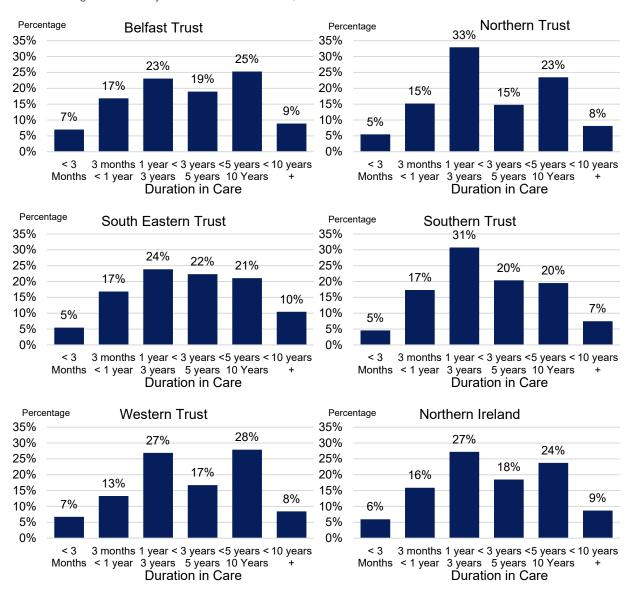
Duration in Care

Just over a fifth (22%) of looked after children at 31 March 2022 had come into care within the last year and almost a third (32%) had been in care for five years or longer. This has been the trend in the last number of years. Furthermore, there have been only minor differences in the duration in care between the HSC Trusts.

Age will naturally be closely linked with duration in care; for example a one year old child cannot have been in care for more than one year. Some 50% and 49% respectively of the 12 - 15 age group and the 16 and over age group had been in care for five years or longer.

Figure 21. Children in Care by duration in care and HSC Trust at 31 March 2022

Source: Delegated Statutory Functions Return 10.3.4, 31 March 2022.



Admissions to Care

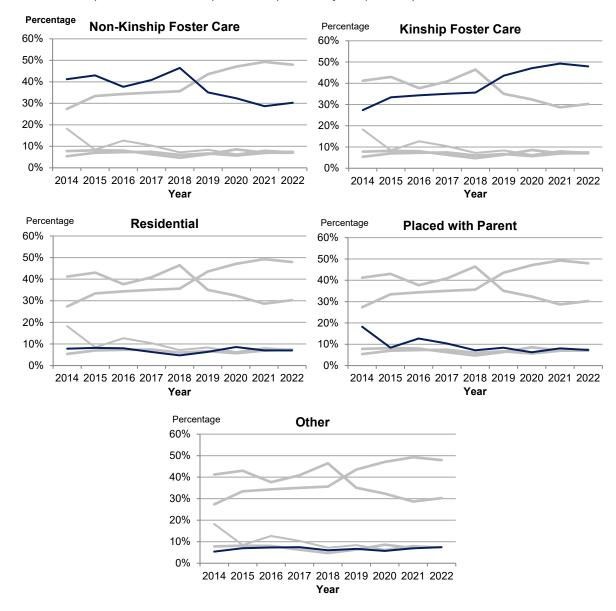
During 2021/22, 899 children were admitted to care in Northern Ireland; very similar to the year before (893). The Belfast HSC Trust accounted for the largest proportion of admissions (30%), followed by the Northern and Western HSC Trusts (18%), and then the South Eastern and Southern HSC Trusts (17%).

The legal status for almost three quarters (71%) of the children was Accommodated Article 21³² at the time of admissions to care. This pattern was evident throughout Northern Ireland. Some 53% of the children had been placed on the Child Protection Register at some point within the two years prior to entering care.

Figure 22. Admissions to care by placement during year ending 31 March (2014 – 2022)

Source: Delegated Statutory Functions Return 10.3.39.

Note: Non-kinship foster care includes placements provided by Independent providers.



³² See Appendix B for description of legal statuses.

In recent years, the vast majority of children admitted to care have initially been placed in foster care. This is the third year in a row that more children were initially placed in kinship foster care than in non-kinship foster care.

There were some differences between the HSC Trusts in terms of the placement when admitted to care. In all HSC Trusts the majority of admissions were placed in foster care (kinship or non-kinship). Children and young people placed in residential care ranged from 2% in Northern HSC Trust to 11% in the South Eastern HSC Trust. Furthermore, 21% in Southern HSC Trust were placed with parent, whereas in all other HSC Trusts this proportion ranged from 3% - 9%. However, due to the low numbers involved when looking at the individual Trust breakdowns, caution must be taken when interpreting the figures.

Age can have an influence upon the placement of those admitted to care. Across each of the age groups, foster care accounted for the largest proportion of admissions. However, 87% of admissions of the younger children (under the age of 12) entered foster care, compared with only 43% of those aged 16 and over. Some 24% of those young people aged 16 or over who were admitted to care were placed in residential care.

Table 10. Admissions to care by placement and age during year ending 31 March 2022

Source: Delegated Statutory Functions Return 10.3.39, 31 March 2022.

Note: Non-kinship foster care includes placements provided by Independent providers.

Placement	0 - 4 years old	5 – 11 years old	12 – 15 years old	16 years old and over	All children admitted to care
Residential Care	0%	2%	15%	24%	7%
Non-kinship Foster Care	42%	23%	26%	18%	30%
Kinship Foster Care	47%	62%	47%	24%	48%
Placed with Parents	7%	12%	5%	2%	7%
Other	4%	1%	7%	31%	7%

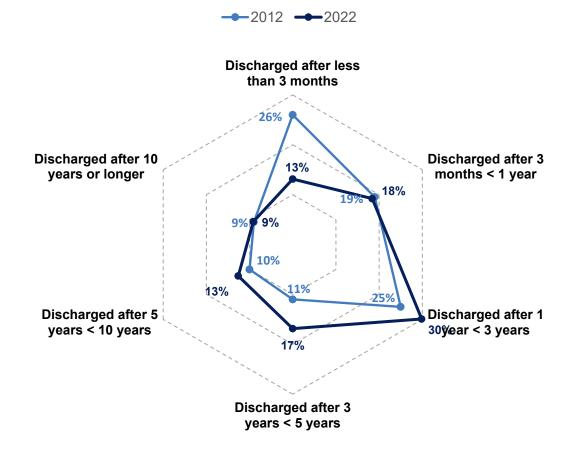
Discharges from Care

During the year ending 31 March 2022, there were 777 discharges from care in Northern Ireland, this was a 7% increase on the previous year. The largest proportion of all discharges occurred in the Belfast HSC Trust (26% of all discharges), with the least occurring in the Western and South Eastern HSC Trust (18%).

In general, there has been a trend of children staying longer in care before being discharged. In 2007/08, some 44% of children were discharged from care after less than three months of becoming looked after, compared with 13% in 2021/22. This decline has coincided with an increases in those discharged having spent longer time in care (see Figure 23 below for comparison of 2011/12 and 2021/22).

Figure 23. Discharges by duration in care during year ending 31 March 2012 and 2022

Source: Delegated Statutory Functions Return 10.3.41.

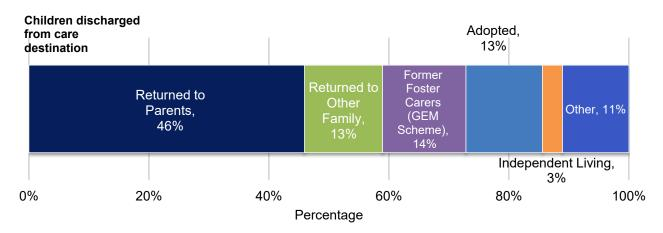


In 2021/22, 13% of discharges from care were due to adoption whereas almost half (46%) of children discharged returned to live with their parents, a further 13% went on to live with other family members and 3% to live independently. Some 14% were living with their former foster carers via the 'Going the Extra Mile (GEM) Scheme. The GEM Scheme allows those aged 18 – 21 to live with their former foster carers promoting continuity in the living arrangements in post care life. The scheme ensures that appropriate and agreed levels of financial and other supports are available to assist carers to continue to meet the care, accommodation and support needs of these young people.

Figure 24. Destination of children and young people discharged from care during year ending 31 March 2022

Source: Delegated Statutory Functions Return 10.3.42, 31 March 2022.

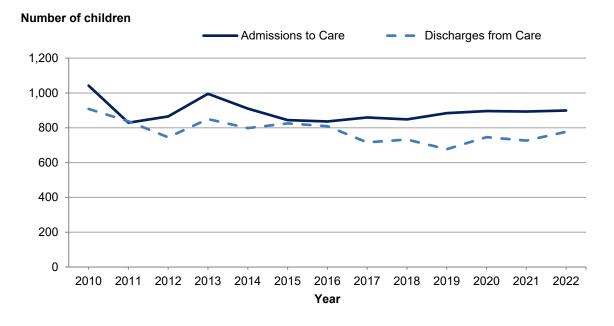
Note: Other Accommodation includes Bed & Breakfast, Hostels, Supported Board & Lodgings, Prison, Hospital etc.



Admissions to care has over the last years generally been greater than discharged from care, which would contribute to the rise in the number of looked after children during these years.

Figure 25. Admissions to and discharges from care during year ending 31 March (2010 – 2022)

Source: Delegated Statutory Functions Returns 10.3.40 & 10.3.41.



UK & Ireland Comparison of Children in Care Statistics³³

Definitions of what constitutes a child in care differs slightly across the different countries of the UK and Ireland. The main difference being that in Scotland children looked after at home under a compulsory supervision order are considered to be in the care of their local authority, this is not the case in the rest of the UK. The result of this is that simply comparing the rates of children in care leaves Scotland with much higher figures than the rest of the UK. The figure below therefore contains two trend lines for Scotland, one with all looked after children and one excluding those in care under a compulsory supervision order. Please note that as Scotland and England figures for year ending 2022 are not available, only figures up to 2021 will be compared.

Please see Figure 25 for details of the rate of children in care by 10.000 child population. The graphs show that the rate for all looked after children in Scotland is dramatically larger in comparison to the rest of the UK and Ireland. However, when excluding those looked after under a compulsory supervision order, Scotland had similar rates of looked after children as in Wales.

The rate of looked after children in Northern Ireland remained on a par with the rate in England and the Republic of Ireland until recently, when a small gap emerged between Northern Ireland and England and a larger gap to that of the Republic of Ireland rate.

Children's Social Care Statistics 2021/22

³³ As figures for England and Scotland for year ending 2021 are not available, only figures up to 2020 are compared.

Figure 26. UK & Ireland comparison of rate of Children in Care per 10,000 children (2004 – 2021)

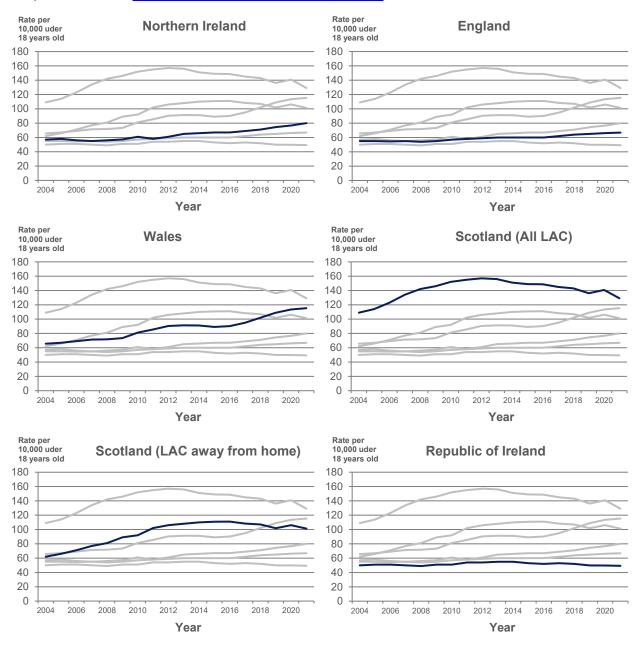
Sources:

England - 'Children Looked After in England including Adoption'.

Wales - StatsWales.

Scotland - 'Children's Social Work Statistics'. Note: Scotland publishes figures for 31 July.

Republic of Ireland -. Tusla Service Performance and activity Report.



Short Breaks

Short breaks refer to either a series of short-term pre-planned or ad-hoc placements where a child or young person moves temporarily from their parents/carers in order to allow the child and/or carer a period of respite. During a short break, the child becomes a looked after child by virtue of the short break arrangement. A child taken into care for a short break is however not included in official looked after children figures that have been presented in the previous sections.

During the year ending 31 March 2022 there were 4,366 episodes³⁴,³⁵ of short breaks in Northern Ireland³⁶. This was substantially higher than in the previous year when 2,813 episodes were recorded but remains much lower than in 2019/20, when 6,304 short break episodes took place. It is assumed that this reduction was influenced by Covid-19 restrictions and regulations.

The largest proportion of short break episodes that took place during 2021/22 were in the Northern HSC Trust (40%), 24% in the Southern HSC Trust, 18% in the Belfast HSC Trust, 10% in the South Eastern HSC Trust, and 9% in the Western HSC Trust.

³⁴ An episode is a period of involvement with Social Services.

³⁵ Note that a small number of episodes have not been included from two facilities in the South Eastern HSC Trust.

³⁶ Source: Delegated Statutory Functions Return 10.3.5.

Section Four: Children's Residential Homes

Statutory and Independent Residential Homes

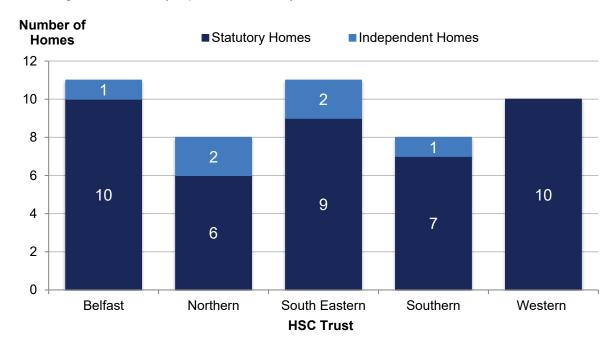
At 30 June 2022, there were 48 Children's Residential Homes in Northern Ireland, 42 homes were statutory and six were independent. Statutory homes provided 255 places at an average of six places per home; independent homes provided 22 places at an average of four per home.

The Belfast and South Eastern HSC Trust had the highest number of Children's Residential Homes (11); the Western HSC Trust had ten residential homes, and both the Northern and Southern HSC Trusts had eight homes.

The Western HSC Trust did not have any independent children's homes. The South Eastern HSC Trust had the highest average number of places per statutory home at eight, while the Southern and Western HSC Trust's had the lowest average at five.

Figure 27. Number of Children's Homes by HSC Trust at 30 June 2022

Source: Regulation and Quality Improvement Authority.



Section Five: Children's Day Care

Key Findings

- At 31 March 2022 there were 3,606 individuals/facilities registered as day care provision for children aged 12 and under in Northern Ireland. This was a 5% decrease on the previous year;
- Similar to the previous year, childminders made up the largest number of day care providers followed by playgroups;
- At 31 March 2022 there were 59,213 registered places for day care in Northern Ireland representing a decrease of 1% on the previous year.

Children's Day Care Provision in Northern Ireland

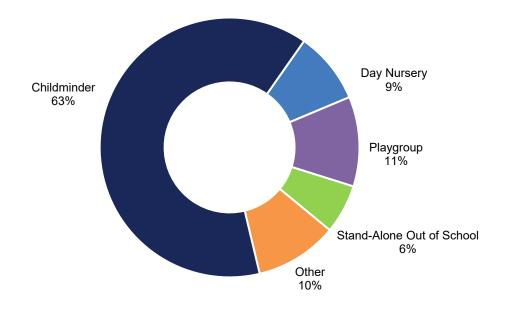
At 31 March 2022, 3,606 individuals or facilities were registered for the provision of day care for children under the age of 12 with HSC Trusts in Northern Ireland, providing 59,213 places³⁷. In terms of those providing day care this was a decrease of 5% on the previous year, with a 1% decrease in the number of registered places.

Figure 28. Children's day care provision by provider at 31 March 2022

Source: Delegated Statutory Functions Return 10.7.1, 31 March 2022.

Note: Some 229 Day Nurseries are also registered as Out of School Clubs. A single registration only is required for a Day Nursery which also provides out of school services.

Note: 'Other' include crèches, approved home childcares, summer schemes and two year old programmes.



³⁷ Note that 'Approved home childcares' do not have a number of places/children.

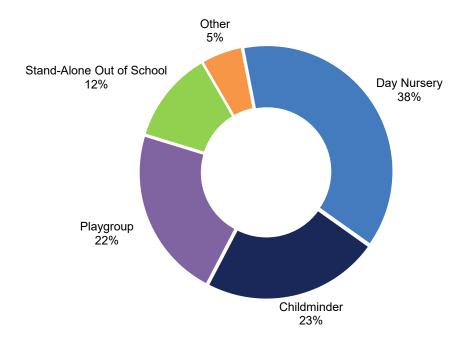
Figure 29. Children's day care provision by number of places at 31 March 2022

Source: Delegated Statutory Functions Return 10.7.1, 31 March 2022.

Note: Day Nursery proportion includes Out of School places provided by Day Nurseries that are also registered as Out of School Clubs.

Note: 'Other' include crèches, summer schemes and two year old programmes.

Note: 'Approved home childcares' do not include a number of places/children and is therefore excluded from this Figure.



Day care provision for children can be divided into five main categories; child-minders, playgroups, day nurseries, out of school clubs and other organisations.

A child-minder is someone who looks after children under the age of five or school age children outside school hours and in the holidays. They use domestic premises, usually their own home. This is a service often offered year round, with fees and conditions negotiated between the child-minder and parents. At 31 March 2022, there were 2,288 child-minders providing 13,513 day care places. This equated to almost two-thirds of those providing day care services (63%) and almost a quarter of the places provided (23%) with an average of six child places per child-minder.

Playgroups provide sessions (lasting no more than four hours) of care for children aged between three and five years old, offering learning experiences through structured play in groups. Most of these groups are run on a self-help basis by groups of parents with some paid staff; they can also be run by Trusts or voluntary organisations such as the NSPCC. Playgroups accounted for just over a tenth (11%) of all day care providers and just over a fifth of the total number of places available (22%). In total there were 403 playgroups providing 13,069 places, an average of 32 places per playgroup.

Day nurseries provide care for children less than five years old for the length of the working day. Children can attend on either a full-time or part-time basis depending on needs. Nurseries may be run by voluntary organisations, private companies, community groups, or by employers for their workforce. There were 323 day nurseries in Northern Ireland at 31 March 2022 registered with HSC Trusts, offering 16,227 places. This meant an average of 50 places per nursery.

Out of School Clubs offer care for school age children from the end of the school day until a parent can collect the child. They can be run by a Trust, voluntary organisations or community groups. Some 6% of day care provision was made up of 221 stand-alone Out of School Clubs, providing 7,044 places. A further 6,213 out of school places were provided by Day Nurseries³⁸.

Other day care providers³⁹ made up the least number of places, 371 providers and 3,147 places.

HSC Trust Sponsored Places in Day Care

At 31 March 2022, HSC Trusts in Northern Ireland were sponsoring 675 places in day care for children. This was an increase of 20% on the previous year. The Belfast HSC Trust accounted for half of all sponsored places in day care (52%). Places in day nurseries accounted for the largest proportion of sponsored places (69%) followed by out of hours school clubs (15%) and childminders (13%).

³⁸ A single registration only is required for a Day Nursery which also provides out of school services.

³⁹ Other day care providers include 'Approved Home Childcarers', Home childcarers enable parents to

³⁹ Other day care providers include 'Approved Home Childcarers'. Home childcarers enable parents to have their children cared for in their own home. They are professional childcarers, offering children safe, good quality care and providing them with play and learning opportunities that contribute to their development.

Section Six: Foster Carers – experimental statistics

Key Findings

- At 31 March 2022, there were 2,604 HSC Trust recruited foster carers and a further 264 Independent sector foster carers or carers only providing care to children with disabilities;
- During 2021/22, 579 households received fostering information packs from HSC Trusts, 723 initial home visits were carried out, and 411 fostering assessments were completed;
- During 2021/22, some 253 foster carers recruited by the HSC Trusts de-registered as carers.

Foster carers

A foster carer is someone who takes on the role of a primary carer for an unspecified period of time. It could be a day or a year, until the child reaches the age of 18 when care orders lapse or when the care plan dictates.

Foster carers may provide a home for one child, several children or sibling groups, and can be for short-term or long-term placements only, or a combination of both. Some families also apply to register as foster carers as part of the process of adopting a child⁴⁰.

Foster carers, or a foster household, can be kinship carers⁴¹ (carers related or known to the child) or non-kinship foster carers (people unknown to the child). HSC Trusts also employ specialist foster carers⁴² as dedicated carers to meet the needs of children in care.

The above foster carer categories are recruited and approved by the HSC Trusts; however, due to the nature of kinship placements there are a number kinship placements <u>undergoing</u> assessment for approval at any one time.

HSC Trusts also avail of foster care provision for children in care provided by the Independent sector. A last category is foster carers who provide care and short breaks only to children with a disability (and not looked after children).

At 31 March 2022, a total of 2,604 Trust recruited foster carers were registered by the HSC Trusts, some 52% were kinship carers (approved or in the process of being approved), whilst

⁴⁰ Please see the publication <u>Children Adopted from Care in Northern Ireland</u> for more information on different pathways for adoption.

⁴¹ A kinship placement is only relevant for one specific child or sibling group, and when the child/children are no longer in care, this placement is void and not open for another child.

⁴² These are grouped with non-kinship foster carers in chapter 3.

40% were non-kinship carers and 8% were specialist foster carers. A further 264 foster carers were from the Independent sector or carers only providing care to children with disabilities.

Table 11. Number of (a) Trust recruited carers / households and (b) Other Foster carers/households at year ending 31 March

Source: Delegated Statutory Functions Return 10.5.1 (a)(b) 31 March 2022.

a) Trust recruited carers / households	2018	2019	2020	2021	2022
Kinship Foster Carers	829	970	1,020	1,128	1,086
Carers who are in the process of being assessed as kinship carers	94	141	181	212	258
Non-kinship Foster Carer	1,044	1,083	996	1,094	1,040
Specialist Foster Carers (Fee Paid Carers)	216	239	203	206	220
Total Trust recruited carers/households	2,183	2,433	2,400	2,640	2,604

b) Other Foster carers/households	2018	2019	2020	2021	2022
Independent sector Foster Carers	153	170	197	211	218
Carers providing care only to children with a disability	38	40	46	45	46
Total Other Foster carers/households	191	210	243	256	264

Number of foster care placements

A foster household is approved for a specific number of places. The 2,604 HSC Trust recruited foster care households at 31 March 2022 were approved for a total of 3,519 places⁴³. Some 257 of these were vacant at the end of the year for various reasons, including the household being in the process of de-registration, prospective adopters dually approved as foster carers waiting to be matched with a child for adoption, or the carer may have taken a break due to health or personal circumstances.

Going the Extra Mile

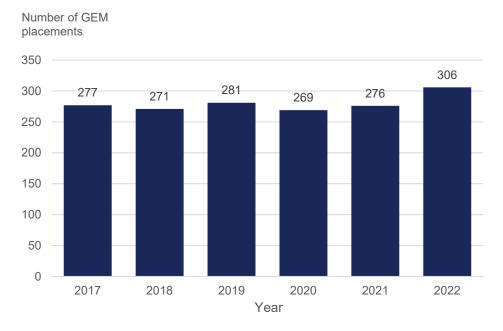
Under the Going the Extra Mile (GEM) Scheme, foster carers and young people who are preparing to transition from care into adulthood can choose to maintain the placement arrangement when the young person is aged 18 and in after care. In these circumstances foster carers can continue to care for the young adult until age 21, or beyond if continuing in a course of education. Equally the carers can either continue to care for other looked after children alongside this GEM placement, or provide a GEM placement only.

At 31 March 2022, foster carers were providing a total of 306 GEM placements.

⁴³ This includes 223 prospective adopters dually approved as foster carers.

Figure 30. Number young people in Going the Extra Mile placements arrangements at 31 March

Source: Monthly SPPG GEM return



Foster Care Recruitment

During 2021/22, some 579 households received an information pack about fostering from the HSC Trusts, a further 723 had an initial home visit, and 411 fostering assessments were completed during the year. These figures relate to both potential kinship and non-kinship foster carers.

The approval of new foster carers is linked with the matching and placement of a child/children. Therefore, it is currently not possible to report on the number of new approved foster carers during the year, only the number of assessments completed.

Table 12. Foster carer/household recruitment process activity year ending 31 March

Source: Delegated Statutory Functions Return 10.5.1 (d) 31 March 2022.

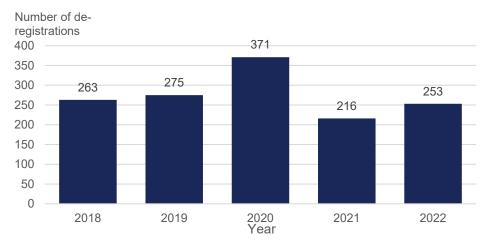
Recruitment Process Activity	2017/18	2018/19	2019/20	2020/21	2021/22
Numbers receiving information packs	676	711	769	670	579
Number of Initial Home Visits	674	733	692	731	723
Number of Completed Assessments	411	475	335	401	411

De-Registrations

During 2021/22, some 253 foster carers recruited by the HSC Trusts de-registered as carers. This was 17% higher than the year before but substantially lower than in 2019/20, when 371 carers de-registered.

Figure 31. Number of foster carer/household de-registrations (year ending 31 March)

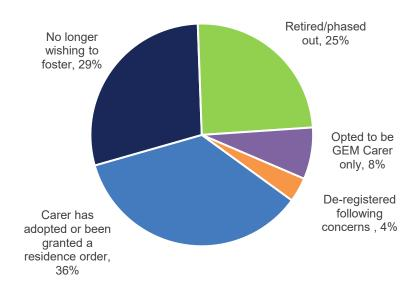
Source: Delegated Statutory Functions Return 10.5.1 (c), 31 March 2022.



Just over a third (36%) of all foster carer de-registrations that took place in 2021/22 were due to the carer adopting or being granted a Residence Order for a child. Slightly less (29%) followed a wish of no longer wanting to foster, whilst a further quarter (25%) were due to the retirement of the carer or the placement being phased out. A small number of de-registrations took place due to concerns or allegations (9), accounting for 4% of all de-registrations.

Figure 32. Reason for foster carer/household de-registration at year ending 31 March 2022

Source: Delegated Statutory Functions Return 10.5.1 (c), 31 March 2022.



Section Six: Young People Subject to Leaving Care Act – experimental statistics

Key Findings

- At 31 March 2022 there were 1,625 young people subject to the Care Leaving Act;
- Some 59% had both a named social worker and a personal adviser⁴⁴;
- Of those who had left, 26% were living independently whilst a quarter (25%) were living in a GEM arrangement.

Leaving Care Act

A child or young person can leave care at any age; however, a specific cohort of young people will be subject to the Care Leaving Act. Generally, this relates to young people who were in care when aged 16 or 17 and who had been in care more than thirteen weeks since age 14. These are grouped into the categories 'eligible' (aged 16/17 and still in care), 'relevant' (aged 16/17 but no longer in care), and 'former relevant' (aged 18 or over and previously eligible or relevant). In addition, part of the Care Leaving Act applies to young people aged 16-21 who had not been in care for thirteen weeks since age 14 and these are categorised as 'qualifying'.

The publication <u>Care Leavers in Northern Ireland</u> describes the situation of young people aged 16-18 at the time of leaving care, as well as for those aged nineteen; however, these cohorts are slightly different to those covered below. The information below shows the total amount of young people covered by the Care Leaving Act, and as such reflects the workforce and resource requirements for social services.

⁴⁴ Excludes a small number who were waiting for social worker/personal adviser allocation.

Table 13. Young people subject to the Care Leaving Act at year ending 31 March 2022

Source: Delegated Statutory Functions Return 10.4.1, 31 March 2022.

Category	Definition	Number
Eligible	A young person aged 16 or 17 who has been looked after by a HSC Trust for a period of 13 weeks since the age of 14, and is still looked after.	505
Relevant	A young person aged 16 or 17 who has left care and before leaving care was an eligible child.	23
Former Relevant	A young person aged 18-21 (or beyond if, being helped with education or training) who, before turning 18 was either an eligible or relevant child, or both.	1,057
Qualifying	A young person aged under 21 who, after reaching the age of 16, but whilst still under 18, was looked after by an HSC Trust, accommodated in a voluntary children's home or privately fostered.	40
Total		1,625

Named social worker and personal adviser

The Care Leaving Act sets out the right for a named social worker and/or named personal adviser for each young person leaving care. Some 59% had both a named social worker and personal adviser whilst a quarter (26%) had only a named personal adviser⁴⁵. The latter group were almost exclusively former relevant young people.

Table 14. Named social worker and/or named personal adviser at year ending 31 March 2022

Source: Delegated Statutory Functions Return 10.4.5 – 10.4.7, 31 March 2022.

Note1: Numbers will not match the table above as some young people were awaiting social worker or personal adviser allocation.

Note2: Qualifying young people do not have the legislative right for a named personal adviser.

Note3: Due to small numbers, relevant young people have been grouped together with 'Former Relevant'.

[S] Number has been suppressed to avoid risk of personal disclosure.

Category	Named Social Worker Only	Named Personal Adviser Only	Named Social Worker and Personal Adviser
Eligible	123	[S]	352
Former Relevant inc Relevant	100	396	582
Qualifying	24	[S]	12
Total	247	421	946

Accommodation of those young people who had left care

Current accommodation of eligible young people describes their care placement and has been included in the figures set out in Section 3 of this publication. The current accommodation at 31 March 2022 of those who had left care (relevant, former relevant, and qualifying) are shown

⁴⁵ Excludes a small number who were waiting for social worker/personal adviser allocation.

in Table 15. Some 26% of those young people who have left care and were covered by the Care Leaving Act were living independently and a similar proportion (25%) were living in a GEM arrangement (i.e. living with their former foster carers).

Table 15. Relevant, former relevant and qualifying young people's accommodation at year ending 31 March 2022

Source: Delegated Statutory Functions Return 10.4.9 (b), (c), (d), 31 March 2022.

Living Arrangements	N	%
Former Foster Carers (GEM)	281	25%
Tenancy (NIHE/Housing Association /Private)	296	26%
At Home with Parents/Siblings	187	17%
Jointly Commissioned Supported Accommodation Projects	88	8%
Relatives and/or friends	87	8%
Hostel, B+B, Foyer	29	3%
Supported Board and Lodgings	26	2%
Halls of Residence/Student Accommodation	63	6%
Prison	26	2%
Other	37	3%
Total	1,120	100%

Appendix A - Technical Notes

A National Statistics Publication

The United Kingdom Statistics Authority (UKSA) has designated these statistics as National Statistics, in accordance with the Statistics and Registration Service Act 2007 and signifying compliance with the Code of Practice for Official Statistics.

Designation can be broadly interpreted to mean that the statistics:

- · meet identified user needs;
- are well explained and easily accessible;
- are produced according to sound methods; and
- are managed impartially and objectively in the public interest.

Once statistics have been designated as National Statistics it is a statutory requirement that the code of practice shall continue to be observed.

All assessment reports can be found on the UKSA <u>website</u>. These statistics were first designated as National Statistics in October 2009 following a full <u>assessment</u> against the <u>Code of Practice</u>.

If you have any comments on this publication please contact: Community Information Branch.

Children's Social Care Statistics for Northern Ireland

'Children's Social Care Statistics for Northern Ireland', first published in 2012, provides a comprehensive series of data on the Children (Northern Ireland) Order 1995, replacing 'Children Order Statistical Tables for Northern Ireland' together with its companion publication the 'Children Order Statistical Trends for Northern Ireland,' which were first published in 2002 and 2005 respectively. Prior to this, information was published in 'Key Indicators of Personal Social Services for Northern Ireland'. These publications can be found on the Department of Health's website.

Data Collection

The information presented in this bulletin derives from Children Order statistical returns and Health and Social Care Board Delegated Statutory Functions (DSF) returns provided by each of the five Health and Social Care (HSC) Trusts in Northern Ireland to the Health and Social Care Board (HSCB). The HSCB then supply validated data to Community Information Branch (CIB) in the Department of Health (DoH).

The statistical returns are aggregated counts relating to child protection, children in need, looked after children and day care provision for children. Figures relate to 31 March 2022 and for the year ending 31 March 2022, and breakdowns are available by age, gender and other key variables, such as length of time in care and duration on the Child Protection Register.

Experimental Statistics

Official Statistics that has not prior been published can for a period of time be marked as experimental statistics. Within this publication, the sections Foster Carers and Young People subject to Leaving Care Act have been labelled experimental due to the fact that it's their first

release. The information has however been collected over a substantial time period and the quality is deemed to be good.

Statement of Administrative Sources

Children Order and DSF returns are derived from Trust administrative systems used to support HSC Trusts in delivering social care services to children. A detailed 'Statement of Administrative Sources' is available on the Department's website.

Data Quality

To ensure the statistical returns are accurate, HSC Trusts have six weeks to update the main electronic administrative system (SOSCARE or PARIS) with relevant information before submitting to HSCB. When returns are received by Community Information Branch, checks are carried out to verify that information is consistent both within and across returns. Trend analyses are used to monitor annual variations and emerging trends. Queries arising from validation checks are presented to HSCB for clarification and if required returns may be amended and/or re-submitted.

Counts of children in need for some Trusts exclude children whose details are not recorded on the electronic administrative system.

Note: due to COVID-19 pressures on HSC Trusts, the 2019/20 returns were not requested until three months into the next financial year.

A detailed quality report for children's community statistics is available on the Department's website.

Rounding Conventions

Percentages have been rounded to whole numbers and as a consequence some percentages may not sum to 100. A 0% may reflect rounding down of values under 0.5%

Disclosure Conventions

To prevent disclosure of the identity of individual children it has been necessary to suppress figures whenever it would be possible to calculate the value of a cell with a low count by means of simple arithmetic. The CIB policy statement on disclosure and confidentiality is available on the Department's <u>website</u>.

Revisions Policy

These data are revised by exception. If this occurs the circumstances of the revision are reported on our website and the dates figures are revised are noted both on the website and within the publication. The full revisions policy for these and other community statistics is published on the Department's <u>website</u>.

Main Uses of Data

Data from the 'Children's Social Care Statistics' publication meets the information need of a wide range of internal and external users. Within DoH figures from the publication are used by policy officials to monitor the volume of activity, Inter Agency working and reasons for referrals and to compare characteristics of children in need, looked after children and children on the

child protection register, monitor any increase in the children in need population and monitor the impact of policy and to report on achievement against targets.

Related Publications

Statistics on similar themes to those detailed within this bulletin, published by other countries in the United Kingdom and Ireland are outlined below.

England

Children looked after in England including adoption

Characteristics of children in need

Childcare and early years providers survey

Wales

https://statswales.gov.wales/Catalogue/Health-and-Social-Care/Social-Services/Childrens-Services

Scotland

Children's Social Work Statistics

Republic of Ireland

TUSLA Child and Family Agency – Performance and Activity Reports

Next Release

The next release of these statistics, for the year ending 31 March 2023, is scheduled for October 2023. The publication schedule for Health and Social Care statistics in Northern Ireland will be available from the DoH <u>website</u>.

Appendix B – Data Definitions

Children (Northern Ireland) Order 1995

The Children (Northern Ireland) Order was made on 15 March 1995. The Order deals with the care, upbringing and protection of children, including disabled children. It reforms, consolidates and harmonises most of the public and private law relating to children in a single coherent statutory framework along the lines of the Children Act 1989 in England and Wales.

Child

Under the Children (Northern Ireland) Order 1995, a child is defined as a person under the age of 18.

Children in Need Referral

A referral of a child to Social Services, regardless of the source of referral. A child may be referred several times over the course of a year.

Religion

Roman Catholic: Refers to anyone of the Roman Catholic faith.

<u>Presbyterian:</u> Refers to all stating their denomination to be Presbyterian. Include here also Church of Scotland but exclude all other groupings with 'Presbyterian' in their title, e.g. Free Presbyterian, Non-subscribing Presbyterian, etc. These groups are recorded under 'Other denominations'.

Church of Ireland: Refers to all stating their denomination to be Church of Ireland.

Methodist: Refers to all stating their denomination to be Methodist.

Other Denominations: Refers to all other Christian and non-Christian denominations and faiths.

None: 'None' refers to those with no religious persuasion.

<u>Refused/Unknown:</u> Refers to those who refuse to give details of their religious affiliation or whose religious affiliation cannot be established.

Ethnic Group

<u>White:</u> 'White' refers to all white or olive skinned people from Europe, North Africa, Middle East, the Americas and Australasia.

<u>Chinese:</u> 'Chinese' refers to all those belonging to the Chinese ethnic group, originating from mainland China, Hong Kong, Singapore, Taiwan and Malaysia.

<u>Irish Traveller</u>: 'Traveller' refers to persons sometimes known as gypsies or itinerants but excluding New Age Travellers. The term applies to those who travel from place to place, are temporarily based on a traveller site or who are settled in permanent accommodation on a traveller site.

Indian: 'Indian' refers to those from the India.

Pakistani: 'Pakistani' refers to those from Pakistan.

<u>Bangladeshi</u>: 'Bangladeshi' refers to those from Bangladesh.

Black Caribbean: 'Black Caribbean' refers to those of Afro-Caribbean origin.

Black African: 'Black African' refers to Black Africans.

Black Other: 'Black Other' refers to those of other origin including African Americans.

Mixed Ethnic Group: 'Mixed Ethnic Group' refers to those with mixed ethnicity.

Other Ethnic Group: 'Other' refers to those other ethnic groups. Included here are those from Malaysia (other than Chinese), Vietnam, Japan, etc.

Roma Traveller: 'Roma Traveller' refers to persons sometime know as gypsies or itinerants. The term 'Roma' is generally acceptable in collectively describing Travellers of European origin. Many have now settled into housing, however a Romani language is usually spoken in the home.

<u>Not stated</u>: Refers to those who refuse to give details of their ethnic group or whose ethnic group cannot be established.

Child Protection Register

A register must be maintained by each Trust listing every child in the Trust area who has been abused or who is considered to be at risk of abuse, and who is currently the subject of a child protection plan.

Child Protection Registration

Registration is the placement of a child on to the Child Protection Register. Where a child has moved on or off the Register several times during the year each registration is recorded.

Child Protection Deregistration

Deregistration is the removal of a child from the Child Protection Register. Where a child has moved on or off the Register several times during the year each deregistration is recorded.

Child Protection Re-registration

Re-registration is the placement on to the Child Protection Register of a child who has already been on the register, irrespective of the date of their first registration on the Register.

Child Protection Referral

Child protection referrals are those referrals for which the initial assessment indicates that there may be child protection issues. The threshold for action should be the allegation or suspicion of child abuse. However the balance needs to be struck between taking action designed to protect the child from abuse while at the same time avoiding unnecessary intervention. Except in emergency situations or urgent cases when immediate protective action is required, referrals will require preliminary discussion with other professionals from the child protection agencies and with the referrer. In some cases it will be necessary to seek specialist opinion.

In some cases action other than a formal investigation will be decided upon following the consultation process. This might include the provision of support for the family. Such a decision

should be discussed and agreed with a social worker in consultation with the team leader or supervisor; and recorded and communicated to senior management.

The definition is not taken to mean all referrals, as some may require action such as advice or family support rather than child protection procedures.

Child Protection Investigation

The purpose of an investigation is to establish whether a Trust should make an application for a court order or exercise any of its other powers, for example the provision of services under Part IV of the Children Order.

<u>Protocol Not Appropriate:</u> this option used when a Principal Social Worker or above makes the decision that the threshold for a case conference has been met. Article 66 of the Children (Northern Ireland) Order 1995, places a duty on the Health and Social Care Trusts to investigate whether a child is suffering or likely to suffer 'significant harm'. Child abuse, whether sexual, physical, emotional or neglect, may result in significant harm and Social Services have a duty to investigate. There may be cases of poor parenting and situations that may have an innocent explanations which need not be criminalised by involving Police from the outset.

Category of Abuse for Child Protection Registration

The category of abuse under which a child is registered will have been decided upon at the child protection conference, when agreement was reached that registration was necessary. If a child suffers multiple abuses, this should be recorded against the main category of abuse. The abuse may be potential, suspected or confirmed, although the terms 'actual' or 'likely' occur. Potential and suspected equate with 'likely' and confirmed with 'actual'. The categories are:

- 1. Neglect, Physical Abuse and Sexual Abuse
- 2. Main category neglect
- 3. Main category physical abuse
- 4. Main category sexual abuse
- 5. Neglect and Physical Abuse
- 6. Main category neglect
- 7. Main category physical abuse
- 8. Neglect and Sexual Abuse
- 9. Main category neglect
- 10. Main category sexual abuse
- 11. Physical and Sexual Abuse
- 12. Main category physical abuse
- 13. Main category sexual abuse
- 14. Neglect (only)
- 15. Physical Abuse (only)
- 16. Sexual Abuse (only)
- 17. Emotional Abuse (only)

<u>Neglect</u>: The actual or likely persistent or severe neglect of a child, or the failure to protect a child from exposure to any kind of danger, including cold or starvation, or persistent failure to

carry out important aspects of care, resulting in significant impairment of the child's health or development, including non-organic failure to thrive.

<u>Physical Abuse</u>: Actual or likely deliberate physical injury to a child, or wilful or neglectful failure to prevent physical injury or suffering to a child including deliberate poisoning, suffocation or Munchausen syndrome by proxy.

<u>Sexual Abuse</u>: Actual or likely sexual exploitation of a child or adolescent. The child may be dependent and/or developmentally immature.

<u>Emotional Abuse</u>: Actual or likely persistent or severe emotional ill-treatment or rejection resulting in severe adverse effects on the emotional, physical and/or behavioural development of a child. All abuse involves some emotional ill-treatment. This category should be used where it is the main or only form of abuse.

Legal Status

The legal framework for compulsory intervention in the care and upbringing of children. If more than one legal status is indicated or in force for the child at 31 March, the latest one only is recorded.

Emergency Protection Order (Article 63 & 64): An Emergency Protection Order (EPO) is intended for use in urgent cases to protect a child in the short-term. Almost anyone with a concern can apply for an EPO, although in most circumstances a Trust will seek one. Where the applicant is a Trust or the NSPCC they must show that in the course of fulfilling their duty to investigate they are being unreasonably frustrated in gaining access to the child. Anyone else applying for an EPO they must show that the child is likely to suffer significant harm unless removed to, or allowed to remain, in a safe place.

An EPO last for eight days but can be extended on one occasion for a further seven days. An application to discharge the order cannot be made within the first 72 hours giving a Trust sometime to decide what actions to take in respect of the child. The person to whom the order is addressed also gains parental responsibility for the child for the duration of the order.

Accommodated (Article 21): Children with this legal status have been accommodated by a HSC Trust if there is no one who has parental responsibility for them, they have been lost or abandoned or of the person who has been caring for them has been prevented, for whatever reason, from providing them with suitable accommodation or care. Children are often accommodated with the permission of their parents.

<u>Care Order (Article 50 or 59):</u> A Care Order accords the HSC Trust parental responsibility and allows for the child to be removed from the parental home. This does not extinguish the parental responsibility of the child's parents but means that they cannot exercise this responsibility while the Care Order is in place. In order for a Court to make a Care Order it must be satisfied that the child is suffering or is likely to suffer significant harm and that the harm or likelihood of harm is attributable to the care given to the child, or likely to be given to the child, not being what it would be reasonable to expect a parent to give or the child being beyond parental control.

<u>Interim Care Orders (Article 57):</u> An Interim Care Order is put in place following an adjournment of proceedings for a Care Order or in any family proceedings in which a Court orders a Trust to

investigate the circumstances of a child. An Interim Care Order can be in place for up to eight weeks initially and for a further four weeks upon renewal and subsequent occasions that Court deems an Interim Order necessary.

<u>Supervision Order:</u> This order requires the Trust to advise, assist and befriend the supervised child and can only be granted if the same threshold conditions that apply for Care Orders are met. This Order does not give the Trust parental responsibility. It does allow a social worker to issue directions about the child's upbringing including place of residence and involvement in certain programmes. Schedule 3 of the Children Order sets out the full range of matters that may be addressed in a Supervision Order.

<u>Interim Supervision Orders (Article 57):</u> An Interim Supervision can be put in place following an adjournment of proceedings for a Supervision Order or in any family proceedings in which a question arises with respect to the welfare of any child, it appears to the court that it may be appropriate for a supervision order to be made with respect to him, the court may direct the appropriate authority to undertake an investigation of the child's circumstances.

Looked After Child / Child in Care

A child is looked after by an Authority if he or she is in their care or if he or she is provided with accommodation for a continuous period of more than 24 hours by the authority in the exercise of its Social Services function.

Placements

<u>Residential Care:</u> Residential care refers to care which takes place in statutory, voluntary or private children's homes.

Non-kinship Foster Care: Foster care includes children fostered with persons who are not related to the child, including placements provided by Independent Providers.

<u>Kinship Foster Care:</u> Kinship Foster care includes children fostered with a relative, friend or other person with a prior connection to the child. A 'connected person' means a relative friend or other person connected with the child. This may be someone who knows the child in a more professional capacity such as a childminder, a teacher or a youth worker although these are not exclusive categories.

<u>Placed with parent:</u> This refers to children for whom a Care Order exists and who are placed with their parents, a person who is not a parent but who has parental responsibility for the child or where a child is in care and there was a Residence Order in force with respect to him/her immediately before the Care Order was made, a person in whose favour the Residence Order was made.

<u>Independent living:</u> Independent living refers to any young person being looked after by an authority, who moves from his/her placement to live independently within the community before he/she is 18 years of age. Do not count changes of placement or change of legal status within care as a re-admission, or children being looked after for respite care.

Short Breaks

This term refers to either a series of short-term pre-planned or ad hoc placements, where a child moves temporarily from their carer/parents in order to allow the child and/or the carer a period of respite.

Day Nursery Services

Day nurseries look after children under five years old for the length of the adult working day. They can be run by voluntary organisations, private companies, community groups or employers in the public or private sectors for their workforce. Children will attend part-time or full-time depending on their needs.

Childminders

Childminders look after children aged under five years and school aged children outside of school hours and in the holidays in domestic premises, usually the home of the childminder. This is a service offered all year round for the full adult working day. Parents and childminders negotiate the terms and conditions.

Playgroups

Playgroups provide session care for children between three and five years of age, in some exceptional cases they may accept younger children. They aim to provide learning experiences through structured play. Most playgroups are run on self-help basis by groups of parents with some paid staff. Some of these groups will be run by HSC Trusts or voluntary organisations such as the NSPCC. Some of these groups may be referred to as opportunity groups which cater for children with special needs. Playgroup sessions last no longer than four hours.

Out of School Clubs

These clubs care for school age children from the end of the school day until the parent can collect their child. Some clubs may also care for children before school. These clubs are not open access. Children will be escorted to the club by a responsible person and may not leave until they have been collected by a parent or person with parental responsibility. These clubs may be run by Trusts, voluntary organisations, community groups or privately.

Home Childcarers

Other day care providers include 'Approved Home Childcarers'. Home childcarers enable parents to have their children cared for in their own home. They are professional childcarers, offering children safe, good quality care and providing them with play and learning opportunities that contribute to their development.

Additional Information

Further information on Children's Social Care Statistics for Northern Ireland is available from:

Community Information Branch

Department of Health Annexe 2, Castle Buildings Stormont, BT4 3SQ, Northern Ireland (028) 9052 2580

Email: cib@health-ni.gov.uk

This and other statistical bulletins published by Community Information Branch are available to download from the DoH internet at:

Department of Health Statistics and Research Web Link