





# Northern Ireland Waiting Time Statistics:

Outpatient Waiting Times Quarter Ending June 2020





### **Reader Information**

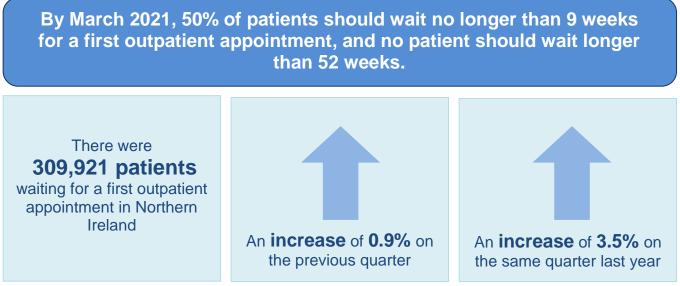
| Purpose:                                | This statistical release presents information on waiting times for a first consultant-led outpatient appointment in Northern Ireland and reports on the performance of the Health and Social Care (HSC) Trusts against the 2020/21 Draft Ministerial waiting time target, which states that:   |
|---|--|
|   | "By March 2021, 50% of patients should wait no longer than 9 weeks for<br>a first outpatient appointment; with no patient waiting longer than 52<br>weeks."  |
|   | This statistical release details information on the number of patients waiting, and length of time waiting, for a first consultant-led outpatient appointment in HSC Trusts at 30 <sup>th</sup> June 2020 (including patients waiting to be seen at a Day Case Procedure Centre (DPC)). It also includes activity for a first consultant-led outpatient appointment commissioned by the Health Service during the quarter ending June 2020. Data are presented by HSC Trust, specialty and time band. Information on Integrated Clinical Assessment and Treatment Services (ICATS) waiting times are available in the accompanying CSV file. |
| Statistical Quality:                    | The 'Outpatient Waiting Times Publication – Supporting Documentation' booklet details the technical guidance and definitions used, as well as notes on how to use the data contained within this statistical release. This booklet is available to view or download from:<br>https://www.health-ni.gov.uk/publications/outpatient-waiting-times-supporting-documentation.  |
|   | Due to the redeployment of resources during the COVID-19 pandemic,<br>the data contained within this publication has not been subject to the<br>usual level of quality assurance.  |
| Internet:                               | https://www.health-ni.gov.uk/articles/outpatient-waiting-times   |
| Authors:                                | Jenny Finlay, Mary Farrelly, Siobhán Morgan  |
| Publication Date:                       | Thursday 27 <sup>th</sup> August 2020<br>Revised 29 <sup>th</sup> September 2020   |
| Reporting Period:                       | 1 <sup>st</sup> April – 30 <sup>th</sup> June 2020   |
| Issued by:                              | Hospital Information Branch<br>Information & Analysis Directorate<br>Department of Health<br>Stormont Estate, Belfast, BT4 3SQ   |
| Contact Information and further copies: | statistics@health-ni.gov.uk  |
| Target audience:                        | Department of Health (DoH), Chief Executives of the HSC Board and Trusts in Northern Ireland, health care professionals, Health & Social Care stakeholders, academics, the media and the general public.   |
| Price:                                  | Free   |

#### Copyright:

This publication is Crown copyright and may be reproduced free of charge in any format or medium. Any material used must be acknowledged, and the title of the publication specified.

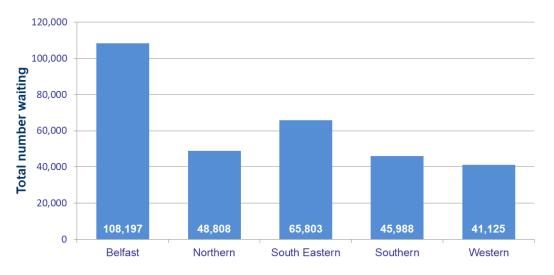
#### Contents

| Total number of patients waiting for a first consultant-led outpatient appointment                   | 5  |
|--|----|
| Patients waiting longer than 9 weeks for a first consultant-led outpatient appointment               | 6  |
| Patients waiting longer than 52 weeks for a first consultant-led outpatient appointment              | 7  |
| Patients waiting for a first consultant-led outpatient appointment at a Day Case<br>Procedure Centre | 8  |
| Completed waits for a first consultant-led outpatient appointment commissioned by the Health Service | 9  |
| Appendix 1: Tables   | 10 |
| Appendix 2: Explanatory Notes  | 14 |
| Appendix 3: National Statistics  | 17 |



Source: DoH Outpatient Waiting Times Dataset

At 30th June 2020, 309,921 patients were waiting for a first consultant-led outpatient appointment, 0.9% (2,855) more than at 31st March 2020 (307,066) and 3.5% (10,485) more than at 30th June 2019 (299,436) (Table 1). This does not include patients waiting to be seen at a Day Case Procedure Centre.

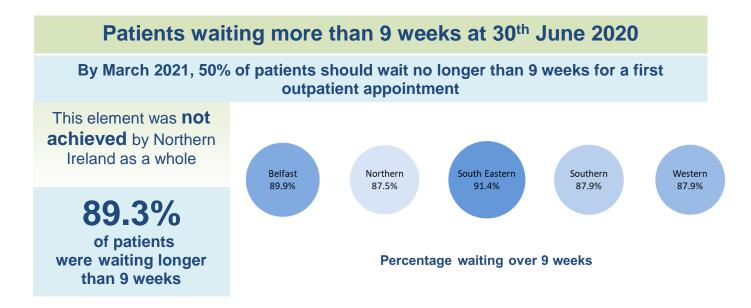


More than one third (34.9%) of those waiting were in the Belfast HSC Trust, with a further 21.2% in the South Eastern HSC Trust, 15.7% in the Northern HSC Trust, 14.8% in the Southern HSC Trust and 13.3% in the Western HSC Trust (Table 2b).

Source: DoH Outpatient Waiting Times Dataset

A number of outpatient services may not be provided at a patient's local HSC Trust, and instead are provided as centralised services for Northern Ireland. As patients are reported against the HSC Trust responsible for the service to which they have been referred, users should be cautious in how they use these data (see explanatory note 9).

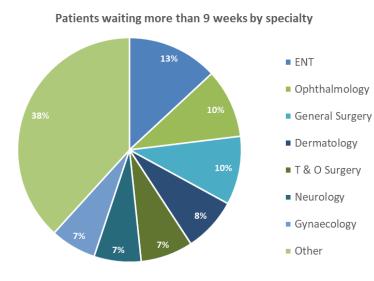
Of the 309,921 patients waiting, 61.1% (189,498) were waiting in one of the following specialties: Ear, Nose and Throat (ENT) (39,251); General Surgery (32,281); Ophthalmology (28,620); Dermatology (24,347); Trauma and Orthopaedic (T&O) Surgery (23,703); Gynaecology (21,449) and Neurology (19,847) (Table 3b).



Almost nine out of ten (89.3%, 276,753) patients were waiting more than 9 weeks for a first consultantled outpatient appointment at 30th June 2020, compared with 79.1% (242,864) at 31st March 2020 and 74.9% (224,130) at 30th June 2019 (Table 1).

The 9 week element of the target was not achieved by Northern Ireland as a whole or by any individual HSC Trust (Table 2a). Data users should be aware that not all outpatient services are provided at every HSC Trust (see explanatory note 9).

Over nine out of ten (91.4%, 60,170) patients in the South Eastern HSC Trust were waiting longer than 9 weeks; 89.9% (97,301) in the Belfast HSC Trust, 87.9% (40,403) in the Southern HSC Trust, 87.9% (36,148) in the Western HSC Trust and 87.5% (42,731) in the Northern HSC Trust (Table 2a).



More than three-fifths (61.8%, 170,919) of the 276,753 patients waiting more than 9 weeks were waiting for one of the following specialties: Ear, Nose and Throat (ENT); Ophthalmology; General Surgery; Dermatology; Trauma and Orthopaedic (T&O) Surgery; Neurology and Gynaecology (Table 3a).

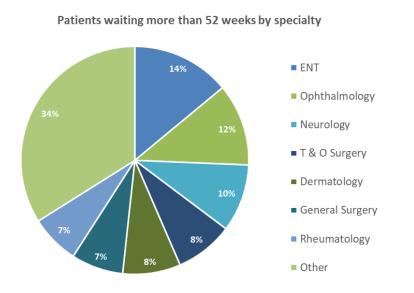
Source: DoH Outpatient Waiting Times Dataset



At 30th June 2020, 44.1% (136,633) of patients were waiting more than 52 weeks for a first consultant-led outpatient appointment, compared with 38.1% (117,066) at 31st March 2020, and 35.2% (105,450) at 30th June 2019 (Table 1).

The 52 week element of the target was not achieved by Northern Ireland as a whole or by any individual HSC Trust (Table 2a). Data users should be aware that not all outpatient services are provided at every HSC Trust (see explanatory note 9).

Over half (54.0%, 35,525) of patients in the South Eastern HSC Trust were waiting longer than 52 weeks, 44.3% (47,978) in the Belfast HSC Trust, 41.9% (20,430) in the Northern HSC Trust, 41.1% (16,904) in the Western HSC Trust and 34.3% (15,796) in the Southern HSC Trust (Table 2a).



Two thirds (66.1%, 90,275) of the 136,633 patients waiting more than 52 weeks were in one the following specialties: Ear, Nose and Throat (ENT); Ophthalmology; Neurology; Trauma and Orthopaedic (T&O) Surgery; Dermatology; General Surgery and Rheumatology (Table 3a).

Source: DoH Outpatient Waiting Times Dataset

#### Patients waiting for a first consultant-led outpatient appointment at a Day Case Procedure Centre

In October 2016 the then Health Minister launched 'Health and Wellbeing 2026: Delivering Together,' a strategy which underpins the Northern Ireland Executive's draft Programme for Government ambition to support people to lead long, healthy and active lives.

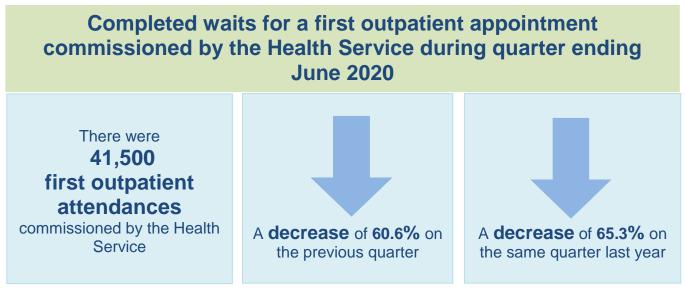
As part of this strategy, the Elective Care Plan was published in February 2017 which stated that 'Regional Elective Care Assessment and Treatment Centres will be established to deliver large volumes of assessments and non-complex routine surgery across a broad range of specialties.' In December 2018, prototype 'Day Case Procedure Centres' (DPCs) became operational for the surgical treatment of Cataracts and Varicose Veins for outpatients and day cases. Patients waiting for either of these procedures can now be referred to a DPC for treatment rather than attend the hospital site they may have been referred to previously.

DPCs have been set up in the following locations:

| DPC            | Location(s) of Centre                                       |  |  |  |  |
|----------------|---|--|--|--|--|
|                | Mid Ulster Hospital (Northern HSC Trust)                    |  |  |  |  |
| Cataracts      | Downe Hospital (South Eastern HSC Trust)                    |  |  |  |  |
|                | South Tyrone Hospital (Southern HSC Trust)                  |  |  |  |  |
| Varicose Veins | Lagan Valley Hospital (South Eastern HSC Trust)             |  |  |  |  |
| vancose veins  | Omagh Hospital and Primary Care Complex (Western HSC Trust) |  |  |  |  |

Due to these changes in operational service delivery and concomitant changes in how Outpatient waiting times are recorded, the following data and information about DPC Waiting Lists is provisional and subject to revision.

At 30th June 2020, 1,538 patients were waiting to be seen for a first consultant-led outpatient appointment at a Cataracts DPC (Table 5a). There were no outpatients waiting for varicose veins treatment at a DPC.



Source: QOAR, R-QOAR and IS1 Part 1Returns

Users should be aware that the COVID-19 Pandemic drastically altered the functions of hospitals during the current reporting period and should exercise caution when using these provisional data given that hospital records may not be fully updated at this time.

There were 41,203 attendances for a first consultant-led outpatient appointment in Health Service hospitals in Northern Ireland, less than half the number of attendances during the previous quarter (102,596), and just over a third of the number of attendances during the quarter ending June 2019 (117,976). No patients attended their appointment at a Day Case Procedure Centre (DPC) (Table 4).



Within the Independent Sector. 297 Health Service patients attended а first outpatient appointment, 88.2% (2,281) less than during the quarter ending March 2020 (2,515),81.2% and (1,282) less than in the same quarter last year (1,579) (Table 4).

Source: QOAR and IS1 Part 1 Returns Note: Data for the latest 4 quarters are provisional

When the number of attendances commissioned by the Health Service within the Independent Sector (297) is combined with that for outpatients attending a first outpatient appointment in Health Service hospitals (41,203), provisional figures indicate that 41,500 outpatients attended a first appointment in Northern Ireland commissioned by the Health Service. This is a decrease of 60.6% (63,792) on the number seen during the quarter ending March 2020 (105,292), and 65.3% (78,161) less than during the quarter ending June 2019 (119,661) (Table 4).

### **Appendix 1: Tables**

#### Table 1: Quarterly outpatient waiting lists – 30th June 2020<sup>1</sup>

| First Consultant-Led Outpatient<br>Appointment | Current<br>Quarter<br>(30 <sup>th</sup> Jun 2020) | Previous<br>Quarter<br>(31 <sup>st</sup> Mar 2020) | Same Quarter<br>Last Year<br>(30 <sup>th</sup> Jun 2019) |
|--|---|--|--|
| Total Patients Waiting                         | 309,921   | 307,066  | 299,436  |
| Number waiting over 9 weeks                    | 276,753   | 242,864  | 224,130  |
| Percentage waiting over 9 weeks                | 89.3%   | 79.1%  | 74.9%  |
| Number waiting over 52 weeks                   | 136,633   | 117,066  | 105,450  |

Source: DoH Outpatient Waiting Times Dataset

<sup>1</sup>Refer to Explanatory Notes 1–10 & 13-14

# Table 2a: Number of patients waiting for a first consultant-led outpatient appointment by HSC Trust and weeks waiting – 30th June 2020<sup>1</sup>

| HSC Trust     | Patients waiting for a first consultant-led outpatient appointment, by weeks waiting |        |         |          |          |          |         |               |
|---------------|--|--------|---------|----------|----------|----------|---------|---------------|
| noc musi      | 0 - 6  | >6 - 9 | >9 - 12 | >12 - 15 | >15 - 18 | >18 - 52 | >52     | Total Waiting |
| Belfast       | 8,634  | 2,262  | 1,884   | 2,810    | 6,834    | 37,795   | 47,978  | 108,197       |
| Northern      | 4,920  | 1,157  | 822     | 1,132    | 3,008    | 17,339   | 20,430  | 48,808        |
| South Eastern | 4,582  | 1,051  | 715     | 1,130    | 2,975    | 19,825   | 35,525  | 65,803        |
| Southern      | 4,506  | 1,079  | 683     | 935      | 3,284    | 19,705   | 15,796  | 45,988        |
| Western       | 4,117  | 860    | 554     | 818      | 2,706    | 15,166   | 16,904  | 41,125        |
| Total         | 26,759   | 6,409  | 4,658   | 6,825    | 18,807   | 109,830  | 136,633 | 309,921       |

Source: DoH Outpatient Waiting Times Dataset

<sup>1</sup>Refer to Explanatory Notes 1–10 & 13-14

### Table 2b: Percentage of patients waiting for a first consultant-led outpatient appointment by HSC Trust and weeks waiting – 30th June 2020<sup>1</sup>

| HSC Trust     | Patients waiting for a first consultant-led outpatient appointment, by weeks waiting |        |         |          |          |          |       |  |  |  |
|---------------|--|--------|---------|----------|----------|----------|-------|--|--|--|
|               | 0 - 6  | >6 - 9 | >9 - 12 | >12 - 15 | >15 - 18 | >18 - 52 | >52   |  |  |  |
| Belfast       | 8.0%   | 2.1%   | 1.7%    | 2.6%     | 6.3%     | 34.9%    | 44.3% |  |  |  |
| Northern      | 10.1%  | 2.4%   | 1.7%    | 2.3%     | 6.2%     | 35.5%    | 41.9% |  |  |  |
| South Eastern | 7.0%   | 1.6%   | 1.1%    | 1.7%     | 4.5%     | 30.1%    | 54.0% |  |  |  |
| Southern      | 9.8%   | 2.3%   | 1.5%    | 2.0%     | 7.1%     | 42.8%    | 34.3% |  |  |  |
| Western       | 10.0%  | 2.1%   | 1.3%    | 2.0%     | 6.6%     | 36.9%    | 41.1% |  |  |  |
| Total         | 8.6%   | 2.1%   | 1.5%    | 2.2%     | 6.1%     | 35.4%    | 44.1% |  |  |  |

Source: DoH Outpatient Waiting Times Dataset

<sup>1</sup>Refer to Explanatory Notes 1–10 & 13-14

# Table 3a: Number of patients waiting for a first consultant-led outpatient appointment by weeks waiting and specialty – 30th June 2020<sup>1</sup>

| Specialty              | Patients waiting for a first consultant-led outpatient appointment, by weeks waiting |        |         |          |          |          |         |         |  |
|------------------------|--|--------|---------|----------|----------|----------|---------|---------|--|
|                        | 0 - 6  | >6 - 9 | >9 - 12 | >12 - 15 | >15 - 18 | >18 - 52 | >52     | Waiting |  |
| ENT                    | 2,349  | 616    | 392     | 575      | 2,312    | 13,897   | 19,110  | 39,251  |  |
| General Surgery        | 4,088  | 849    | 515     | 723      | 2,398    | 13,626   | 10,082  | 32,281  |  |
| Ophthalmology          | 913  | 193    | 184     | 442      | 1,297    | 9,654    | 15,937  | 28,620  |  |
| Dermatology            | 2,243  | 430    | 216     | 321      | 1,206    | 8,710    | 11,221  | 24,347  |  |
| T & O Surgery          | 2,313  | 452    | 465     | 585      | 1,188    | 7,431    | 11,269  | 23,703  |  |
| Gynaecology            | 2,526  | 575    | 390     | 594      | 1,956    | 8,981    | 6,427   | 21,449  |  |
| Neurology              | 779  | 253    | 231     | 269      | 641      | 4,553    | 13,121  | 19,847  |  |
| Paediatrics            | 1,771  | 628    | 420     | 588      | 1,322    | 6,735    | 3,987   | 15,451  |  |
| Rheumatology           | 808  | 217    | 140     | 213      | 641      | 3,415    | 9,535   | 14,969  |  |
| Oral Surgery           | 269  | 69     | 54      | 198      | 493      | 3,293    | 7,652   | 12,028  |  |
| Gastroenterology       | 1,521  | 279    | 190     | 280      | 504      | 3,540    | 5,706   | 12,020  |  |
| General Medicine       | 995  | 230    | 146     | 201      | 559      | 3,120    | 5,695   | 10,946  |  |
| Cardiology             | 1,361  | 389    | 284     | 437      | 958      | 4,962    | 1,655   | 10,046  |  |
| Urology                | 1,070  | 277    | 206     | 259      | 521      | 3,417    | 4,258   | 10,008  |  |
| Thoracic Medicine      | 614  | 211    | 151     | 257      | 615      | 3,865    | 3,911   | 9,624   |  |
| Pain Management        | 360  | 134    | 125     | 113      | 327      | 2,906    | 3,766   | 7,731   |  |
| Plastic Surgery        | 334  | 74     | 96      | 129      | 262      | 1,234    | 1,867   | 3,996   |  |
| Geriatric Medicine     | 352  | 78     | 50      | 76       | 273      | 842      | 310     | 1,981   |  |
| Haematology (Clinical) | 271  | 45     | 27      | 60       | 101      | 565      | 310     | 1,379   |  |
| Other                  | 1,822  | 410    | 376     | 505      | 1,233    | 5,084    | 814     | 10,244  |  |
| All Specialties        | 26,759   | 6,409  | 4,658   | 6,825    | 18,807   | 109,830  | 136,633 | 309,921 |  |

Source: DoH Outpatient Waiting Times Dataset

<sup>1</sup>Refer to Explanatory Notes 1–10 & 13-14

# Table 3b: Percentage of patients waiting for a first consultant-led outpatient appointmentby weeks waiting and specialty – 30th June 20201

| Specialty              | Patients waiting for a first consultant-led outpatient appointment, by weeks waiting |        |         |          |          |          |       |  |  |  |
|------------------------|--|--------|---------|----------|----------|----------|-------|--|--|--|
|                        | 0 - 6  | >6 - 9 | >9 - 12 | >12 - 15 | >15 - 18 | >18 - 52 | >52   |  |  |  |
| ENT                    | 6.0%   | 1.6%   | 1.0%    | 1.5%     | 5.9%     | 35.4%    | 48.7% |  |  |  |
| General Surgery        | 12.7%  | 2.6%   | 1.6%    | 2.2%     | 7.4%     | 42.2%    | 31.2% |  |  |  |
| Ophthalmology          | 3.2%   | 0.7%   | 0.6%    | 1.5%     | 4.5%     | 33.7%    | 55.7% |  |  |  |
| Dermatology            | 9.2%   | 1.8%   | 0.9%    | 1.3%     | 5.0%     | 35.8%    | 46.1% |  |  |  |
| T & O Surgery          | 9.8%   | 1.9%   | 2.0%    | 2.5%     | 5.0%     | 31.4%    | 47.5% |  |  |  |
| Gynaecology            | 11.8%  | 2.7%   | 1.8%    | 2.8%     | 9.1%     | 41.9%    | 30.0% |  |  |  |
| Neurology              | 3.9%   | 1.3%   | 1.2%    | 1.4%     | 3.2%     | 22.9%    | 66.1% |  |  |  |
| Paediatrics            | 11.5%  | 4.1%   | 2.7%    | 3.8%     | 8.6%     | 43.6%    | 25.8% |  |  |  |
| Rheumatology           | 5.4%   | 1.4%   | 0.9%    | 1.4%     | 4.3%     | 22.8%    | 63.7% |  |  |  |
| Oral Surgery           | 2.2%   | 0.6%   | 0.4%    | 1.6%     | 4.1%     | 27.4%    | 63.6% |  |  |  |
| Gastroenterology       | 12.7%  | 2.3%   | 1.6%    | 2.3%     | 4.2%     | 29.5%    | 47.5% |  |  |  |
| General Medicine       | 9.1%   | 2.1%   | 1.3%    | 1.8%     | 5.1%     | 28.5%    | 52.0% |  |  |  |
| Cardiology             | 13.5%  | 3.9%   | 2.8%    | 4.3%     | 9.5%     | 49.4%    | 16.5% |  |  |  |
| Urology                | 10.7%  | 2.8%   | 2.1%    | 2.6%     | 5.2%     | 34.1%    | 42.5% |  |  |  |
| Thoracic Medicine      | 6.4%   | 2.2%   | 1.6%    | 2.7%     | 6.4%     | 40.2%    | 40.6% |  |  |  |
| Pain Management        | 4.7%   | 1.7%   | 1.6%    | 1.5%     | 4.2%     | 37.6%    | 48.7% |  |  |  |
| Plastic Surgery        | 8.4%   | 1.9%   | 2.4%    | 3.2%     | 6.6%     | 30.9%    | 46.7% |  |  |  |
| Geriatric Medicine     | 17.8%  | 3.9%   | 2.5%    | 3.8%     | 13.8%    | 42.5%    | 15.6% |  |  |  |
| Haematology (Clinical) | 19.7%  | 3.3%   | 2.0%    | 4.4%     | 7.3%     | 41.0%    | 22.5% |  |  |  |
| Other                  | 17.8%  | 4.0%   | 3.7%    | 4.9%     | 12.0%    | 49.6%    | 7.9%  |  |  |  |
| All Specialties        | 8.6%   | 2.1%   | 1.5%    | 2.2%     | 6.1%     | 35.4%    | 44.1% |  |  |  |

Source: DoH Outpatient Waiting Times Dataset

<sup>1</sup>Refer to Explanatory Notes 1–10 & 13-14

### Table 4: Number of completed waits for a first consultant-led outpatient appointment commissioned by the Health Service: QE June 2018 - QE June 2020<sup>2</sup>

|                | Number of Completed First Outpatient Waits                            |     |                        |  |  |  |  |  |
|----------------|---|-----|------------------------|--|--|--|--|--|
| Quarter Ending | Within Health<br>ServiceWithin Day Case<br>ProcedureHospitalsCentres* |     | Independent<br>Sector* | Total<br>Commissioned by<br>Health Service |  |  |  |  |
| Jun-18         | 123,397   | 0   | 820                    | 124,217                                    |  |  |  |  |
| Sep-18         | 114,855   | 0   | 1,945                  | 116,800                                    |  |  |  |  |
| Dec-18         | 124,530   | 0   | 2,442                  | 126,972                                    |  |  |  |  |
| Mar-19         | 119,502   | 45  | 2,766                  | 122,313                                    |  |  |  |  |
| Jun-19         | 117,976   | 106 | 1,579                  | 119,661                                    |  |  |  |  |
| Sep-19         | 114,416   | 109 | 1,168                  | 115,693                                    |  |  |  |  |
| Dec-19         | 114,573   | 155 | 1,135                  | 115,863                                    |  |  |  |  |
| Mar-20         | 102,596   | 181 | 2,515                  | 105,292                                    |  |  |  |  |
| Jun-20 (p)     | 41,203  | 0   | 297                    | 41,500                                     |  |  |  |  |

Source: QOAR, R-QOAR and IS1 Part 1 Returns

(p) Data are currently provisional

\* Not National Statistics

<sup>2</sup>Refer to Explanatory Notes 1-2, 4 & 11–14

### Table 5a: Number of patients waiting for a first consultant-led outpatient appointment at a Cataracts Day Case Procedure Centre, by HSC Trust and weeks waiting, 30th June 2020

| Trust         | Weeks Waiting |        |         |          |          |          |     | Total   |
|---------------|---------------|--------|---------|----------|----------|----------|-----|---------|
| TTUSL         | 0 - 6         | >6 - 9 | >9 - 12 | >12 - 15 | >15 - 18 | >18 - 52 | >52 | Waiting |
| Belfast       | 0             | 0      | 0       | 0        | 0        | 0        | 0   | 0       |
| Northern      | 0             | 0      | 0       | 0        | 0        | 0        | 0   | 0       |
| South Eastern | 0             | 0      | 0       | 0        | 0        | 0        | 0   | 0       |
| Southern      | 0             | 0      | 0       | 0        | 0        | 0        | 0   | 0       |
| Western       | 40            | 9      | 3       | 27       | 139      | 1,307    | 13  | 1,538   |
| Total         | 40            | 9      | 3       | 27       | 139      | 1,307    | 13  | 1,538   |

Source: CH3-R Return

\* Not National Statistics

### **Appendix 2: Explanatory Notes**

- The sources for the data contained in this release are the DoH CH3, CH3-R, QOAR, R-QOAR and IS1 Part 1 Returns and the DoH Outpatient Waiting Times Dataset These returns collect information from Health and Social Care Trusts on a quarterly basis.
- The 'Outpatient Waiting Times Publication Supporting Documentation' booklet details the technical guidance and definitions used, as well as notes on how to use the data contained within this statistical release. This booklet is available to view or download from: <u>https://www.healthni.gov.uk/articles/outpatient-waiting-times</u>.
- 3. All of the data contained in the tables are available on a quarterly basis and can be supplied by individual specialty or Provider HSC Trust if this level of detail is required. In addition, quarterly data relating to waiting times for a first consultant-led outpatient appointment have been published in spreadsheet format (CSV), split by HSC Trust, Specialty and Programme of Care, in order to aid secondary analysis. These data are available at <a href="https://www.health-ni.gov.uk/publications/northern-ireland-waiting-time-statistics-outpatient-waiting-time-2020">https://www.health-ni.gov.uk/publications/northern-ireland-waiting-time-statistics-outpatient-waiting-time-2020</a>.
- 4. Information includes patients living outside Northern Ireland and privately funded patients waiting for treatment in Health Service hospitals in Northern Ireland.
- 5. Outpatient waiters are defined as patients still waiting for their first outpatient appointment at the end of the quarter, including those who have cancelled or missed a previous appointment. An outpatient appointment is to enable a patient to see a consultant, a member of their team or locum for such a member, in respect of one referral. Waiting time for a first outpatient appointment begins on the date the HSC Trust receives a referral for a first outpatient appointment and ends on the date a patient attends a first outpatient appointment. Patients who cannot attend (CNA) have their waiting time adjusted to commence on the date they informed the HSC Trust they could not attend, while patients who do not attend (DNA) have their waiting time adjusted to commence on the date of their DNA.
- 6. From 1<sup>st</sup> April 2014, Oral Surgery services undertaken by consultants contracted to the South Eastern HSC Trust were centralised, meaning that records for patients waiting for this service in both the Northern and Southern HSC Trusts are now held and managed in the South Eastern HSC Trust. A breakdown of the waiting times for these patients broken down by HSC Trust has been provided in the spreadsheet located at: <u>https://www.health-ni.gov.uk/publications/northern-ireland-</u> waiting-time-statistics-outpatient-waiting-times-june-2020.

- 7. Each outpatient waiting time band relates to the number of completed weeks a patient has been waiting for outpatient assessment. For example, a patient waiting exactly 6 weeks would be included in the 0-6 week time band and a patient waiting 6 weeks and 1 day would be included in the >6-9 (greater than 6 weeks but waiting no longer than 9 weeks) time band. The Ministerial target, for outpatient waiting times, as set out in the Health and Social Care (Commissioning Plan) Direction states that by March 2021, 50% of patients should wait no longer than nine weeks for a first outpatient appointment, with no patient waiting longer than 52 weeks.
- 8. Some people will be waiting on more than one waiting list or be on the waiting list for more than one outpatient appointment/admission/diagnostic test at the same time due to having more than one condition.
- 9. A number of outpatient services may not be provided at a patient's local HSC Trust or at each of the five HSC Trusts, and instead are provided as centralised services for Northern Ireland. In such circumstances, patients from one HSC Trust area will be waiting to be seen at a service provided at another HSC Trust. In some cases a consultant from one HSC Trust may provide a 'visiting' service at another HSC Trust, and so the patient may not be reported at the HSC Trust at which they attend. Users should therefore be cautious in how they use these data. For example, they should not be used to calculate the total number of patients waiting per head of the population residing within each Trust area, as HSC Trusts that provide services for the whole of Northern Ireland will have a higher number of patients waiting per head of the population than those that provide more localised services. Neither should the actual number of patients waiting longer than the recommended waiting time be used as indicator of poor performance within an individual HSC Trust. Users who require an indication of the latter are advised to refer to the commentary section of the publication which provides an indication of the percentage of total waiters that have been waiting over the maximum recommended waiting times, within each HSC Trust
- 10. In February 2019, prototype 'Day Case Procedure Centres' (DPCs) became operational for the surgical outpatient treatment of Cataracts. Patients waiting for this procedure can now be referred to a DPC for treatment rather than attend the hospital site they may have been referred to previously.
- 11. The total number of completed outpatient waits each quarter, within HSC hospitals, is derived as the total number of attendances at a first outpatient appointment from the Departmental Quarterly Outpatient Activity Return (QOAR) and the Regional Quarterly Outpatient Activity Return (R-QOAR).

- 12. The number of patients who received an outpatient assessment, commissioned by the Health Service, in the Independent Sector is collected on the IS1 Part 1 Return. These figures are provided by the HSC Board. They are published for each transferring Health and Social Care Trust (Trust responsible for the patient's waiting time). They are not National Statistics and they have not been validated by the Department; however, they have been included to provide users with a comprehensive view of completed outpatient waits during each quarter.
- 13. HIB surveyed data providers during 2011/12 to ascertain the cost of producing, validating and submitting the information required for this publication. This relates to the time taken to generate, validate and submit data, over and above what is already required by their organisation for internal performance management purposes. The cost to data providers of compliance within HIB's requirements for this publication, based on HSC salary costs, was £3,110.
- 14. Figures relating to outpatient waiting times for the quarter ending 30<sup>th</sup> September 2020 will be released on Thursday 26<sup>th</sup> November 2020.

### **Appendix 3: National Statistics**

National Statistics status means that our statistics meet the highest standards of trustworthiness, quality and public value, and it is our responsibility to maintain compliance with these standards.

The statistics last underwent a full assessment against the Code of Practice in 2011: <u>https://www.statisticsauthority.gov.uk/wp-content/uploads/2015/12/images-</u> assessmentreport153statisticsonhospitalwaitingtimesinnorthernirelan\_tcm97-41176.pdf.

Designation was awarded in March 2013: <u>https://www.statisticsauthority.gov.uk/wp-content/uploads/2015/12/images-</u> letterofconfirmationasnationalstatisticsassessmentreport15\_tcm97-42663.pdf.

Since the assessment by the Office for Statistics Regulation, we have continued to comply with the Code of Practice for Statistics.

#### Further information on Outpatient Waiting Times in Northern Ireland is available from:

Hospital Information Branch Information & Analysis Directorate Department of Health Stormont Estate Belfast, BT4 3SQ

Email: <u>statistics@health-ni.gov.uk</u>

This Statistical bulletin and others published by Hospital Information Branch are available to download from the DoH Internet site at:

https://www.health-ni.gov.uk/topics/doh-statistics-and-research