



# **SUMMARY INFORMATION:**

474,425	Total laboratory completed tests for COVID-19 (Pillar 1 & 2)	46	COVID-19 confirmed Inpatients	3,672	Total Beds
335,641	Individuals with a lab completed test for COVID-19 (Pillar 1 & 2)	1,663	COVID-19 confirmed Discharges	3,134	Total Beds Occupied
10,542	Individuals with Positive lab completed test (Pillar 1 & 2)	95	ICU Beds	85%	Occupancy %
560	Positive lab completed tests per 100k population (Pillar 1 & 2)	5	ICU COVID-19 confirmed	27	Active COVID-19 Care Home Outbreaks
578	Total number of deaths reported up to end of current reporting period	15	ICU Available	201	Closed COVID-19 Care Home Outbreaks



То

Inc

In

3

In

Inc

In



IMPORTANT NOTE: Information below refers ONLY to Laboratory Completed Tests for the SARS-COV2 Virus in NI carried out at both (i) **HSC Trust Labs (Pillar 1)** and (ii) **National Initiative (Pillar 2).** Laboratory completed tests for the National Initiative is provisional and may be subject to revision. They include samples taken at Regional Testing Centres, Mobile Testing Units and home testing kits from 29th April 2020. Data on Pillar 2 Laboratory Completed tests prior to 29th April 2020 will be reported in due course.

otal Tests	i. Pillar 1 - HSC Trust La	boratory Completed Tests	
474,425	<b>25 September 2020</b> 209,551	137,915	5,438
ncludes tests carried out by both HSC Labs and National Initiative	Total Lab Tests Daily Change	Individuals Tested	Individuals Tested Positive
ndividuals Tested	<b>1,494</b> Total Lab Tests	<b>546</b> Individuals Tested	<b>9</b> Individuals Tested Positive
335,641	ii. Pillar 2- National Initi 25 September 2020	iative Laboratory Completed	Tests (From 29th April onwards)
ncludes tests carried out by both HSC Labs and National Initiative	<b>264,874</b> Total Lab Tests	197,726 Individuals Tested	5,104 Individuals
ndividuals Tested Positive	Daily Change		
0,542	<b>7,170</b> Total Lab Tests	<b>4,480</b> Individuals Tested	<b>310</b> Individuals Tested Positive
	Total Laboratory Compl	leted Tests (Pillar 1 & 2)	
cludes tests carried out by both HSC Labs and National Initiative	25 September 2020		
ndividuals Tested Positive in last 7 days	<b>474,425</b> Total Lab Tests	335,641 Individuals Tested	10,542 Individuals Tested Positive
,396	Daily Change 8,664	5,026	319
cludes tests carried out by both HSC Labs and National Initiative	Total Lab Tests	Individuals Tested	Individuals Tested Positive revised to ensure that those individuals tested in both Pillar 1
		S THE A RESOLUTION COMPLETE CONTRACT THE DECINE	crisca to chisare that those marriadals tested in Doth I mar i

NOTES: Information on Individuals with a laboratory completed test has been revised to ensure that those individuals tested in both Pillar 1 and Pillar 2 are counted ONLY ONCE.



# COVID-19 Testing by LGD



Individuals with laboratory completed tests for the SARS-COV2 Virus in NI refers to both (i) **HSC Trust Labs** and (ii) **National Testing Centres** and is presented below by Local Government District. It is important to note that Local Government Districts assigned as 'Not Known' refer to individuals with insufficient address / postcode details.

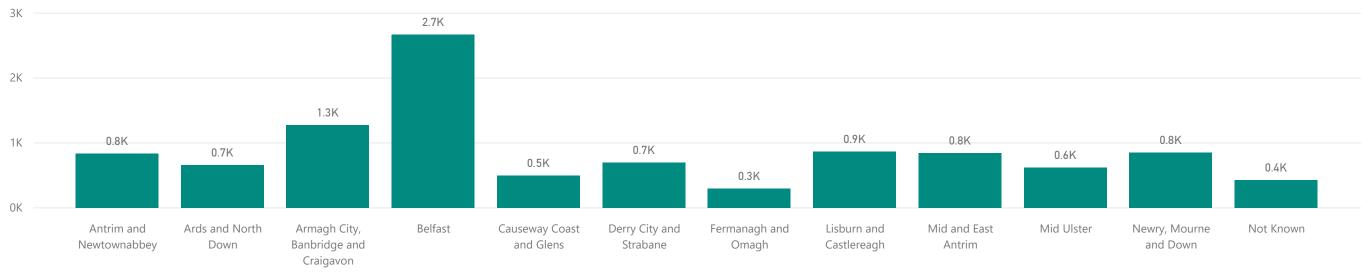
# Individuals with a Laboratory Completed Positive Test (Pillar 1 & 2) for SARS-COV2 Virus by Local Government District



#### Breakdown of Individuals with a Laboratory Completed Test (Pillar 1 & 2) by Local Government District

Local Government District	Total Individuals Tested	Individuals Tested Positive	Individuals Tested Negative	Individuals with Indeterminate Result	Positive Tests per 100k population
Antrim and Newtownabbey	25,748	836	24,910	2	586
Ards and North Down	26,226	661	25,562	3	411
Armagh City, Banbridge and Craigavon	37,641	1,275	36,364	2	597
Belfast	67,220	2,673	64,538	9	783
Causeway Coast and Glens	21,333	496	20,835	2	344
Derry City and Strabane	25,912	700	25,208	4	465
Fermanagh and Omagh	17,757	294	17,460	3	252
Lisburn and Castlereagh	26,900	869	26,027	4	599
Mid and East Antrim	22,772	841	21,930	1	607
Mid Ulster	22,102	620	21,482	0	420
Newry, Mourne and Down	33,275	849	32,423	3	471
Not Known	8,755	428	8,318	9	
Total	335,641	10,542	325,057	42	560

#### Individuals with a Positive Laboratory Completed Test (Pillar 1 & 2) by Local Government District





An Roinn Sláinte Männystrie O Poustie

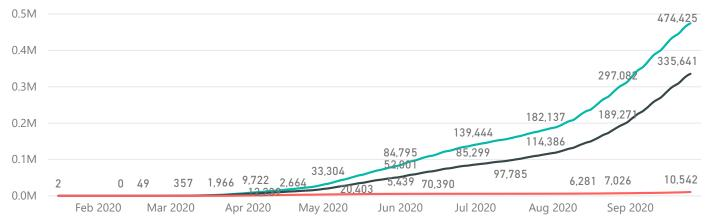
# COVID-19 Testing Details



Information below shows (i) the total number of lab completed tests, (ii) individuals with a lab completed test, and (iii) individuals with a positive lab completed test for **both HSC & National Initiative**.

#### Cumulative Total of Laboratory Completed Tests by Date of Laboratory Test (Pillar 1 & 2)

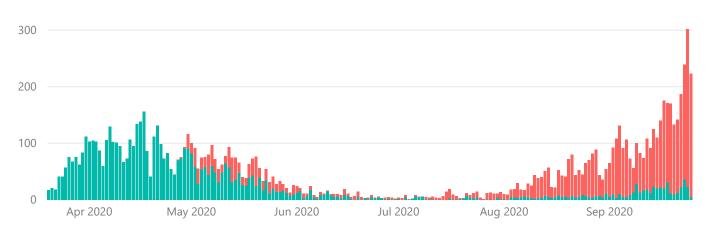
Total Lab Completed Tests
 Individuals with Lab Completed test
 Individuals with Positive Lab Completed Test



Information below refers to individuals with a positive lab completed test in **both HSC & National Initiative and** is presented below by the date the specimen (sample / swab) had been taken at a testing location, and not the date the labortory test was completed.

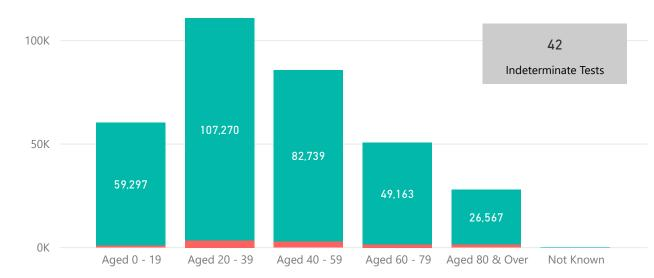
#### Individuals with Positive Laboratory Completed Test by Pillar and Date of Specimen

Pillar 1 (HSC) Pillar 2 (National Initiative)

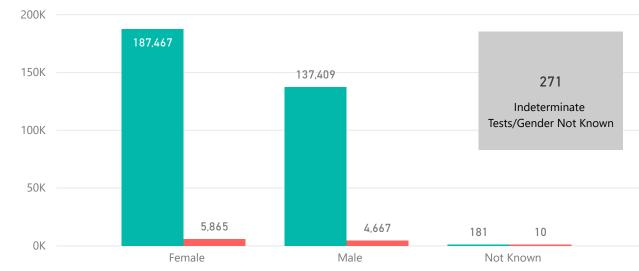


#### Age Group of Individuals with a Laboratory Completed Test (Pillar 1 & 2)

Individuals Tested Positive Individuals Tested Negative



#### Gender of Individuals with a Laboratory Completed Test (Pillar 1 & 2)



Individuals Tested Negative



Information below refers to the number of individuals with a positive laboratory completed test during the last 7 days (19 Sept - 25 Sept 2020) compared with the previous 7 days (12 Sept - 18 Sept 2020).

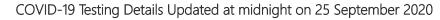
#### Laboratory Completed Tests during Last 7 Days (19 - 25 September 2020) by LGD

Laboratory Completed Tests during Previous 7 Days (12 - 18 September 2020) by LGD

Local Government District	+ve Cases Last 7 Days	Last 7 Day Rate per 100K	Individuals Tested Last 7 Days	Local Government District	+ve Cases Previous 7 Days	Previous 7 Day Rate per 100K	Individ. Tested in Previous 7 Days
Antrim and Newtownabbey	55	38.6	2,427	Antrim and Newtownabbey	60	42.1	2,835
Ards and North Down	48	29.8	2,211	Ards and North Down	77	47.9	3,333
Armagh City, Banbridge and Crai	129	60.4	3,758	Armagh City, Banbridge and Craig	145	67.9	4,297
Belfast	366	107.3	6,625	Belfast	241	70.6	8,172
Causeway Coast and Glens	39	27.0	1,650	Causeway Coast and Glens	12	8.3	2,048
Derry City and Strabane	295	195.8	4,170	Derry City and Strabane	88	58.4	3,372
Fermanagh and Omagh	53	45.4	2,283	Fermanagh and Omagh	31	26.5	2,091
Lisburn and Castlereagh	62	42.7	2,394	Lisburn and Castlereagh	72	49.6	3,126
Mid and East Antrim	36	26.0	1,568	Mid and East Antrim	58	41.8	2,511
Mid Ulster	130	88.1	2,506	Mid Ulster	26	17.6	2,382
Newry, Mourne and Down	168	93.2	4,665	Newry, Mourne and Down	95	52.7	3,848
Not Known	15		822	Not Known	15		722
Total	1,396	74.2	35,079	Total	920	48.9	38,737

## Positive Laboratory Completed Tests during the last 7 days (19 September - 25 September 2020) by LGD

Aged 0 <b>27</b>			Aged 20 61			Aged 4 33			Aged 6 12			Aged 80 م 45		
Antrim and Newto	7		Antrim and Newto	31		Antrim and Newto	12		Antrim and Newto	5		Antrim and Newto	0	
Ards and North Do	8		Ards and North Do	19		Ards and North Do	13		Ards and North Do	5		Ards and North Do	3	
Armagh City, Banb	22		Armagh City, Banb	59		Armagh City, Banb	30		Armagh City, Banb	12		Armagh City, Banb	6	
Belfast		77	Belfast		150	Belfast		81	Belfast		44	Belfast	14	
Causeway Coast an	8		Causeway Coast an	24		Causeway Coast an	6		Causeway Coast an	0		Causeway Coast an	1	
Derry City and Stra	40	J	Derry City and Stra		147	Derry City and Stra		84	Derry City and Stra	1	18	Derry City and Stra	6	
Fermanagh and O	16		Fermanagh and O	21		Fermanagh and O	10		Fermanagh and O	6		Fermanagh and O	0	
Lisburn and Castler	14		Lisburn and Castler	22		Lisburn and Castler	13		Lisburn and Castler	10		Lisburn and Castler	3	
Mid and East Antrim	8		Mid and East Antrim	12		Mid and East Antrim	9		Mid and East Antrim	4		Mid and East Antrim	3	
Mid Ulster	23		Mid Ulster	55		Mid Ulster	36		Mid Ulster	13		Mid Ulster	3	
Newry, Mourne an		51	Newry, Mourne an	66		Newry, Mourne an	37		Newry, Mourne an	9		Newry, Mourne an	5	
Not Known 0	3 50	C	Not Known 0	6 100	00	Not Known 0	2 50	100	Not Known 0	3 20	0	Not Known 0	1 2	20

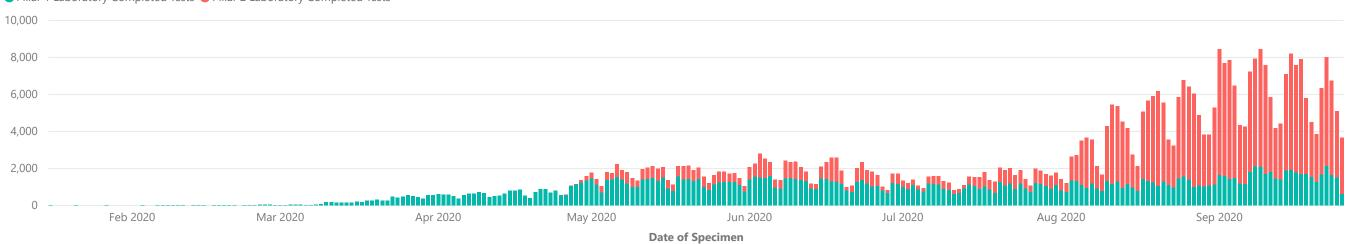


# Department of ealth



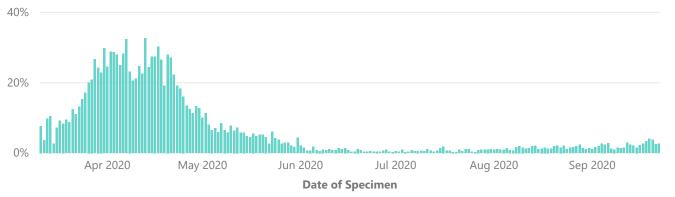
Information below refers to the number of laboratory completed tests (Both HSC & National Initiative) by the date on which the specimen (sample / swab) had been taken at a testing location, and not the date the labortory test was completed. Whilst this gives the most accurate analysis of how cases progress over time it does mean that the latest days' figures are usually incomplete, so it shouldn't be seen as a sudden large drop in cases.

#### Laboratory Completed Tests by Date of Specimen (Pillar 1 & 2)



Pillar 1 Laboratory Completed Tests

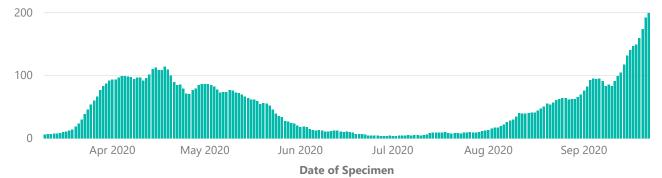
Information below shows the percentage of laboratory completed tests (Both HSC & National Initiative) which were identified as positive by the date the specimen (sample / swab) was taken at a testing location.



### Proportion of Laboratory Completed Tests Identified as Positive by Date of Specimen (Pillar 1 & 2)

Information is presented below on the 7-day rolling average of individuals with a positive laboratory completed test (Both HSC & National Initiative), by the date specimen (sample / swab) was taken at a testing location.

#### 7 Day Rolling Average (mean) of Individuals with Positive Laboratory Completed Tests by Date of Specimen (Pillar 1 & 2)



NOTE: Data is not yet available for the National Initiative between 4th - 28th April 2020 and this has resulted in a slight dip in the charts above between 19th - 29th April 2020.

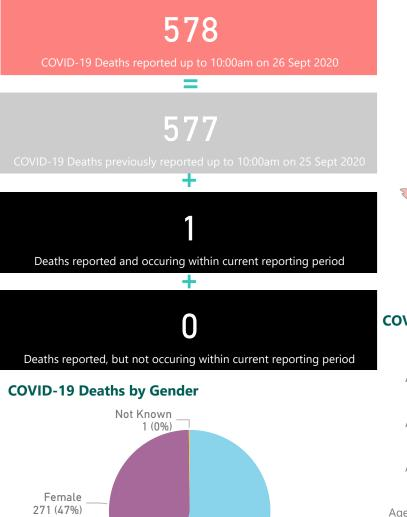


# An Roinn Sláinte COVID-19 Death Details

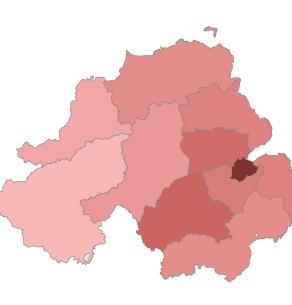
Männystrie O Poustie Current Reporting Period = 10:00 on 25 September 2020 - 10:00 on 26 September 2020



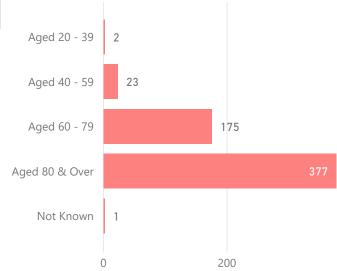




Male 306 (53%)

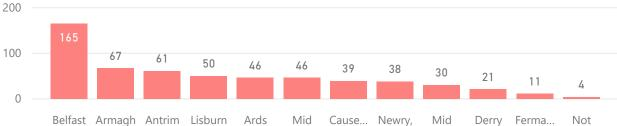


**COVID-19 Deaths by Age Group** 



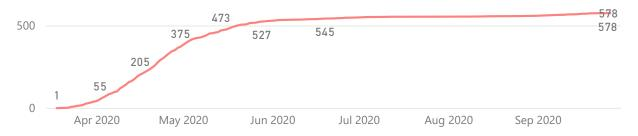
40

#### **COVID-19 Deaths by Local Government District**

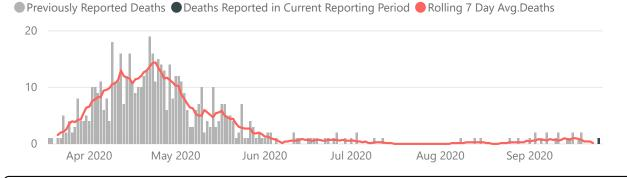


City, B... and N... and C... and N... and E... Coast ... Mour... Ulster City a... and O... Known

#### **Cumulative COVID-19 Deaths by Date of Death**



## Previously Reported Deaths and Deaths in Current Reporting Period by Date of Death



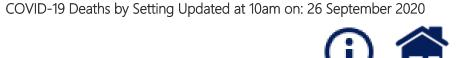
**Note 1:** Deaths in current reporting period include deaths which will have occurred in that period, along with deaths which have only been reported within that period. For example, A death may occur on Thursday 30th April but not be reported until Saturday 2nd May

Note 2: Current Reporting Period = 10:00 on 25 September 2020 - 10:00 on 26 September 2020

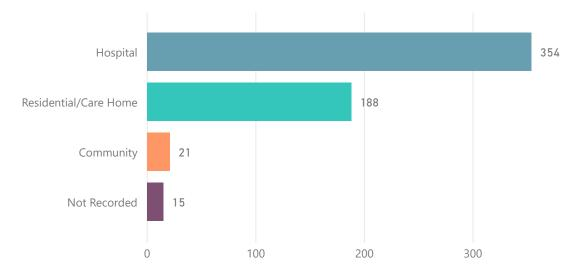


# An Roinn Sláinte COVID-19 Deaths by Setting

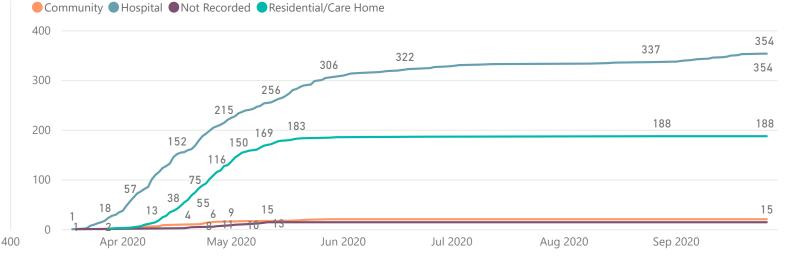
Männystrie O PoustieCurrent Reporting Period = 10:00 on 25 September 2020 - 10:00 on 26 September 2020



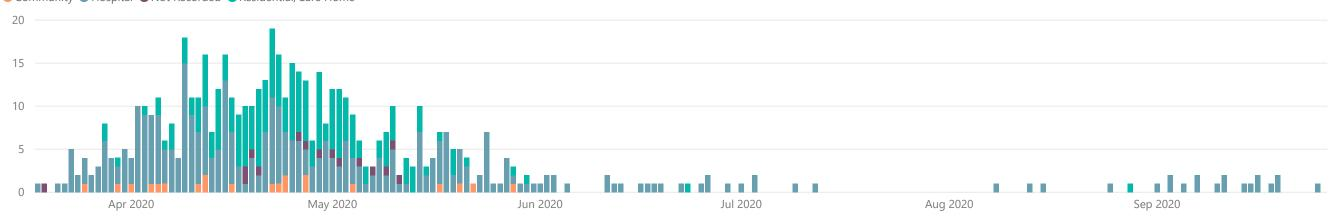
### **COVID-19 Deaths by Setting**



#### Cumulative COVID-19 Deaths by Date of Death and Setting



### **COVID-19 Daily Deaths by Date of Death and Setting**



**Note:** The Community setting includes deaths recorded as occuring in Community, Hospice and Other settings. Information displayed reflects deaths reported to the PHA up to the end of the current reporting period, and includes individuals who have had a positive test for COVID-19 and died within 28 days, whether or not COVID-19 was the cause of death. A broader picture on COVID-19 fatalities is provided in the weekly NISRA bulletin which details deaths across hospital and community settings. NISRA figures are derived from the formal process of death registration and may include cases where the doctor completing the death certificate diagnosed suspected cases of COVID-19.

#### ● Community ● Hospital ● Not Recorded ● Residential/Care Home



## An Roinn Sláinte

# Männystrie O Poustie Confirmed COVID-19 Admissions

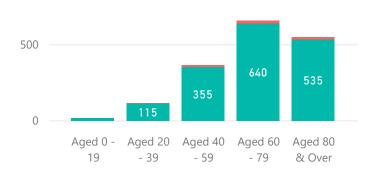
NOTE: Hospital Admissions include only confirmed COVID-19



# 1,727 Admissions 46 Inpatients

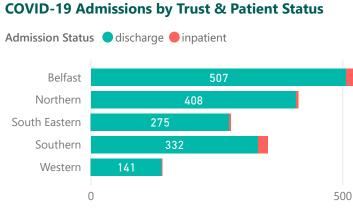
# COVID-19 Admissions by Age Group & Patient Status





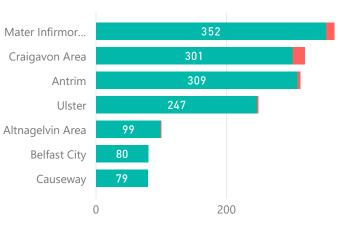
### Change in Admissions & Discharges by HSC Trust

HSC Trust	Admissions in Last 7 Days	Discharges in Last 7 Days	Admissions in Last 14 Days	Discharges in Last 14 Days
Belfast	17	11	25	21
Northern	2	3	6	5
South Eastern	2	0	3	1
Southern	6	7	16	17
Western	1	0	2	1
Total	28	21	52	45



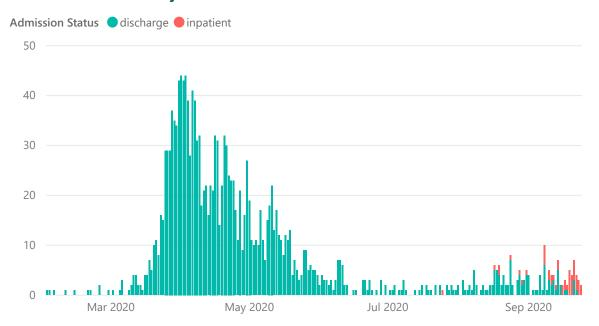
#### **COVID-19 Admissions by Hospital & Patient Status**

#### Admission Status • discharge • inpatient



400

## COVID-19 Admissions by Admission Date & Patient Status



#### **COVID-19 Admissions, Discharges & Inpatients at Midnight for the Last 7 Days**

Date	Admissions	Discharged	Inpa	tients
18 September 2020		1,701	1,645	40
19 September 2020		1,706	1,648	41
20 September 2020		1,710	1,648	45
21 September 2020		1,717	1,652	48
22 September 2020		1,722	1,654	51
23 September 2020		1,725	1,659	49
24 September 2020		1,727	1,663	46

**Note 1:** Discharges include: discharge under medical grounds, self-discharge or death **Note 2:** Admissions data is sourced from a live administrative system which is continually being amended and updated, as such previous days' admission data may be revised.

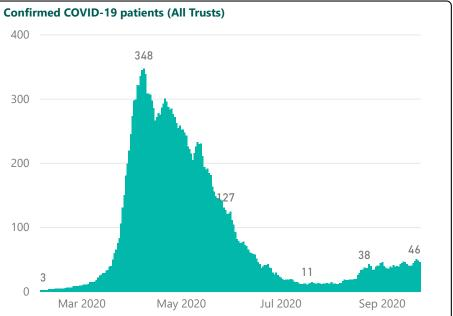
# Department of [ealth

# An Roinn Sláinte

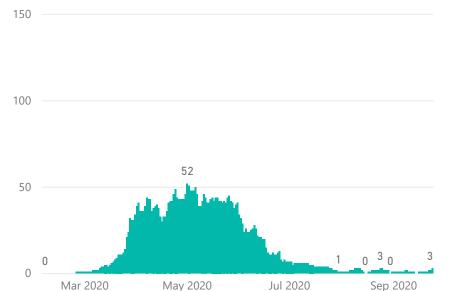
#### Confirmed COVID-19 Inpatients by HSC Trust Männystrie O Poustie

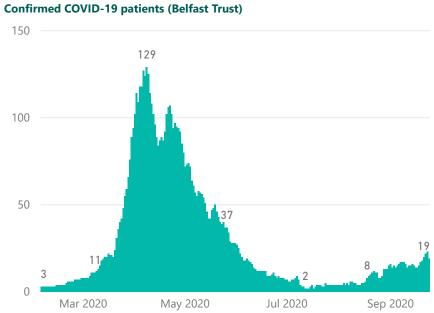
COVID-19 Admissions Updated at 12 midnight on: 24 September 2020





#### **Confirmed COVID-19 patients (South Eastern Trust)**

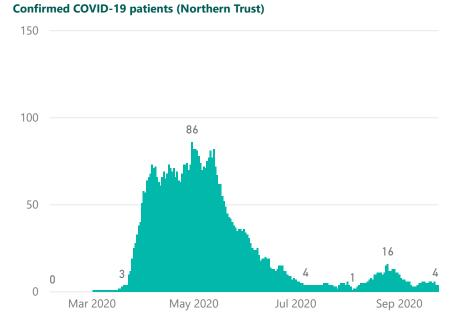




#### **Confirmed COVID-19 patients (Southern Trust)**

100

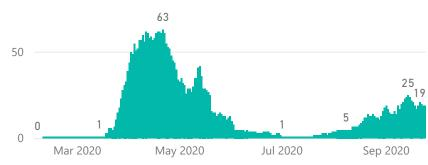


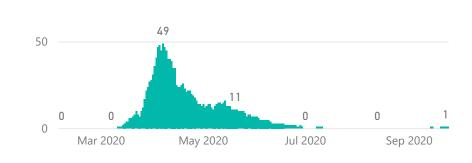


#### **Confirmed COVID-19 patients (Western Trust)**

100

150





COVID-19 Admissions Updated at 12 midnight on: 24 September 2020

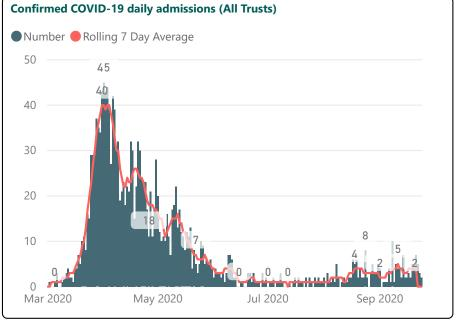


### An Roinn Sláinte

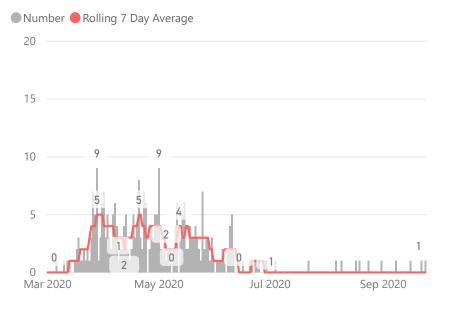
# Männystrie O Poustie Confirmed COVID-19 Daily Admissions by HSC Trust

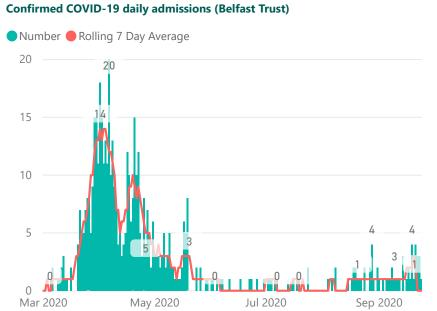
Breakdown of daily admissions with confirmed COVID-19





#### Confirmed COVID-19 daily admissions (South Eastern Trust)

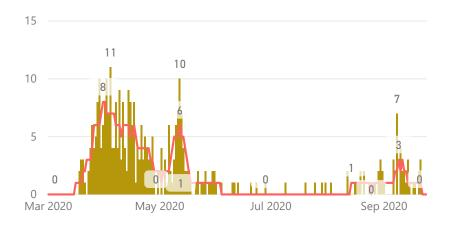




#### Confirmed COVID-19 daily admissions (Southern Trust)

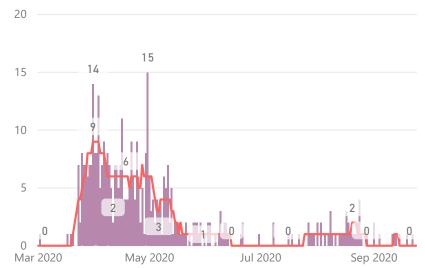
#### Number 🛑 Rolling 7 Day Average

20



#### Confirmed COVID-19 daily admissions (Northern Trust)

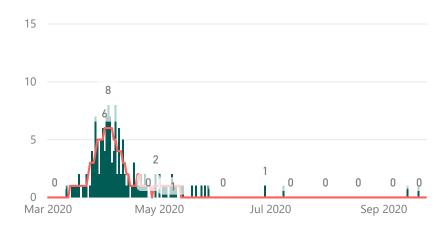
#### Number – Rolling 7 Day Average



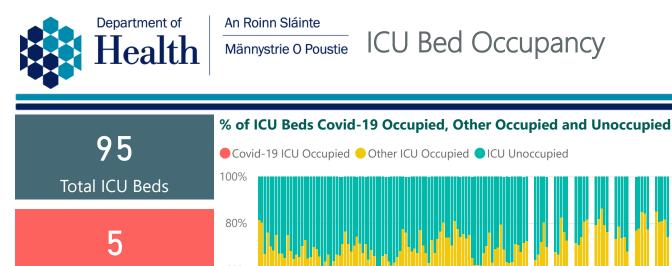
#### Confirmed COVID-19 daily admissions (Western Trust)

Number – Rolling 7 Day Average

20



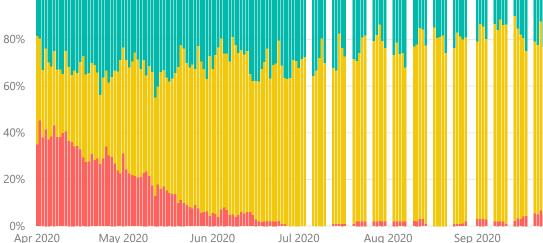




# ICU Covid Occupied

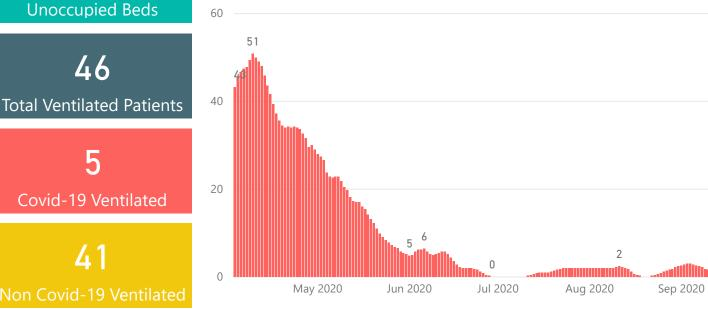




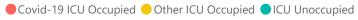


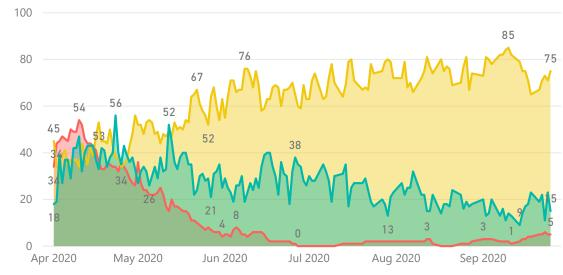
ICU Bed Occupancy

#### **Covid-19 ICU Bed Occupancy : 5 Day Rolling Average**



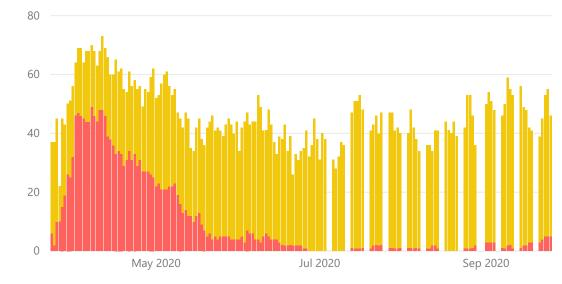
## Number of ICU Beds Covid-19 Occupied, Other Occupied and Unoccupied





### **Covid-19 Ventilated Patients and Other Ventilated Patients**

• Covid-19 Ventilated Patients • Other Ventilated Patients







3,672

Beds Available

85%

% Beds Occupied

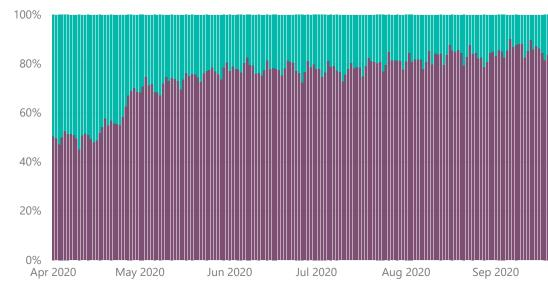
3,134

Total Occupied Beds

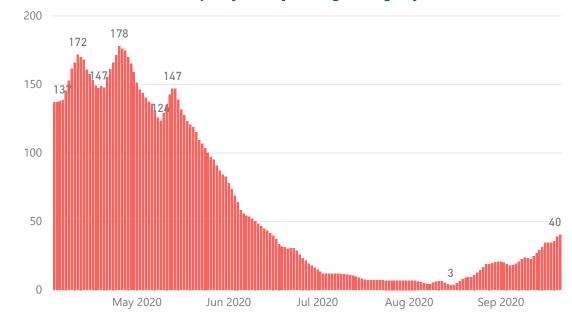
## An Roinn Sláinte

### General Beds Occupancy Männystrie O Poustie

**General Bed Occupancy - % Occupied and Unoccupied** Total Occupied Beds Unoccupied Beds



#### **Covid-19 General Bed Occupancy : 5 Day Rolling Average by Date**



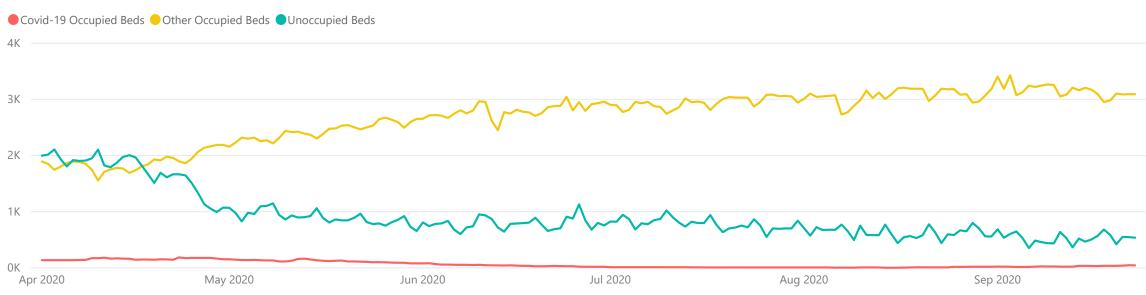
#### General Bed Occupancy - Covid-19 Occupied, Non Covid-19 Occupied and Unoccupied Beds

Covid-19 Occupied Beds

44

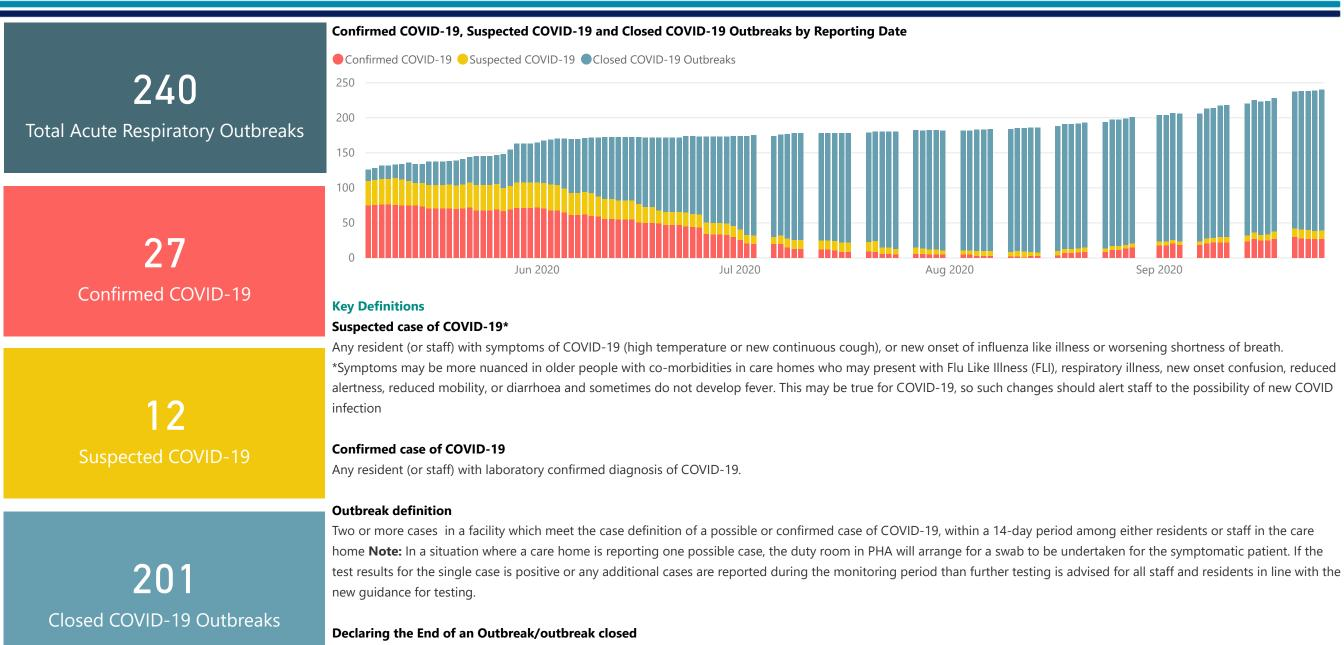
# 3,090

# 538 **Unoccupied Beds**



COVID-19 Care Home Outbreaks Updated at 9:30am on: 25 September 2020

# Â



**COVID-19** Care Home Outbreaks

Department of

ealth

An Roinn Sláinte

Männystrie O Poustie

An outbreak can be declared over when there are no new cases for 14 days after symptom onset of most recent case.





The chart below presents the cumulative number of confirmed cases of coronavirus (COVID-19) after the 100th case. The 100th case for all countries are aligned by calculating the first time the cumulative number of positive cases was greater than or equal to 100 and rounding down to exactly 100. Data is not available for China before their 500th case. Confirmed cases in Northern Ireland refers to individuals with a positive lab completed test.







The chart below presents the cumulative number of deaths after the 10th death, where the deceased has had a positive test for COVID-19 and died within 28 days, whether or not COVID-19 was the cause of death. The 10th death for all countries are aligned by calculating the first time the number of deaths was greater than or equal to 10 and rounding down to exactly 10.

1,000,000	Doubles Every 2 Doubles Every 3	Doubles Every	
	Days Days	Week	



The table below compares doubling times of **confirmed cases** in the last five days with the doubling time in the five days before; as well as the number of confirmed cases in the last five days with the number of confirmed cases in the five days before that. The 'change' column compares whether cases doubled **faster** or **slower** or remained about the same; or if countries reported **more** or **less** or about the same number of cases.

COVID-19 Doubling Case Rate (last 5 days)

The number of confirmed cases in Northern Ireland is doubling at a faster rate (37.9 days) over the last 5 days compared with the doubling rate in the 5 days before that (40.0 days). Confirmed cases in Northern Ireland refers to individuals with a positive lab completed test.

	Doub	ling Time (in Day	rs)	Confirmed Cases				
Country	Last 5 Days	5 Days Before That	Change	Last 5 Days	5 Days Before That	Change		
Northern Ireland	37.9	40.0	<b>↓</b> -2	893	775	<b>†</b> 118		
Ireland	79.2	82.0	+ -2.8	1,456	1,346	<b>†</b> 110		
United Kingdom	54.0	68.8	♦ -14.8	26,044	19,290	<b>↑</b> 6,754		
Italy	134.3	129.9	<b>1</b> 4.4	7,754	7,808	♦ -54		
China	6878.8	3838.7	<b>1</b> 3040.1	43	77	♦ -34		
Japan	150.9	97.5	<b>†</b> 53.4	1,828	2,748	♦ -920		
United States	113.7	107.6	<b>†</b> 6.1	209,539	214,467	<b>↓</b> -4,928		
Germany	114.1	95.7	<b>18.4</b>	8,414	9,710	♦ -1,296		
France	25.3	37.1	+ -11.8	68,675	41,744	<b>1</b> 26,931		
Spain	36.3	46.1	<b>↓</b> -9.8	64,169	46,310	<b>1</b> 7,859		
South Korea	167.6	134.6	<b>†</b> 33	480	584	♦ -104		

Source: Information & Analysis Directorate | Department of Health | Johns Hopkins CSSE

Data updated: <sup>1</sup> Friday 25 September 2020

Department of

lealth

An Roinn Sláinte

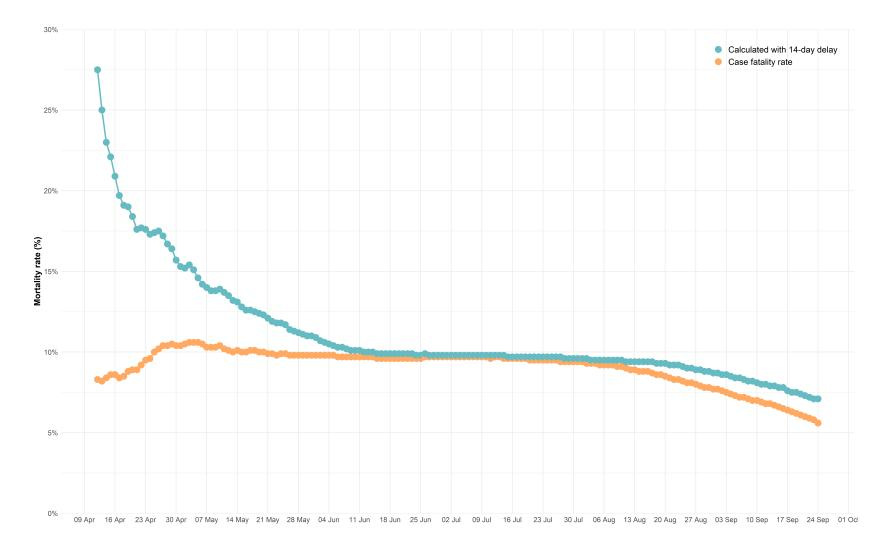
Männystrie O Poustie

Please note: a United Kingdom data includes Northern Ireland





Case fatality rates (CFR) are based on the number of deaths divided by the number of confirmed cases, however, this isn't representative of the actual death rate, as patients who die on any particular day were infected much earlier. In other words, current deaths belong to the same group of patients that were infected sometime in the past. The maximum incubation period for COVID-19 is assumed to be up to 14 days, therefore the chart below recalculates mortality by dividing the number of cumulative deaths at a specific date by the number of confirmed COVID-19 cases 14 days before.



# **TECHNICAL GUIDANCE ON LABORATORY TESTS**



COVID-19 cases are identified by taking specimens from people at testing centres across Northern Ireland and sending these specimens to laboratories to be tested. If the test is positive, this is a referred to as a Laboratory Completed Test. The information reported by DoH from 24th June 2020 refers to the number of laboratory completed tests for the SARS-COV2 virus carried out at (i) HSC Laboratories (Pillar 1) and (ii) National Initiative (Pillar 2) at 9am each day.

Prior to 24th June 2020 information on laboratory completed tests was only reported for the 4 HSC Trust laboratories listed below.

- Regional Virus Laboratory (Belfast);
- Antrim Testing Laboratory (commenced 23/03/2020);
- Craigavon Area Testing Laboratory (commenced 28/03/2020); and,
- Altnagelvin Area Testing Laboratory (commenced 03/04/2020).

Prior to testing commencing at Antrim, Craigavon Area and Altnagelvin, all laboratory completed tests for the SARS-COV2 virus in Northern Ireland were carried out by the Regional Virus Laboratory in Belfast.

### National Initiative

Alongside testing by HSC Trust laboratories, there is a programme of testing for the SARS-COV2 virus being carried out at National Testing Centres (mainly for Health Care / Key Workers) by appointment only. Information on laboratory completed tests for the National Initiative are available from 28th April 2020; although, we are waiting for additional data to be provided for the period 4th April - 28th April. Information refers to samples / specimens taken at regional testing centres (below), mobile testing units, and by patients in their own homes.

## **DATA PROVISION**

Data on laboratory completed tests completed and authorised by each HSC laboratory and the National Inititaive are refreshed in the Regional Data Warehouse at 4am each day and refer to the position at the end of the previous working day. DoH extract this information at 9am each day.

# DATA QUALITY

Quality assurance of this data is undertaken by the DoH using a combination of automated and semi-automated programmes, with manual checking both before and post processing. Data from each source are merged and duplicate reports are generated to identify any duplicate test records based on 'Specimen Number' (RVL) or 'Ascension Number' for other laboratories. Duplicate tests are then removed from the data at this stage.

Data quality issues around completeness of Health Care Number, Date of Birth, and Postcode have limited our ability to identify both duplicate tests and individuals tested. However, this has improved over recent weeks and the information from the start of February 2020 is refreshed each day to take account of this.

It is also important to note that the information being reported by the DoH are derived from data extracts of LIVE Laboratory systems, and may therefore be revised or updated in subsequent data extracts. These revisions may improve issues around the completeness of the recording of the key variables above, but they may also provide information on additional tests for an individual that produced a positive laboratory

# **TECHNICAL GUIDANCE ON COVID-19 DEATHS**



Death extracts are provided daily to the DOH detailing the count of deaths reported to the PHA where the deceased has had a positive test for COVID-19 and died within 28 days, whether or not COVID-19 was the cause of death. PHA sources include reports by healthcare workers (e.g. HSC Trusts, GPs) and information from local laboratory reports. Local Government Districts are defined by the deceased's residential setting. Interpretation of the figures should take into account that totals by date of death, particularly for recent prior days, are likely to be updated in future releases.

## **DATA QUALITY**

Data is refreshed each day to include any deaths that have been reported during the current reporting period (from 10.00 am one day previous until 10.00 am on the day of reporting). Deaths submitted by HSC Trusts after 10.00am will be reported in the Daily COVID report for the following day. There may also be deaths reported to the PHA a number of days after the death occurred. Data will be refreshed and revisions to previous reported figures by date of death will be provided in the latest report.

## **DATA REPORTED**

Data is reported in the following ways:

- · Total number of deaths reported up to the end of the current reporting period
- · Total number of deaths reported in the current reporting period
- Total number of deaths reported up to the end of the current reporting period, split by Local Government District (LGD)
- · Total number of deaths reported up to the end of the current reporting period, split by Gender
- Total number of deaths reported up to the end of the current reporting period, split by Age Group
- · Daily updated counts of deaths reported split by date of death

# **TECHNICAL GUIDANCE ON COVID-19 ADMISSIONS**



The Patient Administrative System (PAS) is a patient level administrative data source that provides information on patient care delivered by health and social care hospitals in Northern Ireland. Data from PAS are routinely uploaded to the Regional Data Warehouse, which is managed by the Business Service Organisation (BSO).

## **DATA QUALITY**

A daily download is taken at 08:30 from the Admissions and Discharges universe of the Regional Data Warehouse reflecting admissions as of midnight prior to the download date. Patients admitted with confirmed COVID-19 are identified using the specific Method of Admission Code (CC) or Specialty Code (COVC). Method of Admission codes are only used for non-elective patients only.

Information is constantly being revised as records are updated by HSC Trusts and therefore figures for historical dates may change. When technical issues arise or errors in the data are discovered, the HSCB email to inform DOH.

## **ADMISSIONS / DISCHARGES**

A patient may be admitted more than once, for example:

- · Admitted on two or more separate occasions
- Admitted to hospital A within one HSC Trust and later transferred and admitted to hospital B *in a different HSC Trust*. The admission to hospital B will be recorded as a new admission.

Consequently, patients may also be discharged more than once and these discharges will be included in the discharge total.

## **INTERNAL TRANSFERS**

If a patient confirmed COVID-19 is transferred between hospitals within the same HSC Trust they are admitted using the CC Method of Admission Code. The Method of Discharge is recorded as ID – Internal Discharge.

The Belfast Trust identifies confirmeded COVID-19 patients by using the specialty code (COVC). Any internal transfers will be admitted using the IA Method of Admission Code.

Internal transfers are not counted as new admissions and only the first admission record will be counted for these patients.

## **INPATIENTS / HOSPITALISATIONS**

Number of people currently in hospital with confirmed COVID-19 at midnight, taking into account new admissions and subtracting deaths and discharges.

# **TECHNICAL GUIDANCE ON BED CAPACITY**



The Department sources data on Intensive Care Units from the CCANI network each day. CCaNNI provide the data to the Department as excel spreadsheets, providing the ICU and ventilation position for each Intensive Care Unit as of the morning of reporting. The ICU capacity presented includes additional surge capacity available on the day of reporting. The spreadsheets includes for each Unit (including Paediatric and Cardiac ICU):

- the number of available ICU beds;
- the number of beds occupied by Covid-19 confirmed patients;
- the number of beds occupied by Covid-19 suspected patients; and
- the total number of beds occupied.

The Department sources data on General Beds Occupancy from the Health and Social Care Board (HSCB) each day. Trusts are required to submit information on the number of beds occupied, available and closed within each of their hospital sites to the HSCB at 10.30am each morning to reflect data from the previous day. Within this return, Trusts provide the total bed complement of the hospital site, the number of beds closed, the number occupied by confirmed Covid-19 patients, suspected covid-19 patients, the total number occupied and the number of beds still available.

# **DATA QUALITY**

Quality assurance of this data is undertaken by the DoH using a combination of automated and semi-automated programmes, with manual checking both before and post processing. When occupancy data is received into the Department, a member of staff checks that the figures presented in both files appear complete. Any discrepancies are raised with the data supplier to seek clarification or revision. Data files are then appended to relevant 'master' files which contain a record of previous returns. Sense checks are undertaken to ensure internal consistency and clarification is sought from the supplier if data looks missing or erroneous. Data for ICU is reported based on the date that the CCaNNI network collated the information and data for general beds is based on the occupancy position on the day prior to reporting.

Given that the information is collated from teams in each Trust responsible for the management of ICU beds, it is believed to be an accurate reflection of ICU capacity on any given day. It presents a static picture at a point in time and is not revised retrospectively unless an error is discovered in the data or a change to the methodology used to produce the information is required. Any such changes will be alerted to users.

General beds occupancy is derived from a live Patient Administration System and is subject to revision as patient records are updated. Data provided by HSCB is re-run for three consecutive days for each day of reporting to capture any updates to the Patient Administration System, however the data presented within this Dashboard is based on the initial run date of the data and therefore doesn't include updates made to PAS on subsequent days.

Both data sources are considered to be management information and are therefore provisional and subject to revision.

# DATA REPORTING

Information provided by the CCaNNI network and HSCB enables the Department to report on the number of patients occupying ICU and general beds each day, how many patients are ventilated, how many of these patients have suspected or confirmed Covid-19 and how many beds are still available across the region. Charts are presented to show the daily occupancy levels as well as 5 day rolling averages which help to smooth the variations in daily data. From Wednesday 24th lune onwards all general and ICU beds data displayed on this dashboard refer to confirmed covid-19 patients only. Prior to 13th April 2020, ventilator

# **DASHBOARD UPDATES**



## DATE ANNOUNCED CHANGE TO DASHBOARD

08 May 2020	From 8th May Admissions and Inpatient numbers will be broken down into confirmed and suspected COVID-19 cases.
11 May 2020	From 11th May additional charts on a rolling 5 day average occupancy rate in G&A / ICU Beds are now available.
13 May 2020	From 13th May, information on the rate of positive lab completed tests per 100,000 population has been included.
28 May 2020	From 28th May information on COVID-19 death settings and historical trend analysis of COVID-19 care home outbreaks have been added to the dashboard.
01 June 2020	From 1st June, additional pages have been added for COVID-19 testing trend analysis (7 day rolling average of positive tests & percentage of all tests identified as positive) and additional information on COVID-19 admissions. Ongoing validation of admissions data has resulted in revised figures being published from 1st June.
09 June 2020	From 10th June 2020 data on suspected COVID-19 patient admissions and inpatients will be removed from the dashboard and reporting will focus on confirmed cases only.
12 June 2020	From 15th June 2020, information will be presented on the numbers of ventilated COVID / Non-COVID patients. We will also include a breakdown of COVID / Non COVID general bed occupancy.
23 June 2020	From 25th June all beds and ventilation data will focus on confirmed COVID-19 cases only.
23 June 2020	From 26th June reporting will commence on the outcomes of laboratory completed tests at National Testing Centres.
26 June 2020	Change to Reporting Frequency-From week commencing 29th June the COVID-19 dashboard will no longer be updated at weekends.
06 July 2020	From 6th July a page detailing deaths reported on the Saturday and Sunday of each weekend will be added. This will be updated each Monday on the dashboard.
26 August 2020	From 26th August information on admissions and discharges within the last 7 and 14 days has been added to page 10 of the dashboard.
03 September 2020	From 2nd September an additional page was added on laboratory completed tests by LGD during the most recent and previous 7 days, and a breakdown of positive tests by age group and LGD.

# **Pre-Release Access List:**

# COVID-19 Statistical Dashboard

For this statistical publication the following Department of Health officials may receive up to 24 hour pre-release access to the data (statistical staff producing this release are not included):

- Minister
- Special Adviser to the Minister
- Permanent Secretary
- Chief Medical Officer
- Chief Nursing Officer
- Deputy Secretary (2)
- Director of Communications
- Director of COVID-19 Response
- Deputy Chief Medical Officer