

### WEEKLY PUBLICATION OF THE LIVESTOCK AND MEAT COMMISSION

Saturday 02 December 2023

Issue No. 2797

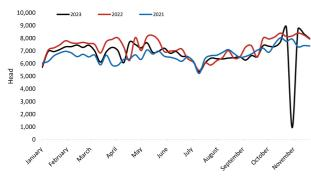
# **DEADWEIGHT CATTLE TRADE**

NI FACTORY BASE QUOTES FOR CATTLE							
(P/KG DW)	This Week 27/11/23	Next Week 04/12/23					
Prime							
U-3	440 - 448p	440 - 448p					
R-3	434 - 442p	434 - 442p					
0+3	428 - 436p	428 - 436p					
P+3	372 - 380p	372 - 380p					
Cows							
0+3	298 - 320p	298 - 320p					

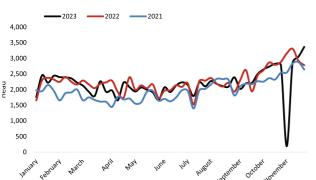
Cow quotes vary depending on weight and grade. Pricing policies vary from plant to plant. Producers are advised to check pricing policies before presenting cattle for slaughter.

### Prime Cattle Throughput to date 2021-2023

Source: DAERA



Cow Throughput to date 2021-2023 Source: DAERA



### DEADWEIGHT SHEEP TRADE

NI SHEEP BASE QUOTES						
(P/Kg DW)	This Week 27/11/23	Next Week 04/12/23				
R3 Lambs up to 22kg	530 - 545p	535 - 545p				

REPORTED SHEEP PRICES							
(P/KG)	W/E 11/11/23	W/E 18/11/23	W/E 25/11/23				
NI L/W Lambs	472.5	479.2	475.3				
NI D/W Lambs	525.0	528.7	533.7				
GB D/W Lambs*	577.9	589.9	588.7				
ROI D/W	553.1	559.9	562.6				

Pricing policies vary from plant to plant.

\*Changes to GB deadweight lamb price reporting methodology came into effect on November 25th, refer to AHDB's website for more information.

#### Information supplied by LMC / DAERA/ AHDB/ DAFM

LMC does not guarantee the accuracy or completeness of any third party information provided in this publication. LMC hereby disclaims any responsibility for error, omission or inaccuracy in the information, misinterpretation or any other loss, disappointment, negligence or damage caused by reliance on third party information. Not for further publication or distribution without prior permission from LMC

REPORTED NI CATTLE PRICES - P/KG								
W/E 25/11/2	:3	Steers	Heifers			Young Bulls		
U3		467.8	Z	467.2		456.3		
R3		463.1		463.0		442.5		
0+3		458.4		154.8		431.3		
Prices exclud	le AA, HER	and Organi	c catt	le				
REPORTED COW PRICES NI - P/KG								
W/E		We	ight	Bands				
25/11/23	<220kg	220-25	Okg	250-280	)kg	>280kg		

20/11/20	<220kg	220-250kg	250-280kg	>280kg
P1	199.3	218.4	226.3	243.7
P2	221.4	254.8	269.8	287.1
P3	220.6	266.5	288.2	295.3
03	239.7	282.6	311.1	312.7
04	262.0	-	341.7	315.7
R3	_	_	-	334.6

#### Deadweight Cattle Trade

Base quotes from the major NI processing plants for in spec U-3 grade prime cattle started last week in the region of 440-448p/kg and base quotes for in spec 0+3 grade cows ranged from 298-320p/kg. Base quotes for prime cattle and cows to remain at the same price ranges going into next week.

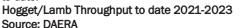
Cattle throughput continued at steady levels with 7,980 prime cattle and 3,364 cows processed in local plants last week. A total of 26,003 prime cattle and 9,452 cows were processed in NI during the month of November. Last week, 225 prime cattle and 154 cows were imported from ROI while on the other hand, 5 prime cattle and 25 cows were exported to ROI from NI.

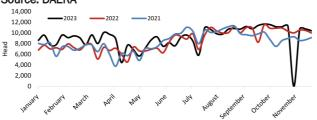
Improvements were reported in NI across the majority of cattle prices last week with R3 steers up 2.2p/kg to 464.8p/kg, R3 heifers up 0.3p/kg to 463.3p/kg and 03 cows up 0.9p/kg to 311.5p/kg. However, there was a decline reported for R3 young bulls which were back 3.6p/kg to 442.3p/kg last week.

For the third consecutive week, the deadweight cattle trade in ROI strengthened in sterling terms. R3 steers and heifers were both up an equivalent 4.9p/kg, while R3 young bulls increased by 3.4p/kg. Last week in ROI, O3 cows were up 5.3p/kg to 336.6p/kg, 25.1p/kg above the price paid for an average O3 cow in NI and 11.1p/kg above that paid on average in GB. Across the water in GB, R3 steers were back 0.7p/kg R3 heifers decreased by 1p/kg, and O3 grading cows increased by 2.6p/kg last week.

#### Deadweight Sheep Trade

Base quotes for R3 grading lambs were in the region of 530-545p/kg last week, with base quotes of 535-545p/kg expected early next week. The NI deadweight sheep price was up 5p/kg last week to 533.7p/kg. The deadweight sheep price also reported an increase in ROI last week of 2.7p/kg to 562.6p/kg. Meanwhile, the deadweight sheep price in GB declined by 1.2p/kg. A total of 10,381 lambs passed through the NI plants last week, bringing lamb throughput for November 2023 to 31,776 lambs, back 9,103 head from the same month last year. Lambs exported to ROI for direct slaughter totalled 8,195 last week, closing the month of November with a total of 30,391, the largest monthly lamb exports to ROI for direct slaughter this year to date.





LAST	WEE	K'S DE/	ADWE	IGHT C	ATTLE	PRICES	S (UK /	' ROI)
	//E L1/23	Northern Ireland	Rep of Ireland	Scotland	Northern England	Midlands & Wales	Southern England	GB
	U3	467.3	421.0	500.6	491.7	490.9	490.8	494.6
	R3	464.8	413.4	498.1	490.1	486.3	485.7	489.0
Steers	R4	463.1	413.9	500.7	493.8	479.3	486.7	493.9
	03	452.8	402.3	477.4	478.6	468.6	466.8	472.2
	AVG	453.7	-	495.1	484.4	473.4	473.8	481.6
	U3	467.0	427.2	505.7	492.6	496.7	495.3	497.7
	R3	463.3	417.6	496.9	487.9	486.5	482.4	487.0
Heifers	R4	460.3	418.9	498.9	491.7	484.6	483.5	492.3
	03	452.5	412.1	485.3	467.5	462.0	460.2	464.4
	AVG	454.0	-	496.3	480.2	468.8	466.8	477.7
	U3	453.8	413.2	490.0	477.5	479.8	492.0	483.2
Young	R3	442.3	406.1	488.7	479.4	474.2	481.5	479.7
Bulls	03	432.3	391.6	455.8	451.4	444.0	456.0	449.8
	AVG	433.7	-	473.5	468.7	455.4	459.0	463.0
	e Cattle Reported	6,551	-	5,569	6,777	7,189	4,975	24,510
	03	311.5	336.6	338.4	326.7	323.7	320.6	325.5
	04	316.1	336.4	343.9	329.3	326.1	322.8	328.6
Cows	P2	273.9	292.3	294.9	285.9	281.1	276.8	281.3
	P3	291.6	316.5	301.1	307.9	297.6	296.1	298.5
	AVG	271.0	-	334.1	302.6	285.7	275.5	291.8

Notes: (i) Prices are p/kg Sterling-ROI prices converted at 1 euro=87.15p Stg (ii) Shading indicates a lower price than the previous week. (iii) AVG is the average of all grades in the category, not just those listed

# LIVEWEIGHT CATTLE TRADE

LATEST LIVEWEIGHT CATTLE MART PRICES NI							
W/E	<b>1</b> st	QUALI	TY	2nc	ITY		
25/11/23	From	То	Avg	From	То	Avg	
Finished Cattle (p/kg)							
Steers	255	296	278	200	254	230	
Friesians	212	225	215	170	210	195	
Heifers	240	288	260	200	239	220	
Beef Cows	204	242	217	145	203	170	
Dairy Cows	127	188	140	60	126	90	
Store Cattle (p/kg)							
Bullocks up to 400kg	300	459	330	220	299	260	
Bullocks 400kg - 500kg	250	314	275	200	249	220	
Bullocks over 500kg	245	285	260	185	244	210	
Heifers up to 450kg	300	588	325	230	299	255	
Heifers over 450kg	240	306	275	178	239	205	
Dropped Calves (£/head)							
Continental Bulls	340	495	400	215	335	270	
Continental Heifers	300	480	370	150	295	215	
Friesian Bulls	115	330	180	60	110	95	
Holstein Bulls	65	160	90	30	60	45	

### LIVEWEIGHT SHEEP TRADE

### LATEST SHEEP MARTS (P/KG LW)

From: 2		Lan	nbs		
To: 30/11/23		No	From	То	Avg
Saturday	Omagh	955	427	525	-
	Swatragh	920	446	530	-
Monday	Kilrea	1250	482	510	-
	Markethill	840	460	491	-
Tuesday	Saintfield	840	480	530	-
	Rathfriland	500	478	512	489
Wednesday	Ballymena	2401	470	514	480
	Enniskillen	502	480	518	-

Contact LMC T: 028 9263 3000 E: bulletin@Imcni.com W: www.Imcni.com Information

FQAS helpline: 028 9263 3024 Answerphone: 028 9263 3011