



Provisional statistics

Statistical bulletin

Weekly Deaths in Northern Ireland Death Registration Statistics including Covid-19 by Date of Death

Week ending 13th August 2021 (Week 32)

Summary

- This bulletin provides details on the provisional number of deaths registered in Northern Ireland during the week 7th August to 13th August 2021 (referred to as week 32).
- Provisional estimates show that in week 32 of 2021, there were a more deaths (+60) registered in Northern Ireland (section 1) to that typically registered in the same week in recent years.
- Overall, 3,100 Covid-19 related deaths had occurred (section 2) in Northern Ireland by 13th August,
 34 of which occurred in the week ending 13th August.
- The 7-day moving average has shown a recent increase following the general downwards trend since the peak number of Covid-19 related deaths on 17th January 2021.

Contents

Summary
Section 1: Deaths by Date of Registration
Key Points – Date of Registration
Background
Latest death registration statistics
Table 1: All Deaths registered ¹ weekly in Northern Ireland from week 1 of 2021 to 13 th August 2021 ^P
Table 2: Covid-19 deaths registered 1 weekly in Northern Ireland from week 1 of 2021 to 13^{th} August 2021^{p} .
Figure 2: Weekly number of deaths registered above or below previous 5-year average* from the start of the pandemic in Northern Ireland
Deaths registered by sex
Figure 3: All deaths and Covid-19 related deaths registered by sex from 19th March 2020 to 13th August 2021
Deaths registered by age-group
Figure 4: All deaths and Covid-19 related deaths registered by age-group from 19 th March 2020 to 13 th August 2021
August 2021
August 2021 Deaths registered by Local Government District
August 2021
August 2021 Deaths registered by Local Government District
August 2021
August 2021
August 2021 Deaths registered by Local Government District 10 Table 3: All deaths and Covid-19 related deaths registered by LGD from 19 th March 2020 to 13 th August 2021 1 Section 2: Covid-19 Related Deaths by Date of Death 1 Key Points –Covid-19 related deaths based on date of death ¹ 1 Covid-19 deaths occurring by place of death 1 Covid-19 related deaths of care home residents by place of death. 1
August 2021 Deaths registered by Local Government District 10 Table 3: All deaths and Covid-19 related deaths registered by LGD from 19th March 2020 to 13th August 2021 1 Section 2: Covid-19 Related Deaths by Date of Death 1 Key Points –Covid-19 related deaths based on date of death ¹ 1 Covid-19 related deaths based on date of death ¹ 1 Double 19 related deaths based on date of death ¹ 1 Differences between NISRA's death registration statistics and the Department of Health's daily statistics1

Section 1: Deaths by Date of Registration

In week 32 of 2021, there were more deaths registered in Northern Ireland than there have typically been in the same week in recent years.

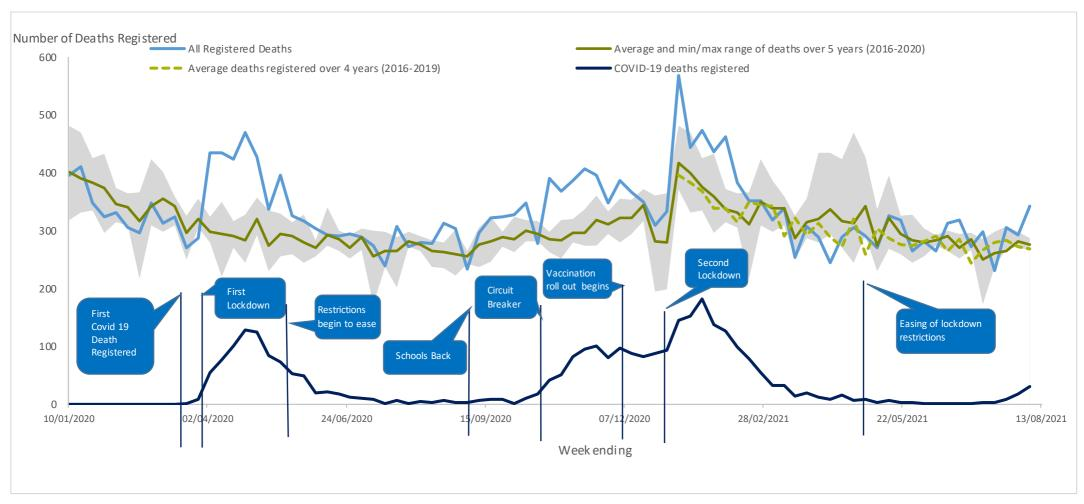


Figure 1: Weekly number of deaths registered in Northern Ireland

Note: The average over 5 years shown in the chart relate to 2015-2019 for all data points up to 1st January 2021, and to 2016-2020 thereafter. The dotted line shows the average over 4 years relating to 2016-2019 for all data points from the 2nd January onwards to remove the impact of the pandemic which is included within the standard 5 year average.

Key Points – Date of Registration

- The provisional number of total deaths registered in Northern Ireland in the week ending 13th August 2021 (week 32) was 331, 11 less than the previous week (342) and 60 more than the 2016-2020 5 year average (271) (Table 1).
- Forty deaths mentioning Covid-19 on the death certificate were <u>registered</u> in week 32 of 2021, accounting for 12.1% of all deaths registered in that week and the largest number of Covid-19 related deaths registered in one week since the week ending 26th February (55). The total number of Covid-19 related deaths <u>registered</u> from the start of the pandemic was 3,086 by 13th August 2021.
- From the start of the pandemic (from the first Covid-19 related death being registered on 19th March 2020) to 13th August 2021, males and females accounted for equal proportions of all deaths registered (males: 50.1%, females: 49.9%) and similar proportion of Covid-19 related deaths registered (males: 51.5%; female 48.5%). (Figure 3).
- Since the beginning of the pandemic to 13th August 2021, the 75 years and over age-group accounted for almost two-thirds (64.8%) of all deaths and three-quarters (75.6%) of Covid-19 related deaths (Figure 4).
- Over the period of the pandemic, Armagh City, Banbridge & Craigavon and Mid-Ulster Local Government Districts have had higher proportions of Covid-19 related deaths (12.1% and 8.3% respectively) compared with their share of all deaths in Northern Ireland (10.3% and 6.5% respectively).

Background

Deaths occurring in Northern Irel and are registered on the Northern Ireland General Register Office's Registration System (NIROS). Daily extracts of registration records from NIROS are processed by the NISRA Vital Statistics Unit. Provisional data on deaths registered in each week (ending on a Friday) are compiled at the end of the following week*.

Cause of death coding to the <u>ICD-10 classification</u> is carried out by the Office for National Statistics (ONS) on NISRA's behalf on a quarterly basis. This means that quarterly statistics are the first output to report deaths according to underlying cause. These statistics are currently available up to Quarter 1 2021. The statistics for Quarter 2 2021 are due to be published on 26th August 2021.

To meet user needs, NISRA publishes timely but provisional counts of death registrations in Northern Ireland in the weekly deaths provisional dataset. Weekly totals are presented alongside a 5-year weekly average as well as the lowest and highest number of deaths for the same week over the last five years. To allow time for registration and processing, these figures are published seven days after the week ends. The report continues to be supplemented with information on the number of Covid-19 deaths (where Covid-19 or suspected Covid-19 was mentioned anywhere on the death certificate, including in combination with other health conditions). Based on user feedback, the inclusion of respiratory deaths analysis was removed from the bulletin in 2021, however the number of deaths registered with a mention of a respiratory condition and/or Covid-19 is available from Table 1 in the accompanying s preadsheet.

Provisional Data

Data provided in this bulletin are provisional and subject to change. There may, therefore, be discrepancies with data previously published in light of reviews of individual cases which impact on recorded cause of death.

Impact of Covid-19 on 5-year average comparisons

Excess deaths are calculated by comparing the current year to the five-year average from previous years. This is based on the number of death registrations recorded for each corresponding week in the previous five years. Usually, the previous five years are used to compare against the most recent year to assist understanding of excess deaths, thus in 2020, excess deaths were measured by comparing the 2020 figure against the average for 2015-2019. For 2021 the comparative years are 2016-2020, however, an additional four-year average of 2016-2019 has been added to directly compare the excess deaths without the impact of the pandemic. For users wishing to keep the comparator year constant in order to analyse the full effect of the pandemic, 2021 excess deaths compared to 2015-2019 averages are given in associated spreadsheets.

Data over Public Holidays

The number of deaths registered in 2020 Weeks 11, 14, 15, 16, 18, 19, 21, 22, 28, 29, 35, 36, 51 and 52, and 2021 Weeks 1, 11, 14 and 15, 18, 19, 22 and 28 were affected by the public holidays at St Patrick's Day, Easter, early and late May, July, August, Christmas and New Year Bank Holidays. Registrations for weeks following a bank holiday may be higher than normal as registrars deal with backlogs from the previous weeks. Care should therefore be taken in interpreting weekly data around the occurrence of bank holidays as it may not give a reliable indication of the trend.

Background Changes to the death certification and registration process during the Covid-19 pandemic

During the Covid-19 pandemic, a number of changes have been made to the usual process of certifying and registering a death which have been enabled by the Coronavirus Act 2020. More detail is available from the <u>Department of Health website</u>. This includes guidance to medical practitioners on how to complete the Medical Certificate of Cause of Death (MCCD) in Covid-19 related cases. It also provides information on who can complete the MCCD, upon which these weekly statistics are based.

The process by which an informant registers a death has also been adapted. Usual practice is that the informant attends their local Registration Office to register a death, bringing the MCCD with them. During the pandemic, the MCCD can be sent to the General Register Office (GRO) electronically, directly from the hospital or General Practitioner certifying the death. Information required from the informant can be provided to GRO by telephone and no signature is required from the informant.

* Bank Holidays or system unavailability could affect the number of registrations made within certain weeks.

Latest death registration statistics

Table 1 shows that the provisional number of deaths registered in Northern Ireland in the week ending 13th August 2021 (week 32) was 331; 11 less (3.2%) than in week 31 (342), and 60 more than the 5-year average for corresponding weeks in 2016-2020 (271).

Registration	Weekending	Total number of deaths registered in	corresponding	number of deaths ³ registered		Number of excess deaths registered in the year to date above the 2016 to 2020 five
week	on Friday	week in 2021	2016 to 2020	2020	to 2020	year average
1	08 Jan 2021	568	417	371	481	151
2	15 Jan 2021	443	399	332	470	44
3	22 Jan 2021	474	375	335	426	99
4	29 Jan 2021	437	359	296	433	78
5	05 Feb 2021	462	337	314	371	125
6	12 Feb 2021	382	332	306	364	50
7	19 Feb 2021	352	311	217	366	41
8	26 Feb 2021	351	349	310	423	2
9	05 Mar 2021	319	338	298	387	-19
10	12 Mar 2021	339	338	309	359	1
11	19 Mar 2021	253	287	251	326	-34
12	26 Mar 2021	307	315	287	356	-8
13	02 Apr 2021	288	320	280	434	-32
14	09 Apr 2021	245	337	295	435	-92
15	16 Apr 2021	289	316	270	424	-27
16	23 Apr 2021	305	312	245	470	-7
17	30 Apr 2021	291	342	292	427	-51
18	07 May 2021	270	274	230	336	-4
19	14 May 2021	326	323	268	396	3
20	21 May 2021	319	295	259	325	24
21	28 May 2021	265	284	245	328	-19
22	4 June 2021	282	280	256	304	2
23	11 June 2021	265	284	275	293	-19
24	18 June 2021	313	290	265	300	23
25	25 June 2021	319	271	252	295	48
26	2 July 2021	272	285	266	296	-13
27	9 July 2021	298	250	172	286	48
28	16 July 2021	231	262	237	298	-31
29	23 July 2021	306	285	269	307	21
30	30 July 2021	293	282	273	298	11
31	06 August 2021	342	273	264	287	69
32	13 August 2021	331	271	238	284	60
	2021 TOTAL	10,537	9,994			543

Table 1: All Deaths registered¹ weekly in Northern Ireland from week 1 of 2021 to 13th August 2021^P

Note: Data for previous years are available from the <u>Historical Weekly Deaths tables</u>.

P Weekly published data are provisional.

1 These data are based on registration dates of deaths, not occurrences. The majority of deaths are registered within five days in Northern Ireland.

2 The 5-year average is not a whole number so comparisons with 2021 week-on-week can vary by up to one death due to rounding.

3 In green, where total weekly deaths are less than the five year weekly minimum.

4 In blue, where total weekly deaths have exceeded the five year weekly maximum.

Table 2 shows that the total number of death registrations mentioning Covid-19 on the death certificate in week 32 was 40, the largest number of Covid-19 related deaths registered in one week since the week ending 26th February (55). This equates to 12.1% of all deaths registered in week 32. Since the beginning of the pandemic, 3,086 Covid-19 related deaths have been registered, which equates to 12.6% of all deaths registered since 19th March 2020.

Registration Week	Week ending on Friday	Total number of deaths registered in week	Covid 19 ² deaths registered in week	Proportion of deaths related to COVID as percentage
1	08 Jan 2021	568	145	25.5
2	15 Jan 2021	443	153	34.5
3	22 Jan 2021	474	182	38.4
4	29 Jan 2021	437	137	31.4
5	05 Feb 2021	462	126	27.3
6	12 Feb 2021	382	99	25.9
7	19 Feb 2021	352	78	22.2
8	26 Feb 2021	351	55	15.7
9	05 Mar 2021	319	33	10.3
10	12 Mar 2021	339	32	9.4
11	19 Mar 2021	253	15	5.9
12	26 Mar 2021	307	19	6.2
13	02 Apr 2021	288	12	4.2
14	09 Apr 2021	245	9	3.7
15	16 Apr 2021	289	16	5.5
16	23 Apr 2021	305	7	2.3
17	30 Apr 2021	291	8	2.7
18	07 May 2021	270	3	1.1
19	14 May 2021	326	7	2.1
20	21 May 2021	319	4	1.3
21	28 May 2021	265	3	1.1
22	4 June 2021	282	2	0.7
23	11 June 2021	265	2	0.8
24	18 June 2021	313	1	0.3
25	25 June 2021	319	2	0.6
26	2 July 2021	272	1	0.4
27	9 July 2021	298	3	1.0
28	16 July 2021	231	3	1.3
29	23 July 2021	306	9	2.9
30	30 July 2021	293	18	6.1
31	06 August 2021	342	31	9.1
32	13 August 2021	331	40	12.1
	2021 TOTAL	10,537	1,255	11.9
	TOTAL since Pandemic ⁴	24,399	3,086	12.6

Table 2: Covid-19 deaths registered¹ weekly in Northern Ireland from week 1 of 2021 to 13th August 2021^P

Note: Data for previous years are available from the <u>Historical Weekly Deaths tables</u>

^P Weekly published data are provisional.

¹These data are based on registrations of deaths, not occurrences. The majority of deaths are registered within five days in Northern Ireland.

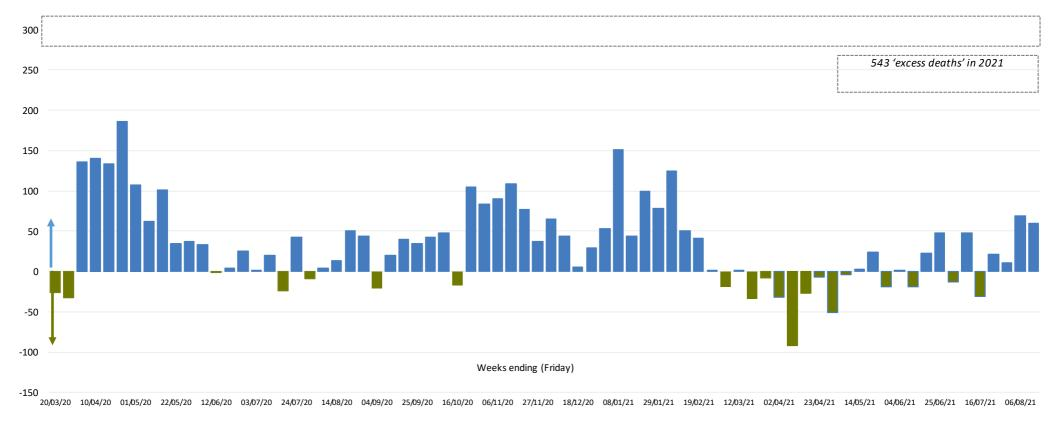
² Covid-19 deaths include any death where Coronavirus or Covid-19 (suspected or confirmed) was mentioned anywhere on the death certificate.

³ Figures may not sum due to rounding.

⁴First registration of Covid-19 related death was 19th March 2020 (week 11)

In the first 32 weeks of 2021 there have been 543 excess deaths compared with the 5-year average for corresponding weeks in 2016-2020. Since the beginning of the pandemic, there have been 2,471 net excess deaths. This is the fourth consecutive week of positive excess deaths.

Figure 2: Weekly number of deaths registered above or below previous 5-year average* from the start of the pandemic in Northern Ireland



*Note: The 5 year average used in the chart relates to 2015-2019 for all data points up to 1st January 2021, and to 2016-2020 thereafter.

Deaths registered by sex

Since the first Covid-19 related death was registered on 19th March 2020 until 13th August 2021, males and females accounted for equal proportions of all deaths registered (males: 50.1% (12,221), females: 49.9% (12,178)) and similar proportions of Covid-19 related deaths registered (males: 51.5% (1,590); female 48.5% (1,496)). A weekly breakdown by sex is provided in the <u>accompanying spreadsheet.</u>

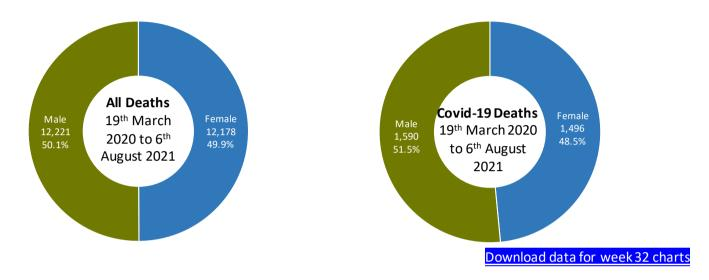


Figure 3: All deaths and Covid-19 related deaths registered by sex from 19th March 2020 to 13th August 2021

Deaths registered by age-group

From the start of the pandemic to 13th August 2021, the 75 years and over age-group accounted for almost two-thirds (64.8%, or 15,807) of all deaths and three-quarters (75.6%, or 2,334) of Covid-19 related deaths. A weekly breakdown for 2021 is provided in the <u>accompanying spreadsheet</u>

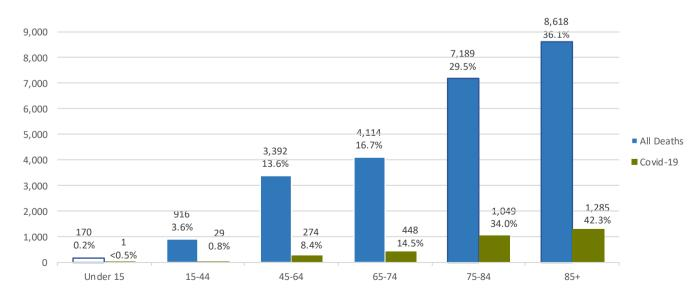
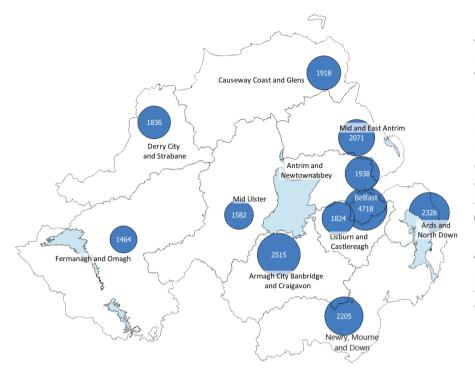


Figure 4: All deaths and Covid-19 related deaths registered by age-group from 19th March 2020 to 13th August 2021

Deaths registered by Local Government District

Those with an address* in Belfast Local Government District (LGD) accounted for one in five of all 24,399 deaths registered from the start of the pandemic to 13th August 2021 (4,718; 19.3%).

Figure 5: All deaths registered by LGD*: 19th March 2020 to 13th August 2021



* The LGD data provided are based on the usual address of the deceased, recorded on the death certificate. Where the deceased was usually resident in NI and a home address was provided, the deceased's usual postcode has been mapped to a LGD area. If the usual address was not provided or the deceased was usually resident outside of Northern Ireland, the place of death address is used (this is approximately 0.4% of deaths per year).

Age standardised mortality rates for the period March 2020 – January 2021 are available at

Covid-19 Related Deaths in Northern Ireland | Northern Ireland Statistics and Research Agency (nisra.gov.uk)

Download data for week 32 charts

For all Covid-19 related deaths since the start of the pandemic, Fermanagh and Omagh LGD had the fewest registered over the period 19th March – 13th August 2021 (107), and Belfast had the most registered in the same period (602).

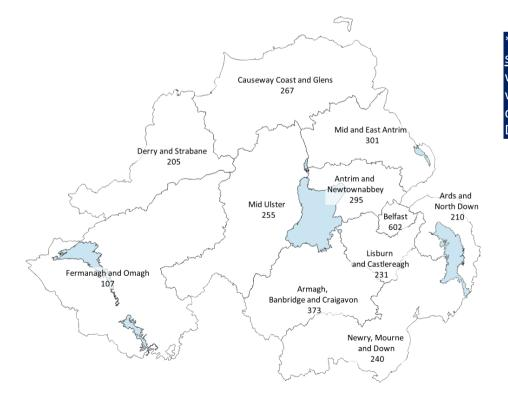


Figure 6: Covid-19 related deaths registered by LGD: 19th March 2020 to 13th August 2021

* Table 8 in the <u>accompanying</u> <u>spreadsheet</u> shows the numbers of weekly registered Covid 19 deaths which took place in care homes, disaggregated by Local Government District.

Table 3 shows the share of Northern Ireland deaths across LGDs and the share of all Covid-19 registered deaths since the start of the pandemic. Ards & North Down and Fermanagh & Omagh both have relatively low shares of registered Covid-19 related deaths (6.8% and 3.5% of all Covid-19 related deaths respectively) when compared to the proportion of total Northern Ireland deaths registered in those areas (2.7 and 2.5 percentage points lower respectively than their share of all deaths).

Conversely, Armagh City, Banbridge & Craigavon and Mid-Ulster have higher proportions of Covid-19 related deaths compared with their share of all deaths in Northern Ireland (1.8 percentage points higher).

Table 3: All deaths and Covid-19 related deaths registered by LGD from 19th March 2020 to 13th August 2021

Local Government	Number of	% of all	Number of	% of Covid	% Difference in share
District	all deaths	deaths	Covid deaths	deaths	of Covid-19 related deaths and all deaths (pps)
Antrim and Newtownabbey	1,938	7.9%	295	9.6%	1.6%
Armagh City, Banbridge & Craigavon	2,515	10.3%	373	12.1%	1.8%
Belfast	4,718	19.3%	602	19.5%	0.2%
Causeway Coast & Glens	1,918	7.9%	267	8.7%	0.8%
Derry City & Strabane	1,836	7.5%	205	6.6%	-0.9%
Fermanagh & Omagh	1,464	6.0%	107	3.5%	-2.5%
Lisburn & Castlereagh	1,824	7.5%	231	7.5%	0.0%
Mid & East Antrim	2,071	8.5%	301	9.8%	1.3%
Mid Ulster	1,582	6.5%	255	8.3%	1.8%
Newry, Mourne & Down	2,205	9.0%	240	7.8%	-1.3%
Ards & North Down	2,328	9.5%	210	6.8%	-2.7%
Total	24,399	100.0%	3,086	100.0%	

NOTE: may not sum due to rounding

Section 2: Covid-19 Related Deaths by Date of Death

This section of the bulletin provides provisional, updated totals of Covid-19 related **deaths occurring (based on the date of death)** from 18th March 2020 to 13th August 2021, including those registered up to and including 18th August. Overall, 3,100 Covid-19 related deaths had occurred in Northern Ireland by 13th August, 34 of which occurred in the week ending 13th August. Figure 7 contains a simple 7 day moving average showing the trend in Covid-19 deaths by smoothing daily fluctuations.

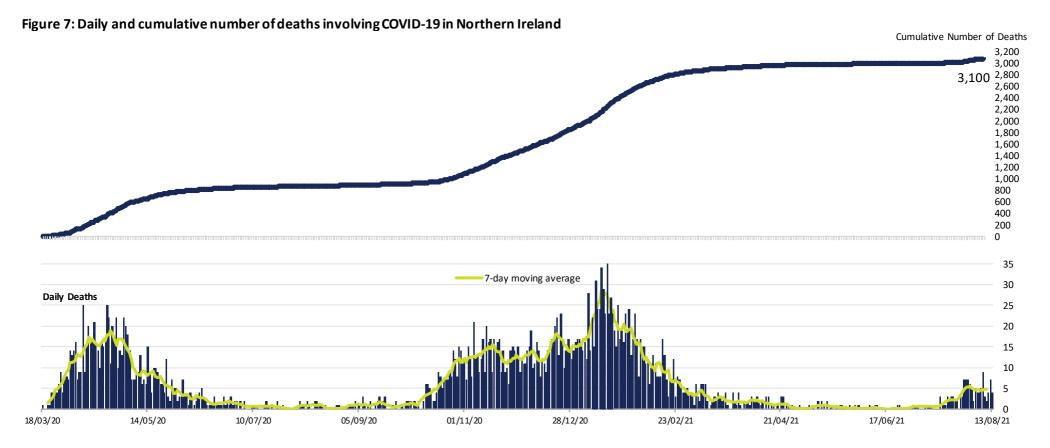
Key Points – Covid-19 related deaths based on date of death1

- 3,100 deaths mentioning Covid-19 on the death certificate have occurred in total from 18th March 2020 to 13th August 2021 (including those registered up to and including 18th August). The comparative number of deaths reported by the Department of Health (DoH) to 13th August² was 2,247 (see page 16 for definitions).
- Thirty-four Covid-19 related deaths occurred in week ending 13th August, an increase of one deaths from the previous week.
- Of these 3,100 deaths involving Covid-19, 2,062 (66.5%) occurred in hospital³, 791 (25.5%) occurred in care homes, 14 (0.5%) occurred in hospices and 233 (7.5%) occurred at residential addresses or another location (Figure 8). (see Table 11 of accompanying spreadsheet)
- The 805 deaths in care homes and hospices involved 184 separate establishments.

¹The majority of deaths are registered within five days in NI; data based on date of death are subject to ongoing change.

²Responsibility for reporting daily death figures moved from the Public Health Agency to the Department of Health on 19th April 2020. Figures based on deaths that occurred up to 13th August 2021 but including revisions up to 18th August 2021, to account for delayed notifications.

³To aid comparison, the most recent Registrar General Annual Report notes that in 2019, 47% of all deaths occurred in hospital and 19% in care/ nursing homes: <u>2019</u> <u>Registrar General Annual Report</u>

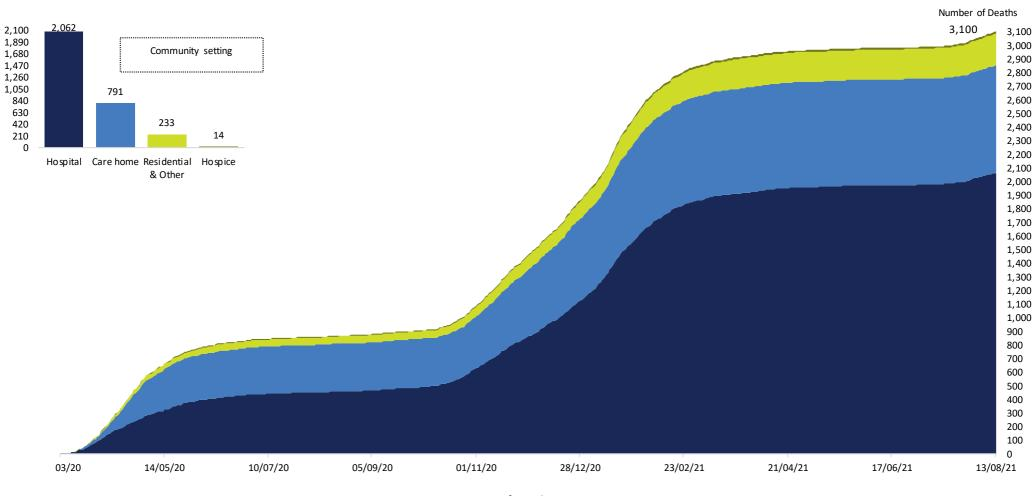


Date of Death

First Coronavirus death occurred (18th March 2020)	Restictions beginning to ease (18th May)		Schools reopened (1st September)		Phase 1 Vaccinations Roll out commenced (December)	Full lockdown (26th December	I	Publication of Executive's Pathway out of Restrictions (2nd March)			
• •	٠	•	٠	٠	۲	••	۲	•	•		
lockdown began inc school closures (28th March)		Most services reopened (10th July)		Ciruit Breaker (16th October inc extended 2 week half- term closure for schools)	2	elaxation of restrictions (22nd December)	Phase 2 Vaccincation roll out (February 2021)	าร	Beginning of easing lockdown restrictions (23rd April 2021)		

Covid-19 deaths occurring by place of death

Figure 8: Cumulative number of Covid-19 related deaths occurring by Place of Death in Northern Ireland, 18th March 2020 up to 13th August 2021



Date of Death

Table 4: Number of Covid-19 related deaths occurring each week, by Place of Death to 13 th August 2021

	•	•	Care Home		Hospice	Hospice	Residential &	Residential &		
Weekending	Total	%	Total	Home %	Total	%	Other Total	Other %	TOTAL	TOTAL %
24 Jul 2020	2	50.0%	2	50.0%	0	0.0%	0	0.0%	4	100%
31 Jul 2020	1	100.0%	0	0.0%	0	0.0%	0	0.0%	1	100%
07 Aug 2020	3	75.0%	0	0.0%	0	0.0%	1	25.0%	4	100%
14 Aug 2020	5	62.5%	2	25.0%	0	0.0%	1	12.5%	8	100%
21 Aug 2020	3	100.0%	0	0.0%	0	0.0%	0	0.0%	3	100%
28 Aug 2020	2	100.0%	0	0.0%	0	0.0%	0	0.0%	2	100%
04 Sep 2020	5	83.3%	0	0.0%	0	0.0%	1	16.7%	6	100%
11 Sep 2020	6	75.0%	1	12.5%	0	0.0%	1	12.5%	8	100%
18 Sep 2020	6	66.7%	3	33.3%	0	0.0%	0	0.0%	9	100%
25 Sep 2020	5	83.3%	1	16.7%	0	0.0%	0	0.0%	6	100%
02 Oct 2020	6	100.0%	0	0.0%	0	0.0%	0	0.0%	6	100%
09 Oct 2020	5	71.4%	0	0.0%	0	0.0%	2	28.6%	7	100%
16 Oct 2020	24	88.9%	1	3.7%	0	0.0%	2	7.4%	27	100%
23 Oct 2020	34	72.3%	8	17.0%	0	0.0%	5	10.6%	47	100%
30 Oct 2020	60	75.0%	13	16.3%	1	1.3%	6	7.5%	80	100%
06 Nov 2020	58	67.4%	21	24.4%	0	0.0%	7	8.1%	86	100%
13 Nov 2020	56	60.9%	30	32.6%	0	0.0%	6	6.5%	92	100%
20 Nov 2020	72	67.9%	24	22.6%	0	0.0%	10	9.4%	106	100%
27 Nov 2020	43	55.8%	27	35.1%	0	0.0%	7	9.1%	77	100%
04 Dec 2020	48	57.1%	29	34.5%	0	0.0%	7	8.3%	84	100%
11 Dec 2020	71	71.7%	25	25.3%	0	0.0%	3	3.0%	99	100%
18 Dec 2020	55	64.0%	26	30.2%	1	1.2%	4	4.7%	86	100%
25 Dec 2020	77	63.6%	35		0		9		121	100%
				28.9%		0.0%	-	7.4%		
01 Jan 2021	76	73.1%	18	17.3%	0	0.0%	10	9.6%	104	100%
08 Jan 2021	89	76.7%	16	13.8%	2	1.7%	9	7.8%	116	100%
15 Jan 2021	131	73.2%	34	19.0%	1	0.6%	13	7.3%	179	100%
22 Jan 2021	117	70.9%	30	18.2%	0	0.0%	18	10.9%	165	100%
29 Jan 2021	102	71.3%	30	21.0%	0	0.0%	11	7.7%	143	100%
05 Feb 2021	81	73.6%	21	19.1%	1	0.9%	7	6.4%	110	100%
12 Feb 2021	65	82.3%	7	8.9%	0	0.0%	7	8.9%	79	100%
19 Feb 2021	54	84.4%	5	7.8%	0	0.0%	5	7.8%	64	100%
26 Feb 2021	35	70.0%	8	16.0%	1	2.0%	6	12.0%	50	100%
05 Mar 2021	22	88.0%	0	0.0%	0	0.0%	3	12.0%	25	100%
12 Mar 2021	28	90.3%	3	9.7%	0	0.0%	0	0.0%	31	100%
19 Mar 2021	10	66.7%	2	13.3%	0	0.0%	3	20.0%	15	100%
26 Mar 2021	9	64.3%	3	21.4%	0	0.0%	2	14.3%	14	100%
02 Apr 2021	11	91.7%	0	0.0%	0	0.0%	1	8.3%	12	100%
09 Apr 2021	13	86.7%	1	6.7%	0	0.0%	1	6.7%	15	100%
16 Apr 2021	10	100.0%	0	0.0%	0	0.0%	0	0.0%	10	100%
23 Apr 2021	8	100.0%	0	0.0%	0	0.0%	0	0.0%	8	100%
30 Apr 2021	3	100.0%	0	0.0%	0	0.0%	0	0.0%	3	100%
07 May 2021	2	100.0%	0	0.0%	0	0.0%	0	0.0%	2	100%
14 May 2021	5	83.3%	1	16.7%	0	0.0%	0	0.0%	6	100%
21 May 2021	4	100.0%	0	0.0%	0	0.0%	0	0.0%	4	100%
28 May 2021	3	100.0%	0	0.0%	0	0.0%	0	0.0%	3	100%
4 June 2021 11 June 2021	1	50.0% 0.0%	1	50.0% 50.0%	0	0.0%	0	0.0% 50.0%	2	100% 100%
11 June 2021 18 June 2021	1	100.0%	0	0.0%	0	0.0%	0	0.0%	1	100%
25 June 2021	1	50.0%	1	50.0%	0	0.0%	0	0.0%	2	100%
2 July 2021	2	100%	0	0.0%	0	0.0%	0	0.0%	2	100%
9 July 2021	3	75.0%	0	0.0%	0	0.0%	1	25.0%	4	100%
16 July 2021	4	80.0%	1	20.0%	0	0.0%	0	0.0%	5	100%
23 July 2021	10	71.4%	2	14.3%	0	0.0%	2	14.3%	14	100%
30 July 2021	18	75.0%	3	12.5%	0	0.0%	3	12.5%	24	100%
6 August 2021	27	81.8%	1	3.0%	0	0.0%	5	15.2%	33	100%
3 August 2021	24	70.6%	7	20.6%	0	0.0%	4	11.8%	34	100%
Total from 18 th arch 2020 to 13 th August 2021	2,062	66.5%	791	25.5%	14	0.5%	233	7.5%	3,100	100%

¹Includes deaths in care homes only. Care home residents who have died in a different location will be counted elsewhere in this table. Note: Statistics for the full year are available in the accompanying spread sheet

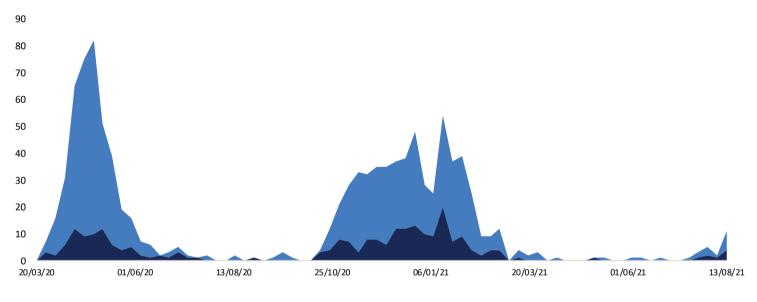
Covid-19 related deaths of care home residents by place of death

This section refers to deaths of care home residents, where either (a) the death occurred in a care home, or (b) the death occurred elsewhere but the place of usual residence of the deceased was recorded as a care home. The statistics will not capture those cases where a care home resident died in hospital or another location and the usual address recorded on their death certificate is not a care home. In relation to part (b) of this definition, no assumptions can be made about where or when the deceased contracted Covid-19 (and all figures include probable or suspect cases).

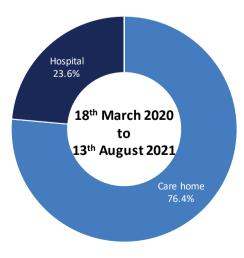
Based on the definition above, there have been 1,035 deaths of care home residents involving Covid-19 from 18th March 2020 up to 13th August 2021, which is 33.4% of all COVID-19 related deaths. Of the 1,035 deaths, 76.4% (791) occurred in a care home, with the remaining 244 occurring in hospital (Figure 9).

Of the total deaths involving Covid-19 which occurred in hospital (2,062– see Table 12), 11.8% (244) were accounted for by care home residents. (Further information in Table 9 of <u>accompanying spreadsheet).</u>

Figure 9: <u>Care home residents</u>: Weekly Covid-19 deaths occurring by place of death, from 18th March 2020 to 13th August 2021



Week Ending (Date of Death)



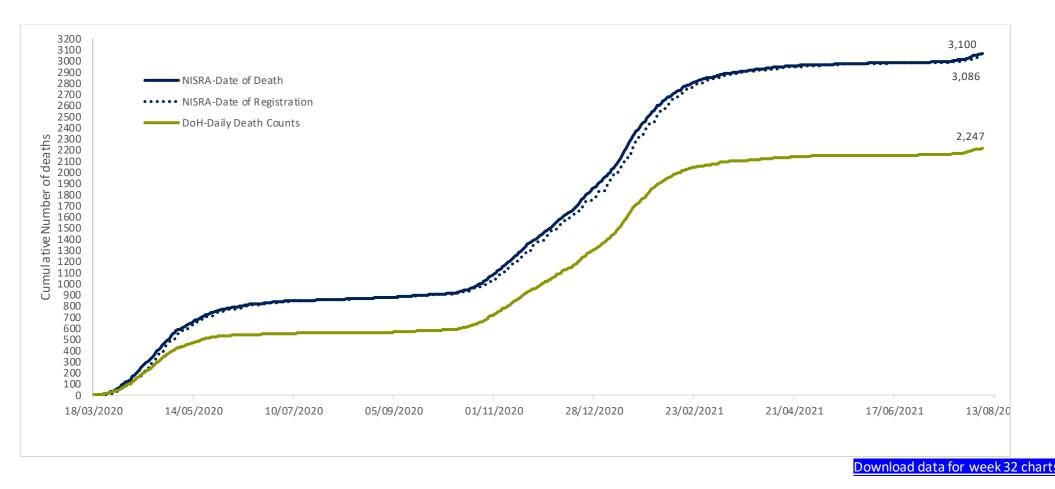
Differences between NISRA's death registration statistics and the Department of Health's daily statistics

- The <u>daily Northern Ireland Government updates</u> provided by the Department of Health (DoH) count the number of deaths reported by health trusts, where the deceased had <u>a positive test for Covid-19</u> and died within 28 days, whether or not Covid-19 was the cause of death. DoH figures will not capture all deaths that do not meet this definition. These data are important because they are available earlier, and therefore give a quicker indication of what is happening day by day and are broadly comparable with the figures released daily in other parts of the United Kingdom (UK). The DoH reported 2,247 deaths associated with Covid-19 by 13th August 2021. This figure includes revisions up to 18th August 2021 to account for delayed notifications.
- NISRA weekly provisional death statistics, which are based on death registration information collected by the General Register Office, count all deaths where Covid-19 was mentioned on the death certificate by the doctor who certified the death, whether or not Covid-19 was the primary underlying cause of death. The figures include cases where the doctor noted that there was suspected or probable coronavirus infection involved in the death. As a result the weekly totals will usually be higher than the relevant daily figures because the DOH daily updates only include those who have tested positive for the virus. The NISRA figures include all deaths that occur outside hospital and are comparable with weekly statistics produced by the Office for National Statistics and National Records Scotland. NISRA figures published today show the total number of Covid-19 related deaths registered by 13th August 2021 was 3,086. Deaths statistics based on date of registration will be subject to only minimal change.
- By analysing the registration based data using the date the death occurred (rather than date of registration with the General Register Office), the statistics show that 3,100 deaths associated with Covid-19 had occurred by 13th August 2021, but including revisions to 18th August 2021, to account for delayed notifications. This is the most appropriate figure to use to understand additional deaths beyond those reported via the DoH daily bulletin. However it is also subject to ongoing change as not all deaths which occurred by 13th August 2021 will have been registered at the time of publishing these statistics.
- NISRA separately publishes the Registrar General Quarterly Report, provisional figures for which are available up to March 2021 and which include cause of death information. These show that the total number of deaths registered in calendar year to 31st March 2021, with <u>an underlying cause of death</u> of Covid-19 was 2,547. In comparison, the weekly death statistics, which count the number of deaths where Covid-19 was mentioned on the death certificate, reported that in the same period there had been 2,922 deaths registered involving Covid-19. This means that Covid-19 was the underlying, primary cause of death in 87.2 percent of all deaths which mentioned Covid-19 on the death certificate. Release of the Q2 report is scheduled for 26th August 2021.

Figure 10 below graphically demonstrates the cumulative number of deaths involving Covid-19 in Northern Ireland using different data sources up to 13th August 2021.

The latest NISRA figures show that, by 13th August 2021, 3,100 deaths had occurred involving Covid-19, based on registrations up to 18th August 2021. DoH figures available for the same period show a total of 2,247 deaths.

Figure 10: Cumulative number of deaths involving COVID-19 in Northern Ireland using different data sources up to 13th August 2021¹



¹ Responsibility for reporting daily figures moved from the PHA to the Department of Health on 19th April. These figures are based on deaths that occurred up to 13th August 2021 and include revisions up to 18th August 2021, to account for delayed notifications.

Links to relevant publications

Deaths registered weekly in England & Wales

Weekly Data on Deaths Registered in Scotland

Vital statistics (Central Statistics Office, Ireland)

Northern Ireland Department of Health daily Covid-19 figures and daily dashboard

Number of coronavirus (Covid-19) cases and risk in the UK

Covid-19 Health Surveillance Monitor (Ireland)

List of Tables

Data accompanying this bulletin are available from the <u>NISRA website</u> in Excel format. The spreadsheet includes the following tables.

- Table 1:
 Deaths registered each week in Northern Ireland, 2021
- Table 2:
 Deaths registered each week in Northern Ireland, age by sex, 2020/21
- Table 3: Deaths registered in Northern Ireland, by Local Government District (LGD), 2020/21
- Table 4:
 Deaths registered in Northern Ireland, by place of death, 2021
- Table 5:
 Covid-19 related deaths registered each week in Northern Ireland, age by sex, 2020/21
- Table 6: Covid-19 related deaths registered in Northern Ireland, by Local Government District (LGD), 2020/21
- Table 7: Covid-19 related deaths registered in Northern Ireland, by place of death, 2021
- Table 8:Covid-19 related care home deaths registered in Northern Ireland, by Local Government District (LGD),
2020/21
- Table 9: Covid-19 related deaths registered by date and place of death in Northern Ireland, 2020/21
- Table 10: Covid-19 related death occurrences by week of death in Northern Ireland, 2020/21
- Table 11: Covid-19 related death occurrences in Northern Ireland, by week of death and place of death, 2020/21
- Table 12: Covid-19 related deaths of care home residents in Northern Ireland, by place of death 2020/21
- Table 13:
 Covid-19 related deaths: occurrences by date and place of death in Northern Ireland, 2020/21

This is a National Statistics publication.

National Statistics are produced to high professional standards set out in the <u>Code of Practice for Official Statistics</u>. They are produced free from any political interference.

The UK Statistics Authority has designated these statistics as National Statistics, in accordance with the Statistics and Registration Service Act 2007 and signifying compliance with the Code of Practice for Official Statistics.

Designation can be broadly interpreted to mean that the statistics:

- meet identified user needs
- are well explained and readily accessible
- are produced according to sound methods
- are managed impartially and objectively in the public interest

Once statistics have been designated as National Statistics it is a statutory requirement that the Code of Practice shall continue to be observed.

Contact Details

We welcome feedback from users, please contact:

E-mail: <u>demography@nisra.gov.uk</u> Telephone: +44 (0)300 200 7836

Twitter: <u>@NISRA</u>

NISRA website

NISRA Vital Statistics, Northern Ireland Statistics and Research Agency, Colby House, Stranmillis Court, Belfast BT9 5RR

Next publication: 27th August 2021