

# Extended Schools Programme Annual Report 2016/17



# **CONTENTS PAGE**

		Page number
	Executive Summary	2-3
	The background to the Extended Schools Programme	4
1	Purpose	5
2	Context	5-7
3	Methodology	8
4	Summary of main findings from 2016-17	9-16
5	Partnership working	17-20
6	Programme Management	21-25
7	Evaluation of the Impact of the Extended Schools Programme	26-35
8	Summary of recommendations	35-36
	Appendices	
	A Schools entitled to funding for the Extended Schools Programme in 2016-17	37-58

#### **EXECUTIVE SUMMARY**

Launched in June 2006, this year marks the 10<sup>th</sup> year of the Extended Schools (ES) programme and although there is a small turnover of schools entering and exiting the programme each year, the bulk of schools who participate have done so over a prolonged period. Schools and clusters are responding to unique needs in their area so there is no "one size fits all" model for the Extended Schools Programme. As the programme has matured however, schools now know what works for their pupils, parents and community and changes to programme delivery at school level now tend to be in the form of adjustments rather than radical changes. Chapter 4 of this report provides a summary of main findings for the year and in the main these are similar to previous years. Programme wide indicators such as High Level Outcomes being addressed, time of day of programme delivery and category of programme delivered remain relatively unchanged. Schools continue to prioritise literacy and numeracy support programmes for pupils in order to directly tackle underachievement however there remains a very wide range of support being offered across the 549 schools and 144 clusters participating in the programme.

Schools make clear links between the activities and services provided and their school development priorities. The quality of action plans submitted by schools continues to improve with schools able to articulate how an identified need will be addressed through targeted support to deliver positive outcomes that reduce underachievement, foster health and wellbeing and improve life chances. All schools continue to receive guidance from Education Authority (EA) officers and in a small number of schools further EA support in needed to ensure they meet the required standards for effective programme delivery.

Every School a Good School identifies a "school connected to its local community" as one of the characteristics of a successful school. The Extended Schools Programme has encouraged (and funded) schools to develop partnerships with parents and various groups in the local community — be it other schools (clusters) or external statutory, voluntary and community groups. More detailed information on this partnership working is provided in Chapter 5. School annual (evaluation) reports provided evidence to show how clusters are operating effectively to deliver positive outcomes. Likewise they demonstrate the positive impact of increased numbers of parents getting involved in the life of the school and their children's education. Despite the progress made, these areas continue to provide challenges for schools and there is a need to share and promote good practice as a means to develop a more consistent level of effectiveness across all extended schools.

Once a school decides on the priorities to address there are various models for the management of the ES programme within the school. Different aspects of programme management are assessed in Chapter 6 of this report. Where financially viable the appointment of a motivated co-ordinator with a clear remit linked to the school development process can add value to the overall programme. Schools have indicated through feedback during monitoring visits that there is a need to streamline the administration associated with the programme – elements of the monitoring and evaluation processes, for example, are viewed as repetitive and not fit for purpose by many schools. During 2016/17 the Education Authority took steps to change how the programme is managed and will continue to work with DE and schools to implement a model of delivery that eases the demands on schools whilst still

meeting the accountability requirements for a programme that puts an additional £10m per annum into schools.

Chapter 7 of this report provides a summary of the positive impact and benefits that extended schools delivered through a varied range of programme and services provides to the main target groups. It should be noted that the positive assessment of the programme is based on school evaluation and EA officers' feedback. The last external evaluation of the programme was an ETI report in July 2011 and there is a need for an updated external evaluation to validate the current work of schools and assist with future development of the programme

Despite the ongoing successes of the Extended Schools Programme the need for continuous development remains constant. Throughout this report there are a number of identified areas of development with accompanying recommendations. These are also summarised in Chapter 8 of the report and will inform the further development of the Extended Schools Programme in 2017/18 and beyond.

Further details on the Extended Schools Programme is available on the DE website <a href="www.deni.gov.uk">www.deni.gov.uk</a>. A list of schools funded as well as those clusters funded to support Irish Medium is included as Appendix A of this report.

#### THE BACKGROUND TO THE EXTENDED SCHOOLS PROGRAMME

The Extended Schools Programme in Northern Ireland was introduced in 2006 as part of the ten year Children and Young People's Strategy. The Department of Education (DE) issued the documentation "Extended Schools: schools, families, communities- working together" to support the implementation of the Programme.

As stated in this document, the main focus of the Extended Schools Programme was 'To reduce underachievement and improve the life chances of children and young people by enhancing their educational development and fostering their health well-being and social inclusion through the integrated delivery of the support and services necessary to ensure every child has the best start in life.' It was considered that the Extended Schools Programme could make a significant contribution to reducing differentials and improving the quality of life for children and young people particularly from disadvantaged areas.

In 2009, the 'Every School a Good School'- Policy for School Improvement was introduced and the funding stream was moved from the Office of the First Minister and Deputy First Minister (OFMDFM) to core DE funding. This sharpened the focus on school improvement and reducing underachievement.

Each year funding is allocated individually to schools by DE using an identified set of criteria based on social deprivation measures. Additional funding (15%) is allocated to schools for working together in clusters. In 2012/13, an additional 15% funding was allocated to clusters, specifically for parental engagement programmes and services. In 2013/14, an additional strand of funding of approximately £270k per annum was allocated to Extended Schools Clusters to enhance the use of the Irish language in schools and communities. All of these additional strands of funding continued in 2016/17.

This report covers the financial year 2016-17. The total allocation for the Extended Schools Programme for 2016-17 was £10.653m and **548** schools received funding. (See Appendix A for details of schools funded in 2016/17)

The most recent ETI inspection of the Extended Schools Programme was published in July 2010.

#### 1. PURPOSE

#### 1.1 The purpose of this report is to:

- provide an overview, analysis and evaluation of the Extended Schools Programme across
   Northern Ireland (NI) for the year 2016-17;
- summarise the progress and key developments of the Extended Schools Programme;
- evaluate the outcomes of the Extended Schools programme;
- highlight indicators of effective practice across a range of key themes and identify areas for development;
- make recommendations for the continued development of the Extended Schools Programme.

#### 2. POLICY CONTEXT

The Extended Schools Programme must be considered in the context of a range of government strategies and policies which also seek to address educational underachievement. These include:

#### 2.1 Programme for Government (PfG)

The key 2016/17 DE objectives from the (draft) Programme for Government (PfG) framework 2016-2021 include:

- increase the % pupils attaining at or above the expected levels in Communication and Using Maths at the end of Key Stage (KS) 21 to 86% and 86%, respectively;
- increase the % of school leavers attaining 5 or more GCSEs at A\*-C (or equivalent) including GCSEs in Maths and English2 to 66% in 2014/15;
- increase % of Free School Meals Entitlement (FSME) pupils attaining 5 or more GCSEs at A\* C (or equivalent) including GCSEs in English and Maths4 to 49% in 2014/15.

#### 2.2 Every School a Good School (ESaGS)

The DE policy 'Every School a Good School' (2009) outlines the Department's core strategy to bring about school improvement. It is premised upon four 'key characteristics' against which schools can self-evaluate in terms of their performance, namely:

- 1. Child Centred Provision;
- 2. High Quality Teaching and Learning;
- 3. Effective Leadership;
- 4. A School Connected to its Community.

Within the PfG, DE has placed an increasing emphasis on raising pupil outcomes and, in accordance with that aim, the intention has been to align Extended Schools' practice as closely as possible with the expectations which the policy espouses.

#### 2.3 Count, Read, Succeed (CRS)

The Count Read Succeed strategy focuses specifically on the aforementioned pupil outcomes in literacy and numeracy. In recognition of the relevance for young people in terms of life chances and opportunities, there has been an increasing emphasis in Extended Schools' provision, to ensure that literacy and numeracy outcomes are included as part of the core rationale when schools are deciding on priorities and undertaking the action planning process.

#### 2.4 School Development Planning (SDP)

Schools have a statutory requirement to draw up a School Development Plan which sets out the embodiment of school ethos and practice, while clearly defining school priorities and identification of the needs of the young people. It is therefore of key importance that a significant initiative such as the Extended Schools Programme is aligned with the schools' philosophy and planning. While each school will have their own targets and objectives, the Extended Schools Programme serves as a key contributory means of bringing these about.

#### 2.5 Targeting Social Need (TSN)

There is an increasing recognition that it is necessary for schools to positively engage with their local communities in order to maximise pupil outcomes and to address other societal issues. The Extended Schools Programme provides a significant opportunity for schools to work with a variety of external agencies, notably from the voluntary and community sectors, to progress work and bring about mutually beneficial outcomes, primarily for school aged children in a given area of disadvantage.

As well as the Extended Schools Programme, there were other programmes of work delivered during 2016-17 which supported these long term strategies to improve performance. These included:

- Area-specific programmes such as Achieving Belfast and Achieving Derry-Bright Futures;
- Full Service Schools Programmes in North Belfast and West Belfast;
- Neighbourhood Renewal Programmes funded by the Department of Social Development (DSD) which were delivered in 36 Neighbourhood Renewal Areas (NRAs) across Northern Ireland.

#### 2.6 Community Planning

Community planning aims to improve the connection between regional, local and neighbourhood levels through partnership working and more integrated use of resources, with a focus on collaboration between organisations for the benefit of citizens.

The Education Authority (EA) is one of thirteen statutory partners outlined in the Local Government (Community Planning Partners) Order (NI) 2016 with a duty to participate and assist in the community planning process.

A number of studies into the impact of extended services point to the complexity and difficulty in identifying and attributing positive developments within the community to one particular programme or initiative.

This evaluation report will recognise the complexity of the policy context in which the Extended Schools Programme operates and, rather than attempt to attribute systemic improvements solely to the Extended Schools Programme, will reference evidence from specific and local examples to demonstrate the positive impact of the Programme. This includes a number of examples, evidence references and quotes from Extended Schools and Clusters throughout the Report.

#### **Education Authority Context**

Since its inception on 1 April 2015, the Education Authority continues to undergo organisational restructuring. Further details of the management of the Extended Schools Programme at both Education Authority and School level are available under "Programme Management" on page 20.

#### 3. METHODOLOGY

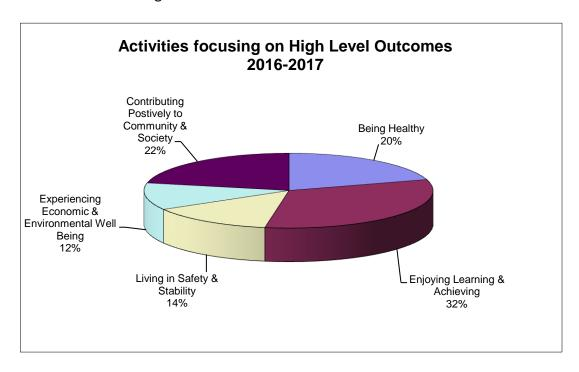
- 3.1 The report draws together information gathered from the annual reports submitted by extended schools and their clusters. These reports were submitted by each school and cluster in April-May 2017\*. The annual report comprises school context data, activity monitoring reports and summative self-evaluation of the programme in each school and cluster.
- 3.2 Schools complete three online monitoring reports for each activity. The reports cover the periods April-August, September-December and January-March. The monitoring report requires schools and clusters to record the status of each activity as: planned, delayed or completed. Participation numbers and perceived impact are also recorded. Schools must also reflect and comment on what has been achieved to date and outline what adjustments may be made moving forward. Finally, they indicate how they will monitor the outcomes of the activity as they progress.
- 3.3 Once all monitoring reports are completed at the end of March, the schools have six weeks in which to complete an annual report. The Northern Ireland Extended Schools Information System (NIESIS) provides schools with an online self-evaluation template through which to reflect, review and report on the impact and outcomes of their Extended Schools Programme for the past year. This model of self-evaluation is consistent with how schools are encouraged to continually review and develop their practices.
- **3.4** Following the submission of annual reports, the EA co-ordinators for the Extended Schools Programme review the reports and analyse the data provided. The outcome of this review and analysis forms the basis for this Regional Annual Report for the Extended Schools Programme across the Education Authority.
- 3.5 Throughout the year EA officers provided a range of support to the Extended Schools. In 2016/2017, a sample of Extended Schools received a monitoring visit which involved an EA officer working with the school to review the progress and impact of their programme. New schools and schools with newly appointed Principals or Co-ordinators received additional support from EA Officers to assist with delivering the programme. EA officers also regularly attended cluster meetings to support collaborative planning, evaluating of cluster programmes.
- 3.6 In 2016-17 a single regional Project Management Board (PMB) was established and met 11 times to approve school and cluster action plans.
- 3.7 Throughout the year, the EA officers also worked with schools to identify examples of practice that informed the development of the Extended Schools Programme.

<sup>\*</sup>Due to a delay in funding confirmation for 2017/18 the Extended Schools system NIESIS was closed for much of June 2017. This meant that schools that missed the deadline were unable to submit a report until Sept 2017. These "late" reports are not included for the purposes of this report.

#### 4. SUMMARY OF FINDINGS FROM 2016-2017

#### 4.1 High Level Outcomes

The Extended Schools Programme stems from the 2006 'Our Children, Our Young People – Our Pledge' policy which was a ten year cross department strategy co-ordinated by OFMDFM. This policy set five high level outcomes against which linked programmes could map their contribution to the strategy. The chart below illustrates how Extended Schools' activities were balanced across the five high level outcomes in 2016-17.



The pattern for this has remained consistent for the last number of years. The emphasis remains on "Enjoying Learning and Achieving" which schools will select for programmes directly linked to pupils' learning activities.

"There is a real feel of "enjoyment for learning" happening within the school. Pupils are busy taking part in their relevant clubs which are timetabled on particular days throughout the week. The skills learnt have become an intrinsic part of our school life - these have even influenced our school diary of events- visits to other schools, ideas for trips out etc... The learning going on within the school through the Extended Schools' Programme is connected to all areas of school life - providing us with opportunities for "connected learning" throughout."

**Culmore PS** 

Schools select the HLOs using a tick box option based on their perception and more than one box can be ticked for any activity/service. Due to the subjective nature of this some caution

should be exercised interpreting the figures however the above chart does provide a general indicator of the spread of HLO's being targeted by extended schools.

#### 4.2 Participation

Extended Schools have three monitoring points during the year when they record the average number of participants in the activity for that particular monitoring period. Participation figures for each activity are then calculated by adding the totals for the three monitoring periods and establishing an average for each activity across the year.

The participation numbers for 2016-17 have increased for both pupils and parents in comparison to the previous year however the figures have reduced for community participation.

	Average Attendances 2010 - 2016		
	Pupils	Parents	Community
2010-11	115,019	18,129	32,185
2011-12	102,855	16,493	21,017
2012-13	108,277	20,232	20,852
2013-14	143,205	28,846	45,593
2014-15	151,519	31,104	10,955
2015-16	118,112	21,857	29,154
2016-17	134,334	26,727	25,813

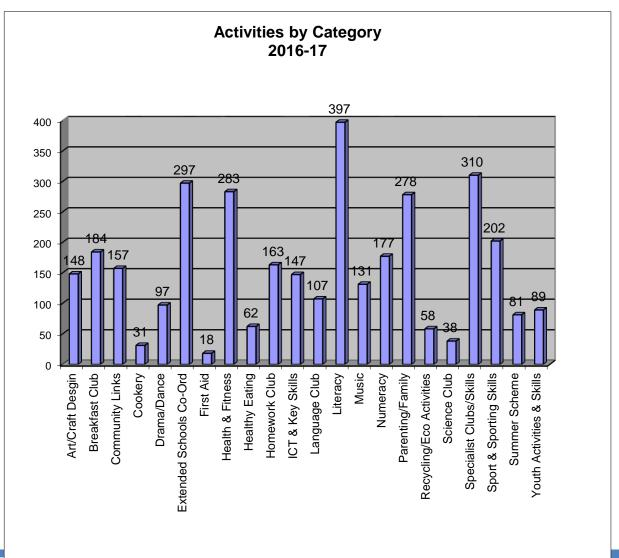
Case Study example : Extracted from Outer North Extended Schools Cluster Annual Report 2016/17

- 750 parents were able to participate in the TTOB 'Talk Together' Campaign. This was an information awareness campaign which saw 700 notebooks distributed throughout the community. These contained the key Talking To Our Babies communication promoting messages for parents/carer.
- 33 Parents (and 33 children) benefitted from the Programme 'Play and Learn At Home Together'.
- 16 Parents (and 8 children) benefited from attending the 'Big Movers and Talkers'
   Programme which aimed to encourage and support communication development through movement.
- 17 Parents (and 20 children) benefitted from attending the Create And Make Story Time Programme which aimed to encourage and support reading with young children through story time, arts and craft and making a personal book.
- 23 Parents (and 28 children) attended a community programme to encourage parents to attend more formal Talking To Our Babies programmes in September; Rhymes Around The Park at Glenabbey.
- 42 (18 Parents and 24 children) engaged in the Daddy & Me Play Session.

- 49 (24 Parents and 25 children) engaged in the Baby & Toddler Christmas Fun event.
- 78 (35 Parents and 43 children) engaged in the Christmas Cottage event (for children aged 2 years 3 years) at the Playtrail on Tuesday 13th December.
- 130 (65 pregnant mums and mums with babies under three months of age plus their partner / friend) attended and benefited from the 'Happy Bump Happy Baby' event in the Guild Hall.
- 70 (35 Parents and 35 children) were engaged as Talking To Our Babies/Family Nurse Partnership Christmas event on Thursday 1st December at the Guild Hall. Shantallow and Waterside Talking To Our Babies provided information, books and bedtime posters to promote reading bedtime stories and a positive bedtime routine.
- 22 Parents (and 24 children) engaged in the Baby Sensory programme on Friday 7th
   October at Lenamore Youth Centre.
- 9 Parents (and 10 children) engaged in the new 6 week, on a Tuesday morning, Let's Play
   Programme based at St Paul's Primary & Nursery School.

#### 4.3 Category of Activities

To support schools in demonstrating progress and impact, a range of categories were developed early in the Programme. Each action plan is assigned to a category and this enables analysis of the breadth of programmes on offer.



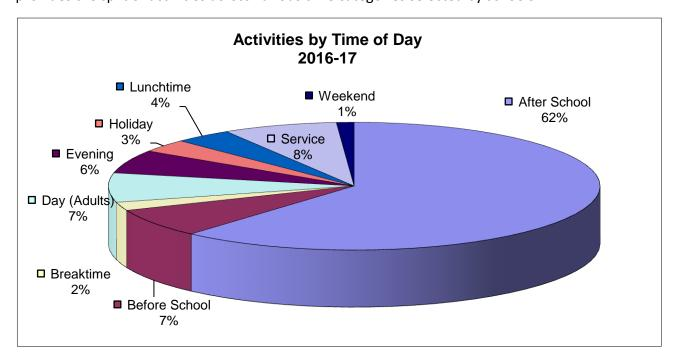
EXTENDE 11

The general pattern of activities has remained similar to 2015/16 with literacy and specialist clubs, including ICT, Science and other subject specific provision, along with sports remaining the most popular provision. A slight reduction in the number of action plans and activities per category was recorded for the 2016/17 report. This can be attributed to two factors:

- i) at the beginning of 2016/17 schools received a letter from EA asking, where possible, to action plans with a similar theme (eg. Literacy) to be merged into one action plan in order to reduce administration;
- ii) schools that missed the 13<sup>th</sup> May deadline to submit the report did not have the opportunity to submit the report in June as the NIESIS site remained closed pending confirmation of funding for 2017/18. These schools must submit their Annual Report in September but the details of these reports are not included in this report.

#### 4.4 Activities by Time of Day

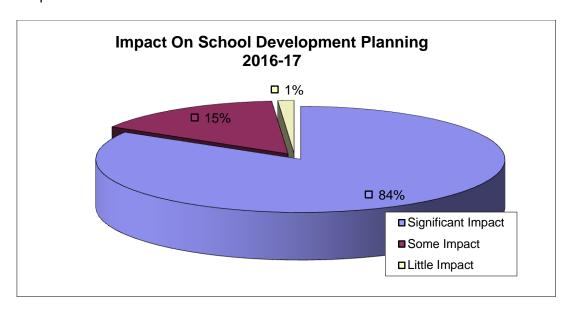
The Extended Schools Programme only permits funding to be utilised outside of curriculum time unless provision is being made for a specialist, professionally delivered and time bound intervention for a child (eg. counselling or speech and language therapy). As a result, schools are required to define the time of day during which activities are taking place. The table below provides the split of activities across various time categories selected by schools.



The timing of activities across the school day, week and year has remained stable over the past few years. One change of note is that the provision of Services has increased from 6% in 2015/16 to 8% in 2016/17.

#### 4.5 Impact on School Development Planning

A core element of each school's annual report is to evaluate the impact the Extended Schools Programme has had on achieving their SDP targets for that year. Historically, the vast majority of schools have indicated that the Programme has had a significant impact in supporting school development and this remains the case for 2016-2017.



Although schools' assessment of the impact on School Development Planning is somewhat subjective, schools must also provide the reasoning for their assessment on their Annual Report.

Examples of how the Extended Schools programme has impacted on School Development (taken from 2016-17 Annual Reports) include:

"Our extended school service is integral to our school development plan and future vision. Our Nursery is as an important integral part of our community and through the offering of all our extended school services we continue to share information, strategies, ideas and programmes with the wider community. Parental and community involvement is imperative with a successful nursery and thus we continue to provide access for all parents to avail of a variety of services/programmes and an activity at their child's setting. Not only are we extending the children's day by time but offering their wider families worthwhile additional services, time and learning opportunities. Parent worker We have raised the nursery schools profile in the community by being involved in Best Kept Nursery competition, coffee mornings, fundraising, chutney making sessions in the Colin allotment centre, storytelling sessions through The Early years organisation, gardening sessions with Mrs Bloom, first aid Paediatric training and Ready to Read(Incredible years) course. All of these are led by the Parent support worker and support from all staff, these are facilitated to bring parents alongside the development of their children. We see the continued involvement of parents in the life of the school, the hard work of the parent support worker that gently encourages parents to come on board through a number of ways. Our parent support worker is an invaluable support that compliments and enhances the extended school funding to get the best throughout the year from both children and parents"

**Good Shepherd NS Poleglass** 

"We endeavour to provide a nurturing environment which values and respects all of our pupils and parents/guardians regardless of perceived ability; cultural and ethnic identity or religious beliefs and encourages and facilitates the involvement of families in the life of the school on a continual basis. Extended Schools has helped us to highlight the real value parents/guardians have in the school and the vital role they play. The school development plan coupled with our extended school programme has helped to develop and nurture the confidence and self-esteem of all our parents/guardians in order that they may feel empowered to help their children at home. The activities we provide have helped our parents/guardians recognise and value their role as educators whilst also giving parents/guardians the opportunity to acquire new skills. We provide a relaxed atmosphere where ALL parents feel at ease and learning is enjoyable. By successfully implementing these aims we would hope to improve the overall attendance; standards and achievements of all our pupils."

St Joseph's PS Slate Street

EA officers noted during monitoring visits that nearly all schools can articulate clear connections between ES activities and school development priorities. EA officers will continue to advise the small number of schools who reported "little impact" as to how they might adapt their programmes to better support their school's development.

Details of the Extended Schools Programme within all schools, including the action planning and evaluation of activities and services, are recorded on the NIESIS system. This system therefore runs parallel to the school development planning process however in best practice the two are very closely integrated. The next step in the development of the ES Programme is for the information and other processes associated with the programme to merge into the school development processes.

#### Area for Development/Recommendation

The need for closer alignment with the School Development Planning process: The Education Authority, in consultation with schools, should review how the ES programme can merge into the school development planning (SDP) process. This should include reviewing the current action planning and evaluation formats to ensure these are consistent with common school SDP formats. This will further encourage schools to view the ES programme as an integral part of SDP.

#### 4.6 Meeting the Programme's Core Objectives

In the original document for the Extended Schools Programme published in 2006, it was stated that:

"The aim of the Children and Young People funding package, launched by the Secretary of State on 7th March 2006, is: To reduce underachievement and improve the life chances of children and young people by enhancing their educational development and fostering their health, well-being and social inclusion through the integrated delivery of the support and services necessary to ensure every child has the best start in life."

Based on this aim, schools are asked to evaluate the impact of the programme against this statement. Their detailed responses, recorded within the NIESIS online system, are summarised below with last year's figures in brackets by way of comparison:

Indicator	Strong Evidence	Some Evidence	Little Evidence
Reducing Underachievement	80% (76%)	19% (23%)	1% (1%)
Fostering Health, Well-being and Social Inclusion	56% (54%)	39% (42%)	5% (4%)
Improving Life Chances	48% (47%)	48% (48%)	5% (5%)
Developing the Integrated Delivery of Support and Services	58% (57%)	40% (40%)	2% (3%)

As part of the annual report process schools assess the strength of the evidence they have gathered. This evidence is not verified and this must be borne in mind when drawing conclusions from this analysis. The figures for these indicators do not fluctuate greatly from year to year and it is encouraging that Reducing Underachievement is the one indicator which schools consistently report they have most strong evidence for. This has also increased by 4% from 2015/16.

"Through the Extended Schools programme many of the clubs are in place to help pupils raise their academic ability. Study clubs and departmental clubs allow pupils the opportunity to complete work to the required standard through use of the equipment and access to specialist teachers. Last year results showed that GCSE Maths and English Tuition for those targeted as achieving a 'D' grade there were massive gains. Within the target group for Maths last year 20 pupils achieved a C Grade in their maths GCSE. This helped the school gain its best set of GCSE results in Maths ever at over 50%. Last year 70% of the pupils who attended the English target group moved from potential 'D' grade students and gained their 'C' grade at GCSE. This resulted in our Highest English % at GCSE at 50%."

Ashfield Boys' High

Through monitoring visits and other contact with schools, EA officers also reported that schools are getting better at setting a baseline and then using this to measure improved outcomes for a target group. As stated previously in this report it is not always possible to attribute improved attainment solely to one factor (such as an extended school programme) however schools are getting more confident at providing evidence to show how a particular ES activity has brought about change – either as a primary or a contributing factor.

"While Extended Schools activities cannot be seen as the sole cause of improved Literacy and Numeracy standards, we as a staff believe that attending activities like Catch Up Maths, Reading Partners and Learning Ladybirds Club has contributed to improved scores. Reading Partner pupils have seen their reading age increase by an average of 13 months and their reading ages are now more commensurate with their chronological age. One P4 boy has attended Busy Bees club all year and his teacher strongly attests that his statutory end of year assessments have notably improved, with Busy Bees having helped this child to concentrate better and approach his learning in a more positive way. 1-1 support at Busy Bees has helped him to greatly improve his confidence and this has applied positively to his learning achievements. Staff continue to track targeted children each year to ascertain level of progress."

Ballysally PS

A common issue raised by schools regarding the monitoring and evaluation processes is the need for a review of how schools provide evaluation information. The termly monitoring on NIESIS and the Annual Report at the end of the year have remained in the same format since the NIESIS site went live back in 2009. Schools are aware of the need for accountability for the funding they receive but more schools have commented that the monitoring process has become repetitive and time consuming especially against a backdrop of increasing demands on staff time.

#### **Area for Development/Recommendation**

Review the programme evaluation requirements for schools: A review of the current Annual Report format should be undertaken to make the report more concise and less repetitive. The focus should remain on ensuring the report demonstrates positive outcomes and areas for development. The updated format should be implemented in consultation with schools and with agreement of the Department of Education.

**External evaluation:** The most recent ETI inspection of the ES programme was published in July 2010. Consideration should be given to an updated external/independent evaluation of the programme.

#### 5. PARTNERSHIP WORKING

#### 5.1 Cluster Working

Since its launch in 2006, a major part of the Extended Schools Programme has been the formation and development of clusters which involves schools working in partnership to address the needs of their pupils, parents and communities. An additional cluster allocation allows schools to enhance cluster relationships and work in partnership to deliver a more extensive range of activities across schools and communities.

In the 2016-2017 year 544 schools participated in 144 Extended Schools' clusters. Of these, a total of 31 clusters receive an additional allocation to provide Irish Medium cluster activities.

Schools recognise the benefits that participating in clusters and working in partnership with other schools and external agencies brings, not only for themselves, but also for the wider community. Schools continue to report the benefits of working in clusters and this is evident from the 2016/17 cluster annual reports. Some of the examples included:

"The extended schools programme has enabled all schools within the cluster to engage to a greater or lesser degree in all of our cluster focus themes. The themes most significant with regard numbers of schools or children involved include the literacy initiatives, the environment, and performance. These activities have significantly increased the opportunities of children within the cluster to engage in activities that they would be precluded from without the extended school financial input. This funding therefore enables us to provide elements of child focused development which we feel are essential but not possible to provide within the normal school timetable and budget"

Coleraine Cluster

"Through Greater Falls Extended Schools Cluster organisation and planning we were able to impact in some way to the educational and lifestyle opportunities of pupils in 20 schools in one of the most deprived areas of Northern Ireland. Approximately 6000 children would have been given an opportunity to access experiences which would otherwise have not been available to them. These pupils range from 3 years of age up to 18 and we were able to offer support in ICT, Mental Health and Physical Wellbeing, Transition, Mentoring and Parental issues etc. Schools were given the opportunity to learn from each other and share ideas and resources leading to greater collaboration between cluster schools"

Greater Falls Cluster

Information on the management of ES clusters is included in Chapter 6 of this report.

#### 5.2 Parental Involvement

The introduction of the parental engagement strand of cluster funding has seen an increase in the number of activities and range of activities being delivered. Each Extended Schools' cluster was provided with an additional 15% funding to specifically target programmes to support and engage parents. The most immediate outcome from this additional funding was an increase in the number of programmes targeted at parents and families.

Whilst parents have been involved in extended schools activities from the outset of the ES Programme, this additional funding provided schools with the opportunity to specifically focus on their needs. In addition to programmes providing them with the skills to support their child at home, it has also provided opportunities for parents to work alongside their children and to focus on their own education and improve their employment opportunities. Almost 27,000 parents participated in the Extended Schools Programme in 2016/17.

Despite the positive outcomes and many examples of good practice recorded in annual reports, parental involvement remains an ongoing challenge for many schools. Feedback from extended schools regarding parental involvement included the following:

- parents are generally supportive of and are more likely to attend one off/standalone events;
- a number of schools and clusters cited examples where offering joint parent/pupil activities proved a successful way of engaging parents;
- it is important to research the level of need among parents so that programmes offered are "pitched" correctly. A parent who lacks confidence with literacy and numeracy is more likely to attend an informal coffee morning than sign up for a series of "Help your child with Homework" sessions;
- sustained involvement of parents requires the commitment of time and resources which is driven by school wide strategy which is understood by all staff;
- many schools have commented on the increasing development needs of children in the early years – this in turn has translated into increased levels of support needed for parents.

The successful outcomes of parent programmes are evidenced by the breadth and quality of the parental engagement work delivered by schools and clusters. An example of this is detailed below however more information is provided in Chapter 7.

"Through Extended Schools we were able to arrange and run a range of training sessions for parents. These included a range of ASD workshops (what is ASD, visual strategies, coping with anxiety, sensory integration), Music Therapy (how to use music for development, socialisation and emotional development) and Sensory issues. All our pupils have a diagnosis of Severe Learning Difficulties and many have additional needs such as ASD, Sensory Processing Difficulties, challenging behaviour and Speech and Language Delay. Staff in school are highly trained, but in all areas, particularly when working with children with SLD, consistency across all settings is needed. Through the training sessions offered through

Extended Schools, parents have gained more knowledge and skills to support their child at home, reinforcing what is being run in school. This up-skilling and consistent approach has had a positive impact on pupils' academic achievement. For many of our pupils, their sensory needs and lack of verbal communication can create a barrier to learning. Through additional training for parents, allowing them to mirror what is being used in school, we are seeing positive outcomes, with reduced anxiety, fewer incidences of challenging behaviour linked to communication and sensory seeking behaviours. This reduces the barriers to learning and improves the academic outcomes for pupils across all areas, including Literacy and Numeracy, as they are more ready to learn. The Extended Schools Programme has allowed us to extend the range of training programmes run and as parents have become more familiar with coming in for the coffee mornings, the training sessions have appeared less daunting to them."

Roddensvale Special School

#### 5.3 Irish Medium Extended Schools Funding

In 2016/17 clusters continued to deliver programmes designed to promote learning and awareness of the Irish language across schools and communities. The objectives were:

- a) to support post-primary pupils in years 9-12 to achieve 5+ GCSEs at A\*-C including Irish, with a particular focus on pupils entitled to Free School Meals or from areas of disadvantage;
- b) to develop parents' Irish language skills to enable them to better support their children's learning and to promote, within schools and communities, the importance of education and a culture of aspiration and expectations;
- c) to contribute to the Líofa 2015 aim of encouraging 5000 people to sign up to becoming fluent in Irish by 2015.

In 2016/17, a total of 31 Irish Medium clusters participated in this element of the Programme (See Appendix A). Clusters delivered a wide range of programmes for pupils, families and the wider community and reported many benefits.

"Thornhill College ran a "Lá Gaeltachta" experience on Sunday 8th May 2016. The rationale for this proposal was that A-Level students are no longer able to avail of Gaeltacht Courses at Easter to assist fluency and excellence in the Target Language. The course was developed by the Irish Department in Thornhill College, fine-tuned to improve spoken Irish language. After the course took place the following appraisal was recorded: "Appraisal: Oral feedback from students indicated that the day was a huge success with all entering in to the spirit (of speaking no English!) and ethos of the day on both an academic and enjoyment level. The timing, just a number of days before their Speaking Examination, was a perfect boost of confidence and fluency. The Speaking Component results and A2 grades were very pleasing and addressing this issue through self-evaluation was an integral part of the improved outcome. 90% of all A2 students of Irish achieved their Target Grade, with 3 students exceeding the grade projected. This innovative approach was also well received by the ETI during Thornhill's General Inspection and was highlighted as a great example of best practice.

It is not a coincidence that Thornhill College was awarded in 2016 the prestigious Ashbourne Shield/Sciath Mhic Giolla Bhríde, presented annually to the Grammar School in Northern Ireland which has the most fluent A level students of Irish."

**Outer North 1 Irish Medium Cluster** 

#### 5.4 External Partnerships

All schools and clusters engaged in a wide range of partnership working. This involved procurement of external delivery partners as well as third parties providing added-value to what the schools were offering, through the provision of advice, expertise, additional co-funding or technical support.

"Neighbourhood Renewal and NAMES cluster funding has been utilised effectively to improve and enhance the services within our school. Healthy eating, speech and language, Irish and Count, Read, Succeed are some areas where all funding has been managed, organised and accounted for to its fullest extent"

St Malachy's (Carnagat) Primary School

"Our local TACT cluster is co-funded for Speech and language and Barnardo's counselling with Colin Neighbourhood Early Intervention Programme. These have been highly successful programmes and have developed good relationships with the local community partnership; who are now working with us on a new El Sistema model across other Colin and Shankill Road schools. This programme will be evaluated by Queen's University to ascertain impact."

Holy Evangelists' PS

#### 6. PROGRAMME MANGEMENT

This section provides contextual information and evaluation of how the Extended Schools Programme was managed in 2016-2017 at both school and Education Authority level.

#### 6.1 Overview of Programme Management

In 2016-2017 the Extended Schools Programme consisted of:

- 548 schools received funding of which 12 were exiting the programme;
- 1 school declined the offer to participate in the programme;
- a budget of £10.65m was allocated by DE to the Extended Schools Programme.
  Of this:
  - £9.855m was allocated to EA for non-grant maintained integrated/voluntary grammar schools;
  - £200k was allocated to EA as a contribution for administrative/staff costs associated with EA support services to Extended Schools;
  - £598k was allocated directly by DE to grant maintained integrated/voluntary grammar schools (although these were subject to exactly the same programme procedures).
- all funding was allocated out to schools as per DE allocations;
- a total of 3,461 action were submitted on NIESIS and approved by EA. Of these:
  - 2,956 plans were submitted by schools
  - 505 plans were submitted by clusters
- schools were given a six week period up to the end of June 2016 to submit action plans for the 2016/17 financial year. This was extended for clusters to the end of September 2016. Exact figures are not available but approx. 80% of school plans were submitted before the set deadline however this figure was reduced for clusters.

#### 6.2 Action Planning – Schools and Clusters

Most schools are able to submit action plans within the time frame set out. When working with schools not able meet this time frame, EA officers take into account exceptional circumstances within the school such as absence of key staff (principal or co-ordinator). There are still a small number of schools which consistently require additional support to meet the programme deadlines. EA officers have noted that the quality of action plans submitted by schools continues to improve although there continues to be areas for development for some schools and clusters with regard to action planning. Two common areas identified are:

- the need for more detailed and updated baseline data especially where a school must demonstrate why established activities and services should continue to operate year on year;
- the need for some schools to develop more robust evaluation mechanisms to measure outcomes on action plans.

These two areas for development were also noted by the Regional Project Management Board (PMB) during meetings in 2016/17.

#### 6.3 School Co-ordination/Management

In a majority of schools participating in the programme the school will allocate a proportion of the Extended Schools budget to appoint a co-ordinator. In nursery schools and small primary schools however the ES budget is not large enough to make the cost of paying a co-ordinator viable. Some of the common success indicators and other issues identified by EA officers are set out below:

#### **Good Practice – common success indicators**

- The Principal sets a clear vision for the Extended Schools Programme in the school.
- Extended Schools is included in staff discussions about the school development plan.
- The Extended Schools co-ordinator has a platform to communicate with staff about the development and implementation of the programme. Staff provide evaluative information on pupil progress etc.
- The co-ordinator has a clear remit and has adequate to deliver this remit
- The Extended Schools co-ordinator has the opportunity to talk to other ES co-ordinators.

#### Less Effective Practice - common issues

- There is no clear vision for Extended Schools within the school.
- The Extended Schools Programme is viewed as a series of isolated activities assumed to be the sole responsibility of Extended Schools co-ordinator.
- Although the school completed the required evaluation documentation there is no fundamental review of the programme – the same programmes continue year on year because it is something the school has always provided.

#### Area for Development/Recommendation

#### Further development support for school

• Due to reduced capacity and pressure on resources within the Education Authority there has been limited opportunity to provide training and development support for newly appointed coordinators over the last 5 years. There is has also been reduced opportunities for schools to share practice and ideas for service delivery.

Any future model for the delivery of the programme by Dept. of Education and EA should ensure sufficient focus on capacity building within schools. This includes use of clusters to share practice.

#### 6.4 Management of Clusters

The majority of clusters function well and provide additional extended schools services and activities which are greater than the sum of what individual schools could provide. EA Officers spend a significant proportion of their work supporting clusters either through assisting with the set up or attending cluster meetings when required. It should be noted that in small clusters the appointment of a cluster co-ordinator is not required (nor financially viable) however this can leave the principal of a lead school – often a teaching principal – with an increased administrative workload.

The table below sets out some of the common factors noted by EA officers when working with Extended Schools clusters:

Good Practice – common success indicators	Less Effective Practice – common issues
<ul> <li>All schools have ownership of and</li> </ul>	<ul> <li>Decisions on the cluster programme are left</li> </ul>
participate in the cluster	until autumn term before discussions take
<ul> <li>Agreement on priority themes and</li> </ul>	place. Time pressures then leave less scope
programmes on an annual basis.	for new ideas and approaches to be
<ul> <li>Clarity on Lead school responsibility.</li> </ul>	developed and implemented.
<ul> <li>Structured calendar of meetings and</li> </ul>	<ul> <li>Cluster budget viewed in isolation and</li> </ul>
communication.	becomes an operational challenge – "how
<ul> <li>Links established with the community and</li> </ul>	do we spend this funding"?
other external agencies.	<ul> <li>Schools participate in the cluster solely on</li> </ul>
<ul> <li>Where appropriate a cluster coordinator is</li> </ul>	the basis of accessing the funding.
in post with sufficient time to carry out	
duties	
<ul> <li>Cluster co-ordinator has a remit for</li> </ul>	
development of the cluster as well as	
delivery/implementation duties.	

#### Area for Development/Recommendation

#### Make use of existing practice

 Guidance on effective clustering, including examples of existing practice, should be made available to schools.

"We have an outstanding cluster group that has developed year by year and provided wonderful opportunities for our children. We work closely together and share ideas and good practice. We learn from each other and collaborate in making our programmes the best that they can be. The pupils in the four neighbouring schools have formed friendships that have lasted in secondary schools. Grandparents have been reunited with friends from the past through various programmes. We share facilitators and transport. We monitor the programmes regularly and meet and plan for the following year. There is a fantastic relationship between the four schools in the cluster at all levels."

Strabane Cluster (Sion Mills/Clady/Victoria Bridge)

#### 6.5 Consultation with Schools

As well as ongoing feedback from schools via contact with EA officers, a consultation process was initiated at the end of the 2016-2017 year. This was with a view to informing management of the Extended Schools Programme in 2017-2018. The feedback from schools was as follows:

a) support for the principle of closely aligning the Extended Schools action planning process with the internal school development planning process;

- b) the monitoring and evaluation processes should be reviewed to remove repetition and reduce the bureaucratic burden on schools;
- c) schools are willing to continue to work with EA officers to further develop the management of the programme.

#### Area for Development/Recommendation

#### Continue consultation with schools regarding the delivery model for ES programme

The Education Authority should continue to work closely with schools with streamline the delivery model for Extended Schools. This should include reconvening the principals group to provide advice on changes such as the 2017/18 Annual Report.

#### 6.6 Education Authority

Against the backdrop of ongoing restructuring and reduction of staff the EA made the following changes to how the programme was managed in 2016/17:

#### 1. Project Management Board (PMB)

A single Project Management Board (PMB) was established replacing 5 regional PMB's. The panel consisted of representation from the following organisations: Council for Catholic Maintained Schools (CCMS), Governing Bodies Association GBA, NI Council for Integrated Education (NICIE) and Comhairle Na Gaelscolaiochta (CNaG). There were 11 PMB meeting and all were chaired by an EA Advisor. EA officers presented all plans for approval however PMB reviewed a sample of these plans in detail. The sample of plans was identified using criteria agreed by the PMB and included reviewing action plans for new schools and action plans with a significant budget expenditure. Minutes which included the decisions taken regarding action plans presented, were recorded for all PMB meetings.

#### 2. Monitoring visits

Up to 2015/16 all extended schools received a monitoring visit by an EA officer. For 2016/17 the risked based methodology for monitoring visits was agreed with DE. A sample of approximately 20% of extended schools received a monitoring visit. All visits were recorded.

#### 3. Allocation of funding to schools

Extended Schools funding was allocated out to schools via five LMS offices (except in the case of VG and GMI schools which receive funding directly from DE). A review of this process identified a number of procedural differences across the five offices. EA officers will continue to work with finance colleagues to implement a consistent approach for the allocation of finances to schools and clusters.

#### **Area for Development/Recommendation**

#### Continue a risk based approach to management of the programme:

The Education Authority should continue to operate a risk based approach to management of the programme. For the majority of schools the Extended Schools programme is well established in the life of the school. All schools require EA support to deal with routine queries associated with the programme however EA resources should be focused on development support for schools and cluster most in need. eg. New Schools.

#### Need to review financial processes within EA

Consistent EA financial processes should be introduced for the ES programme.

#### 7. EVALUATION OF THE IMPACT OF THE EXTENDED SCHOOLS PROGRAMME

The aim of the Extended Schools Programme as outlined in the "Extended Schools (schools, families, communities – working together)" document is:

'To reduce underachievement and improve the life chances of children and young people by enhancing their educational development and fostering their health, well-being and social inclusion through the integrated delivery of the support and services necessary to ensure that every child has the best start in life.'

The tables below set out the benefits and outcomes of the ES programme for Learners, Parents, Schools and Community. Benefits of the programme are accompanied by evidence statements as well as extracts taken directly from 2016/17 school and cluster annual reports.

#### 7.1 Benefits/Outcomes for Learners

EV	IDENCE	ANNUAL REPORT STATEMENTS
•	Schools reported quantitative and qualitative evidence in Annual Reports to demonstrate improved pupil attainment.	After analysing the baseline and summative Better Reading Partnership data, significant improvement in individual's reading ages can be observed. Maths Recovery sessions have demonstrated marked gains for those pupils involved. An assessment tool was purchased to help quantify the progress individuals made. In addition to these gains, the Miniversity Club provides consolidation of content taught during the school day; learning experiences are extended and broadened.  Cavehill PS
	A total of 80% of schools reported in their Annual Report they had "strong" evidence that their Extended Schools Programme reduced underachievement.	English and Maths Clinics focused solely on pupils who were resitting modules. Of the 40 pupils who attended the Clinics 79% improved their Modular Result. Of the 130 pupils who attended coursework club, 71% showed sustained or improved results from Assessment 1 to Assessment 2.  Ballymoney HS
	Schools continue to provide targeted literacy and numeracy activities and these represented 17% of all programmes delivered. Literacy remains the most popular category of support.	100% of pupils showed increased reading ages based on the Salford Reading test after the Reading Partnership programme.  Clonalig PS  Out of the 40 students that attended the programme 36 students reading age increased as a result of the programme. Some increases were by a few months but more notable increases ranged from 1year and 9 months to the greatest increase being 4 years and three months.  St Mark's HS, Warrenpoint

 EA officers have noted the increasing use of commercial packages such as Accelerated Reader or specific support programmes such as Reading Partnership as a means to provide additional literacy and numeracy support. Accelerated Reading scores indicate average improvements in attainment in reading comprehension for each year group Y3/4: +8 months, Y5:+4 months, Y6/7: +3 months.

**Glendermott PS** 

 During monitoring visits schools commented that such programmes can be delivered effectively in an extended school environment and provide quantitative evidence of progress. Paired Reading and Accelerated Reading scores show a vast improvement in English reading since Term 1. The average progress made in 6 weeks of paired reading was 2 years.

Gaelscoil Eadain Mhoir Primary School, Bandywelll

 The majority of schools report evidence that Extended Schools Programmes contributes to improved attendance. As a whole school our average class attendance is 96% which was above the N Ireland average. Support through ES has allowed us to target 2 children who were below 90% attendance. Their attendance showed an improvement when they attended our multi skills and art activities.

St Mary's PS, Stewartstown

Our Fresh Start programme has continued to keep our average attendance to 97%. Only 5% of our pupils have attendance below 90%. This has been commended by the EWO.

Whitehouse PS, Newtownabby

# 2. Targets help at those in need to reduce barriers to learning.

#### **EVIDENCE ANNUAL REPORT STATEMENTS** Close contact with class teachers has ensured the Baseline information on the action plans children attending the Homework Club have been specifies how schools are targeting need targeted as they struggle with their literacy and within their programmes. numeracy. They receive one on one help and support in the Homework Club. St Patrick's PS , Belfast Our maths catch up programme has been very successful this year. Attitudinal questionnaires tell us that pupils perceptions of the subject changed dramatically and their standardised scores also show improvement in their understanding. Feedback from pupils, parents and staff has been very positive. Underachievement in this subject has been reduced. Strabane PS Schools can provide evidence in their Annual Programmes such as reading partnership and Mathletics target underachieving pupils which in turn raises the Report of the positive impact on targeted overall standards of the school. 85% of targeted pupils groups of pupils. are no longer underachieving. St Patrick's PS, Cullyhanna SALT rescreening results have already highlighted that all children have improved significantly with 13/15 children now at an age appropriate level. St Therese Primary School Galliagh

- Schools (and clusters) increasingly engage external services to meet the needs of pupils and families. Examples include speech and language, counselling and family support.
- Provision of services has increased from 6% of total programmes in 2015-2016 to 8% in 2016-2017.

From April 2016 to December 2016, 52 new pupils received Counselling support with 37 receiving full intervention and 15 receiving a brief consultation; 31 pupils were discharged from the programme

Colin Area Cluster

The counselling service has been an invaluable asset to the most vulnerable families in our community. We have used this service for long term and short term issues that have arisen. Parents feel much more comfortable with their children using this service as the surroundings are familiar and access to the service is more convenient.

**Rosemount PS** 

 91% of schools stated they had "strong" or "some"" evidence that their Extended Schools Programme is monitoring identified/targeted children. For those children who were targeted in the Homework Club either as the 'squeezed middle' or identified underachievers. The target for each of these groups was for 50% of pupils to improve by 1 Stanine and no pupil to reduce from their May 2016 Stanine band. Regarding the 'squeezed middle' we reached our target of 14 of the 28 pupils improving their Stanine band by at least one.

St Mary's Primary School Newcastle

# 3. Benefits learners through provision of additional opportunities.

#### **EVIDENCE**

Extended Schools offer additional opportunities for pupils and families that they would otherwise not access. Schools are able to refer to evidence of positive impact through teacher and parent feedback. Schools can respond to emerging/changing trends in school and the local community. Examples include: mental health provision, Drugs and Alcohol awareness, Internet Safety and use of Social Media.

#### **ANNUAL REPORT STATEMENTS**

START YOUR OWN BUSINESS Programme allowed pupils to experience the challenge of setting up and running a company; in the Young Enterprise fashion. They chose a name for it; decided on a product; participated in workshops to design and make the products then sought opportunities to sell their product. Like many of the other ES activities; pupils benefited from developing new skills; work together in a team and developing their self-esteem and confidence.

Lisneal College

The school set up a link with Linking Generations
Northern Ireland and a local residential home. The P7
pupils engaged in a Dementia awareness session at the
start of the programme. Through the medium of art the
children explored the theme of memories through the
years. The completed artwork was displayed in the
residential home.

Elmgrove PS

## 4. Improves the physical health and well-being of pupils.

#### **EVIDENCE**

- Almost all schools and clusters (95%) provided "strong" or "some" evidence that extended schools is fostering health and well-being.
- Schools provide evidence of increased numbers of pupils and parents engaging in physical activities. A total of 33,862 pupils and parents participated in or availed of health related programmes including sport, health promotion and fitness programmes.
- Schools are responding to emerging community issues. EA officers have noted an increase in the provision of counselling and family support linked to supporting the emotional health and well-being of pupils and family.

#### **ANNUAL REPORT STATEMENTS**

We have at least 150 children taking part in additional regular exercise each week through Extended schools activities and many children have decided to join local sports clubs outside of school.

St Anthony's PS Craigavon

Our Extended Schools Programme has led to an increase in the number of children; young people and adults taking part in regular physical activity. At least 80% of our children have attended our fitness programmes, in particular through Junglenastix/gymnastics (82), Streetwise Circus Skills (20) and Playsport NI (85 places). Many parents report that their children love these clubs and that they are a great way to get active.

Woodlawn PS, Carrickfergus

Our Health and Well Being programme was designed and tailored for a Y5 class who had a variety of emotional social and behavioural issues. The School worked with the Well Being Centre and along with the Facilitator and Class Teacher a six week programme was designed to meet the needs (anxiety management) of the year group.

St Colmcille's PS Claudy

Art therapy has been very successful this year as there is a huge focus on mental health at the minute in this local area especially. We feel we are giving children the tools they need to be able to deal with things they may experience in their day to day lives.

Christ The King PS Omagh

# 5. Provides positive outcomes for pupils through parental involvement.

#### **EVIDENCE**

- Schools have reported that parents' attitudes to school have improved as a result of engagement through Extended Schools Programmes.
- 74% of schools assessed themselves as having "strong" evidence that extended schools supports parents to understand the development needs of their children through parent groups, support and guidance for parents for use at home etc.

#### **ANNUAL REPORT STATEMENTS**

We are particularly proud of the positive impact having a Parent liaison officer has had on school in general. It has meant that we are much better able to communicate with parents. This staff member has the dedicated time to directly contact parents by phone or face to face. Parents report in the recent questionnaire on this positively and also we see greater numbers of parents in attendance at events and classes.

Mount St Catherine's PS, Armagh

The Parents as Partners programme gave hard to Reach parents the confidence to become more involved in their child's learning. Teachers were able to offer advice and guidance to these parents which in turn gave them a better understanding of the development needs of their child. Parents also attended homework club which provided teachers with the opportunity to offer guidance on how to approach homework tasks and reading activities which many parents were unsure of.

St Mary's Star of the Sea PS

#### **AREAS FOR DEVELOPMENT**

- Some schools need EA support to provide detailed and updated baseline data especially where the school must demonstrate why established activities and services should continue to operate year on year;
- Some schools need EA support to develop more robust evaluation mechanisms to measure outcomes on action plans.

#### 7.2 Benefits/Outcomes for Parents

1. Increases parental involvement in schools.	
EVIDENCE	ANNUAL REPORT STATEMENTS
An additional 15% of cluster funding is allocated specifically for parental engagement. The number of parents participating in extended school programmes increased from 21, 857 in 2015-2016 to 26,727 in 2016-2017.	With a cumulative total of 500 parents or carers attending at least one activity this year we feel that Extended Schools funding has been effective in encouraging parents to take an active role in their child's learning and school experiences. As a school parental engagement in learning is something we continually focus in on; as many of our parents had negative school experiences themselves as a child.  Ballysally PS
<ul> <li>Schools view engagement of parents even on the most informal level as a positive step. Activities that are not directly linked to children's learning are offered by schools as a means to get parents "through the door".</li> <li>Teachers have commented that the programme offers more opportunities to engage parents.</li> </ul>	The increased number of parents volunteering to assist with PTA activities and school based events has increased in recent years which has had a positive impact on the whole community. This year's successes include the very well attended PSATHS Sessions; Irish Language Homework clubs; Speech and Language workshops; Christmas Fayre; 10 race and Sacramental celebrations. The further development of the school website and Sea Saw have created opportunities for parents to engage with the staff.  St Columbkille's PS Omagh
<ul> <li>There is an increase in the examples of parents volunteering to help through Extended Schools programmes.</li> </ul>	We have used parent helpers in the parent as partners programme to organise and manage the library and this has led to more regular reading amongst KS1 and KS2 pupils.  St Mary's Star of the Sea PS
2. Helps parents to better understand their	children's learning.
EVIDENCE	ANNUAL REPORT STATEMENTS
Schools have used a range of innovative methods to engage parents. Anecdotal feedback from schools would indicate that parents are more likely to engage in joint activities with their children. An analysis of target group categories shows that 10% of activities are "pupil and parents" whereas only 2% are categorised as "parents" only.	This year we continued to organise a number of parent and child workshops focusing on cookery; art and music activities as part of our Extended Schools Programme - we engaged a number of specialists to come into our school at the end of the normal after schools session and an additional 60min session of Me and My Child was scheduled - there was a huge up take of these activities and parents really enjoyed the opportunity to engage with their child in a fun education activity.

**Areillian NS** 

- Parents are becoming more aware of factors that influence children's learning.
   Examples of this include:
  - the importance of attendance on their children's learning;
  - the positive impact of home support on learning.

Information sessions and training for parents has increased parental awareness of the importance of regular attendance at school.

**Carnhill PS Derry** 

Parents taking part in the accredited courses and essential skills courses are now aware of the skills needed for their children to be able to learn successfully at school. Therefore the support ripples throughout the family.

St Patrick's PS ,Belfast

The Parents have become really engaged in our Bedtime Book Lending scheme and read to their children on a regular basis.

Hope NS, Belfast

 Schools reference evidence from parental questionnaires to show that parents are more confident to assist their child at home and feel encouraged to discuss with school staff. The questionnaires returned by parents of children who participated in Mad for Maths and Reading Partners stated that their children all spoke highly of the clubs. Parents stated that due to attending these clubs; numeracy and literacy homeworks were being approached at home in a much more positive and confident manner. Parents could clearly see the improvement their children were making through attending these extended schools clubs.

Ballykeel PS

# 3. Provides support for parents and families in need.

# EVIDENCE

# There are an increasing number of services being provided to pupils and parents. Schools are getting better at responding to the needs of parents. Examples include home/school liaison opportunities, family support and parent co-ordinators. Nursery schools are noted to be particularly effective at integrating this into the school ethos.

 Schools/clusters provide evidence of positive impact on target groups – newcomer families.

#### **ANNUAL REPORT STATEMENT**

Parents who themselves or whose children were experiencing significant level of needs or difficulties accessing the learning environment were given additional support through our parenting programme, and in some cases individual support and advice was provided, for example, assistance with behaviour support and using visual supports at home. The story/maths sacks are a completely age appropriate and child-centred way of promoting a range of underlying skills and concepts.

Ravenscroft NS, Belfast

We have the highest number of newcomer children and adults in the Dungannon area. We are able to offer English language classes to these adults. They are more relaxed when attending school for appointments etc and they have stated they are able to access much more by being able to communicate. If they need assistance then we can offer this as we have an EAL tutor on our premises.

**Coalisland Cluster** 

#### 4. Improves self-esteem of parents **EVIDENCE ANNUAL REPORT STATEMENT** Our Parent Support Worker has been instrumental in Schools/clusters offer a range of organising a wide range of support mechanisms within programmes for parents to reflect identified our school. From the beginning of the school year she needs. These include formal qualifications has focused much of her attention on the families from such as First Aid and IT programmes which the foundation stage... This has meant that parents are enhance employability through to tailored building their sense of self confidence and are beginning support for parents to help children at to seek training and experience in the areas of their lives home. that they see a need for John Paul II Primary School Parents worked with pupils at Literacy, Numeracy and A common outcome from parental ICT After School clubs. They reported that they learned involvement is the improved self-esteem more about how to help their pupils with Literacy; and confidence of parents. This is reflected Numeracy and ICT tasks. They also reported that they in parental and staff feedback.

enhanced their own Literacy, Numeracy and ICT skills and gained confidence in using ICT in a range of ways.

St Finlough's PS, Limavady

#### AREAS FOR DEVELOPMENT

- Sustained parental involvement remains a challenge schools have noted that the development needs of pupils in early years has increased as has the need for parental support.
- Identify common success factors and share examples of good practice.

#### 7.3 Benefits/Outcomes for Schools

1. Impacts positively on school development priorities.		
EVIDENCE	ANNUAL REPORT STATEMENT	
<ul> <li>All action plans submitted on the extended schools system specify a link to the school development plan.</li> <li>84% of schools categorised the impact on School Development as "significant".</li> <li>Schools provided details on their Annual Report as to how the programme impacted positively on the school development plan.</li> <li>During monitoring visits to extended schools in 2016-2017 EA officers reported that schools are making clear connections between Extended Schools and the school development process.</li> </ul>	The Extended Schools Programme within Brookfield this year has had significant impact on pupils; parents and staffs. The HSL programme has allowed parents to access supports and strategies to support their child's individual needs which in-turn has led to better engagement in school and with school.  Brookfield Special School  ETI also commented in November 2015, "the very effective targeting of extended schools funding to support the development of the children's literacy and numeracy."  Harpur Hill PS, Coleraine  ETI evaluated the school as sustaining its outstanding category our extended schools programme underpins this attainment.  Edwards PS, Castlederg	

# 2. Clustering helps schools to build relationships, share practice and provide additional support to pupils, family and community.

#### **EVIDENCE ANNUAL REPORT STATEMENT** Through our work in the cluster, we endure continuity of In 2016-2017 99% of schools participating in provision for parents in the locality. The Jigsaw team the programme entered into a cluster provide programmes and opportunities for parents from arrangement. different schools to meet. We try to offer clubs from Schools have reported that working with companies that operate in the local area and children other schools has improved relationships use these facilities outwith school. Parents across the and has led to partnership working in other cluster are offered support in Literacy, Numeracy and programmes such the Shared Education ICT. Programme and CPD. Camphill PS Further Development of links with the other schools has Many clusters are engaging with statutory enhanced and strengthened each participating school. and voluntary organisations to deliver coeg. Taughmonagh PS and Harberton School are now ordinated programmes and services to meet linked in a shared education project where there is emerging needs in the community. Examples sharing of expertise and skills between the staff. include mental health provision. **Belfast Special Schools 2 Cluster**

# 3. Encourages schools to use innovative approaches to engage pupils and parents.

EVIDENCE	ANNUAL REPORT STATEMENT
<ul> <li>During monitoring visits some schools</li> </ul>	Talk To Our Babies is an innovative early language
reported that the Extended Schools	development programme aimed at pre-school children
Programme offers the possibility to try new	and their families with the aim of improving language
racas and approaches that may not be	skills and making children more school ready with the
otherwise feasible. There are many	skills to learn and understand.
examples of schools using innovative	Waterside 1 Cluster
approaches to engage learners.	

## 4. Develops teaching and non-teaching staff.

EVIDENCE	ANNUAL REPORT STATEMENT
<ul> <li>Annual Reports provided evidence that staff have improved skills and knowledge as a result of the Extended Schools Programme.</li> </ul>	Incredible Years has percolated down through the school and all staff use this excellent approach with the children. By providing for their most basic nurturing needs we can move on to address higher learning targets with the children.  Glenbank NS, Newtownards
<ul> <li>Clusters have been able to avail of staff training for the purposes of delivering an extended school programme. Examples of this include completion of Maths Recovery courses and IZAK 9 Training in order to deliver after school maths.</li> </ul>	We work very closely with other schools in the area to enhance community services and build strong community linksWe trained with cluster nursery to support new initiatives and we share resources; strategies and ideas to support staff development and children/families learning.  Inner East Belfast Cluster
Extended schools co-ordinators have reported on new skills and areas of knowledge – managing a budget, co- ordinating meetings with other schools, writing up evaluation reports.	The improvement and depth of learning has been improved across both literacy and numeracy. Staff knowledge of managing and using data from the literacy and numeracy programs has improved and we use the data to inform future planning and target setting for our next academic year SDP. Co-ordinators

	skills improved and are reported regularly at staff meetings Walker Memorial PS
5. Improves the Learning Environment.	
EVIDENCE	ANNUAL REPORT STATEMENT
<ul> <li>Schools provided evidence of how an investment in physical resources has benefited learning for pupils and parents.</li> <li>Examples include:         <ul> <li>Purchase and sharing of learning resources;</li> <li>IT resources for use after school/evening</li> <li>outdoor classroom for early years;</li> <li>Parent facilities</li> </ul> </li> </ul>	Our extended schools programme has enhanced the learning environment as pupils are able to access a wider range of learning activities. The after school sporting activities enable pupils to extend their physical experiences and they benefit from working with a male member of staff. Lending resources out enables learning experiences from school to be continued in the home.  New Lodge NS
<ul> <li>In best practice schools are able to articulate clearly how this investment contributes to a longer term school development priority.</li> </ul>	Careful planning and allocation of resources has resulted in custom planned programmes which meet the needs of both our school and local community as best as we can  Newbuildings Primary School

#### AREA FOR DEVELOPMENT

The need for closer alignment with the School Development Planning process

# 7.4 Benefits/Outcomes for Communities

1. Schools recognise the importance of involving the community in the life of the school and the positive impact this has on pupils.	
EVIDENCE	ANNUAL REPORT STATEMENT
<ul> <li>22% of programmes/services delivered in 2016-2017 focused on the high level outcome "Contributing Positively to Community".</li> </ul>	Now in its 11th year in St Marys ES is part of the fabric of so much that we incorporate to allow our whole school community to function to the best of its ability. It serves as the perfect gate-way to encourage a healthy balanced and enriched curriculum for the children and well as a spring-board for parental interest and involvement.  St Mary's PS, Stewartstown
<ul> <li>Annual Reports contain examples of schools and cluster work in partnership with community groups to contribute to meeting community priorities. These include Neighbourhood Renewal priorities.</li> </ul>	We met regularly with local community groups including Urban Villages / Health Forum / TRIAX / An Chultúrlann to ensure we are not duplicating services whilst also ensuring we are offering co-ordinated support to those who need it.  Gaelscoil Eadain Mhoir Primary School

# 2. The school can be the hub of the community. A resource for the community as well as a delivery point for programmes and services for the community.

EVIDENCE	ANNUAL REPORT STATEMENT
<ul> <li>There has been a noted rise in the number</li> </ul>	Historically he programme has enabled us to work
of services such as family support, speech	with our local Surestart group a relationship which
and language etc. delivered. In many cases	continues with regard to signposting those parents in
the schools and providers agree that the	need of support for themselves and/ or their children.
school is best place to provide services	The continued funding of a speech therapist via the
directly to pupils eg. speech and language.	cluster group has enhanced and extended the work
	already done by Surestart and other community
	groups
	Bligh's Lane NS

#### AREAS FOR DEVELOPMENT

 Cluster should be encouraged to link closely with other strategic partnership approaches to improve integration of service delivery. Examples of this include Community Planning Area Learning Communities and Shared Education

#### 8. SUMMARY OF AREAS FOR DEVELOPMENT/RECOMMENDATIONS

Analysis of the 2016/17 Extended Schools Programme has identified the need for:

#### A closer alignment with the School Development Planning process

The Education Authority, in consultation with schools, should review how the Extended Schools programme can merge into the School Development process. This should include reviewing the current action planning and evaluation formats to ensure these are consistent with common school SDP formats. This would further encourage schools to see the Extended Schools Programme as an integral part of School Development.

[Summary of findings from 2016-17 – Impact on SDP, Page 14]

#### A review of the evaluation requirements for schools

A review of the current Annual Report format should be undertaken to make the report more concise and less repetitive. The focus should remain on ensuring the report demonstrates the positive outcomes. The updated format should be implemented in consultation with schools and with agreement of the Department of Education.

[Summary of findings from 2016-17 – Meeting Programme's Core Objectives, Page 16]

#### An updated external evaluation

The most recent ETI inspection of the ES programme was published in July 2010. Consideration should be given to an updated external/independent evaluation of the programme.

[Summary of findings from 2016-17 – Meeting Programme's Core Objectives, Page 16]

#### Further development support for schools

#### ... to build capacity

Due to reduced capacity and pressure on resources within the Education Authority there has been limited opportunity to provide training and development support for newly appointed coordinators over the last 5 years. There is has also been reduced opportunities for schools to share practice and ideas for service delivery.

Any future model for the delivery of the programme should include sufficient focus on capacity building within schools. This includes use of clusters to share practice.

[Programme Management - School Co-ordination/Management, Page 22]

#### ...to improve effectiveness of Clusters

Guidance on effective clustering, including examples of existing practice, should be made available to schools.

[Programme Management - Management of Clusters, Page 23]

Where appropriate clusters should be encouraged to link closely with other strategic partnership approaches to improve integration of service delivery. Examples of this include linking with Community Planning, Area Learning Communities and Shared Education partnerships.

[Evaluation of Impact - Benefits/Outcomes for Communities, Page 35]

#### ...to improve effectiveness of action planning

Some schools need EA support to provide detailed and updated baseline data - especially where a school must demonstrate why established activities and services should continue to operate year on year.

Some schools need ES support to develop more robust evaluation mechanisms to measure outcomes on action plans.

[Action Planning – School and Clusters, Page 21 & Evaluation of Impact – Benefits/Outcomes for Learners, Page 30)

#### ...to assist schools with parental engagement

Sustained parental involvement remains a challenge – schools have noted that the development needs of pupils in early years have increased as has the need for parental support. Common success factors and examples of practice should be made available to schools.

[Evaluation of Impact - Benefits/Outcomes for Parents, Page 32]

#### Continued consultation with schools regarding the delivery model for Extended Schools

The Education Authority should continue to work closely with schools with regard to streamlining the delivery model for Extended Schools. This should involve reconvening the principals focus group to provide advice and feedback on changes such as the updated 2017/18 annual report format.

[Programme Management - Consultation with Schools, Page 24]

#### Further development the "risk based" approach to EA's management of the programme

The Education Authority should continue to operate a risk based approach to management of the programme. For the majority of schools the Extended Schools Programme has matured and is well established in the life of the school. All schools require EA support to deal with routine queries associated with the programme however EA resources should be focused on development support for schools and cluster most in need. eg. New Schools.

[Programme Management – Education Authority, Page 25]

DENI Ref. No	Extended Schools 2016/17	Core Allocation	15% Clustering	15% Parenting	Total Allocation
Rei. No	2010/17	Allocation	Incentive	Strand	Allocation
	DE.	LEAST DECK		Ottalia	
	BE	LFAST REGI	ON	T	
1010063	CURRIE PRIMARY SCHOOL	£14,079	£2,112	£2,112	£18,303
1010146	EUSTON STREET PRIMARY SCHOOL	£19,843	£2,976	£2,976	£25,795
1010140	FORTH RIVER PRIMARY	219,043	22,910	22,970	223,793
1010205	SCHOOL	£15,798	£2,370	£2,370	£20,538
1010221	SPRINGFIELD PRIMARY SCHOOL	£14,023	£2,103	£2,103	£18,229
1010221	ELMGROVE PRIMARY	214,023	22,103	22,103	210,229
1010255	SCHOOL	£24,681	£3,702	£3,702	£32,085
1010266	SEAVIEW PRIMARY SCHOOL, BELFAST	£21,884	£3,283	£3,283	£28,450
1010200	NETTLEFIELD PRIMARY	221,004	20,200	20,200	220,430
1010267	SCHOOL	£20,353	£3,053	£3,053	£26,459
1010282	CARR'S GLEN PRIMARY SCHOOL	£20,617	£3,093	£3,093	£26,803
1010202	TAUGHMONAGH PRIMARY	220,017	20,000		220,000
1010301	SCHOOL	£16,971	£2,546	£2,546	£22,063
1010307	SPRINGHILL PRIMARY SCHOOL	£12,492	£1,874	£1,874	£16,240
	EDENBROOKE PRIMARY	~12,102	2.,0.	21,071	210,210
1010323	SCHOOL	£17,878	£2,682	£2,682	£23,242
1010325	LIGONIEL PRIMARY SCHOOL	£14,645	£2,197	£2,197	£19,039
	CAVEHILL PRIMARY	211,010		22,:0:	2.0,000
1010831	SCHOOL	£21,316	£3,197	£3,197	£27,710
1013018	KNOCKNAGONEY PRIMARY SCHOOL	£17,878	£2,682	£2,682	£23,242
	BLACKMOUNTAIN PRIMARY				,
1016059	SCHOOL  DONEGALL ROAD PRIMARY	£13,738	£2,061	£2,061	£17,860
1016060	SCHOOL	£16,441	£2,466	£2,466	£21,373
	BALLYSILLAN PRIMARY	,			
1016076	SCHOOL FANE STREET PRIMARY	£13,796	£2,069	£2,069	£17,934
1016205	SCHOOL	£16,630	£2,494	£2,494	£21,618
	BLYTHEFIELD PRIMARY				
1016207	SCHOOL DUNDELA INFANTS	£9,071	£1,361	£1,361	£11,793
1016242	SCHOOL	£19,200	£2,880	£2,880	£24,960
	GLENWOOD PRIMARY		00.400	00.400	000.010
1016485	SCHOOL MALVERN PRIMARY	£23,320	£3,498	£3,498	£30,316
1016498	SCHOOL	£9,676	£1,451	£1,451	£12,578
1016499	BOTANIC PRIMARY SCHOOL	£16,327	£2,449	£2,449	£21,225
	WHEATFIELD PRIMARY	2.0,02.			
1016532	SCHOOL	£13,058	£1,959	£1,959	£16,976
1010002	LOWWOOD PRIMARY	£13,000	£1,939	£1,909	£10,976
1016537	SCHOOL	£16,857	£2,528	£2,528	£21,913
1016604	HARMONY PRIMARY SCHOOL, BELFAST	£16,744	£2,512	£2,512	£21,768
1010004	BUNSCOIL MHIC	210,744	£2,012	22,012	221,700
1016647	REACHTAIN	£8,617	£1,293	£1,293	£11,203

1016655		VICTORIA DARIC PRIMARY	I I			
HOLV CROSS BOYS  PRIMARY   E21,675   E3,251   E3,251   E28,177	4040055	VICTORIA PARK PRIMARY	COO 077	CO 4 47	CO 4.47	007.074
PRIMARY SCHOOL   E21,675   E3,251   E3,251   E28,177	1016655		£20,977	£3,147	£3,147	£27,271
1030194   BELFAST						
OUR LADY'S PRIMARY   E20,750   E3,113   E3,113   E26,976	4000404		004.075	00.054	00.054	000 477
1030326   SCHOOL, BELFAST   £20,750   £3,113   £3,113   £26,976	1030194		£21,675	£3,251	£3,251	£28,177
HOLY ROSARY PRIMARY   E22,111   E3,317   E3,317   E28,745	4000000		000 750	00.440	00.440	000.070
1030327   SCHOOL	1030326		£20,750	£3,113	£3,113	£26,976
HOLY CROSS GIRLS' PRIMARY SCHOOL,  1030331 BELFAST  1036041 MERCY PRIMARY SCHOOL  215,912 £2,387 £2,061 £1,860  1036042 PRIMARY SCHOOL  217,839 £2,676 £2,676 £2,676 £23,191  25 MARY'S STAR OF THE  1036048 SEA PRIMARY SCHOOL  25 T HERESS OF LISIEUX  1036132 PRIMARY SCHOOL  27 ST MARY'S PRIMARY  1036132 PRIMARY SCHOOL  21 ST MARY'S PRIMARY  1036388 SCHOOL, DIVIS ST  21 ST MARY'S PRIMARY  1036388 SCHOOL, DIVIS ST  21 ST MARY'S PRIMARY  1036466 SCHOOL, BELFAST  25 SCHOOL, BELFAST  26 SCHOOL, BELFAST  27 SCHOOL, BELFAST  27 SCHOOL, BELFAST  28 SCHOOL, BELFAST  28 SCHOOL, BELFAST  29 SCHOOL, BELFAST  20 SCHOOL, BELFAST  20 SCHOOL, BELFAST  21 ST MERCY SPRIMARY  20 SCHOOL, BELFAST  21 ST KEVIN'S PRIMARY  21 SCHOOL, BELFAST  22 SCHOOL, BELFAST  25 SCHOOL, BELFAST  26 SCHOOL, BELFAST  27 SCHOOL, BELFAST  27 SCHOOL, BELFAST  28 SCHOOL, BELFAST  29 SCHOOL, BELFAST  20 SCHOOL, BELFAST  21 SCHOOL, BELFAST  21 SCHOOL, BELFAST  22 SCHOOL, BELFAST  25 SCHOOL, BELFAST  26 SCHOOL, BELFAST  27 SCHOOL, BELFAST  28 SCHOOL, BELFAST  27 SCHOOL, BELFAST  28 SCHOOL, BELFAST  27 SCHOOL, BELFAST  28 SCHOOL, BELFAST  27 SCHOOL, BELFAST  27 SCHOOL, BELFAST  27 SCHOOL, BELFAST  28 SCHOOL, BELFAST  29 SCHOOL, BELFAST  29 SCHOOL, BELFAST  20 SCHOOL, BELFAST  20 SCHOOL, BELFAST  21 SCHOOL, BELFAST  22 SCHOOL, BELFAST  23 SCHOOL, BELFAST  24 SCHOOL, BELFAST  25 SCHOOL, BELFAST  27 SCHOOL, BELFAST	4000007		000 444	00.047	00.047	000 745
PRIMARY SCHOOL   1303031   BELFAST   £13,738   £2,061   £2,061   £17,860     1036041   MERCY PRIMARY SCHOOL   £15,912   £2,387   £2,387   £2,086     1036042   PRIMARY SCHOOL   £17,839   £2,676   £2,676   £23,191     1036048   ST WINCENT DE PAUL   ST MARYS STAR OF THE     1036048   SEA PRIMARY SCHOOL   £11,301   £1,695   £1,695   £14,691     1036132   PRIMARY SCHOOL   £11,301   £1,695   £1,695   £14,691     1036132   PRIMARY SCHOOL   £21,865   £3,280   £3,280   £28,425     1036338   SCHOOL, DIVIS ST   £11,755   £1,763   £1,763   £15,281     1036466   ST MARY'S PRIMARY   £20,599   £3,090   £3,090   £26,779     1036471   SCHOOL, BELFAST   £11,697   £1,755   £1,755   £15,207     1036505   SCHOOL, BELFAST   £11,697   £1,755   £1,755   £15,207     1036505   SCHOOL, BELFAST   £18,671   £2,801   £24,801   £24,273     1036566   SCHOOL   £23,728   £3,559   £3,559   £3,569   £3,0846     1036566   SCHOOL   BELFAST   £23,728   £3,559   £3,559   £3,569   £3,646     1036566   SCHOOL   BELFAST   £23,750   £3,563   £3,563   £3,633   £30,876     1036578   SCHOOL   BELFAST   £22,670   £3,401   £29,472     1036578   SCHOOL   BELFAST   £22,670   £3,401   £3,401   £29,472     1036602   SCHOOL   BELFAST   £22,670   £3,401   £3,401   £29,472     1036602   SCHOOL   BELFAST   £24,242   £3,636   £3,636   £31,514     1036602   SCHOOL   BELFAST   £19,407   £2,911   £2,911   £25,229     1036621   SCHOOL   BELFAST   £19,407   £2,911   £2,911   £25,229     1036623   SCHOOL   BELFAST   £19,407   £2,911   £2,911   £25,229     1036624   SCHOOL   BELFAST   £19,407   £2,911   £2,911   £2,92,937   £2,452     1036628   SCHOOL   BELFAST   £19,578   £2,337   £3,637   £3,637   £3,637   £3,637   £3,637   £3,636   £3,637   £3,637   £3,637   £3,637   £3,637   £3,637   £3,637   £3	1030327		£22,111	£3,317	£3,317	£28,745
1030331   BELFAST						
1036041   MERCY PRIMARY SCHOOL   £15,912   £2,387   £2,387   £20,686   ST VINCENT DE PAUL   £17,839   £2,676   £2,676   £23,191   ST MARY'S STAR OF THE   1036048   SEA PRIMARY SCHOOL   £11,301   £1,695   £1,695   £14,691   \$136048   SEA PRIMARY SCHOOL   £11,301   £1,695   £1,695   £14,691   \$1036132   PRIMARY SCHOOL   £21,865   £3,280   £3,280   £28,425   \$1036388   SCHOOL, DIVIS ST   £11,755   £1,763   £1,763   £15,281   \$1036466   SCHOOL, DIVIS ST   £11,755   £1,763   £1,763   £15,281   \$1036466   SCHOOL, BELFAST   £20,599   £3,090   £3,090   £26,779   \$20,000   SCHOOL, BELFAST   £11,697   £1,755   £1,755   £15,207   \$1,755   \$1,755   £15,207   \$1,755   \$1,755   \$1,755   \$1,755   \$1,5207   \$1,755   \$1	1020221	· · · · · · · · · · · · · · · · · · ·	C42 720	CO 064	C2 064	C17 0C0
ST VINCENT DE PAUL   £17,839   £2,676   £2,676   £23,191				,		
1036042   PRIMARY SCHOOL   £17,839   £2,676   £2,676   £23,191     1036048   ST MARY'S STAR OF THE   SEA PRIMARY SCHOOL   £11,301   £1,695   £1,695   £14,691     1036132   PRIMARY SCHOOL   £21,865   £3,280   £3,280   £28,425     1036388   SCHOOL, DIVIS ST   £11,755   £1,763   £1,763   £15,281     1036466   SCHOOL, BELFAST   £20,599   £3,090   £3,090   £26,779     1036471   SCHOOL, BELFAST   £11,697   £1,755   £1,755   £1,755   £1,550     ST MATHEW'S PRIMARY   SCHOOL, BELFAST   £11,697   £1,755   £1,755   £1,550     ST MATHEW'S PRIMARY   SCHOOL, BELFAST   £18,671   £2,801   £2,801   £24,273     1036505   SCHOOL   £23,728   £3,559   £3,559   £30,846     1036566   SCHOOL   £1,637   £2,3728   £3,559   £3,559   £30,846     1036566   SCHOOL   £1,637   £23,750   £3,563   £3,563   £3,637     1036576   SCHOOL   BELFAST   £22,670   £3,401   £3,401   £29,472     ST TERESAS PRIMARY   SCHOOL, BELFAST   £22,670   £3,401   £3,401   £29,472     1036602   BELFAST   £24,242   £3,636   £3,636   £31,514     1036602   SCHOOL   BELFAST   £24,242   £3,636   £3,636   £31,514     1036602   SCHOOL, BELFAST   £24,242   £3,636   £3,637   £3,637     1036603   SCHOOL, BELFAST   £19,407   £2,911   £2,911   £25,229     1036621   SCHOOL, BELFAST   £16,139   £2,421   £2,421   £2,421     1036623   SCHOOL, BELFAST   £16,139   £2,421   £2,421   £2,981     1036624   SCHOOL, BELFAST   £16,139   £2,421   £2,421   £2,981     1036625   SCHOOL, BELFAST   £24,249   £3,637   £3,637   £3,637   £3,637     1036626   SCHOOL, BELFAST   £24,249   £3,637   £3,637   £3,637   £3,637     1036620   SCHOOL, BELFAST   £24,249   £3,637   £3,637   £3,637   £3,637     1036621   SCHOOL, BELFAST   £24,249   £3,637   £3,637   £3,637   £3,637     1036620   SCHOOL, BELFAST   £24,249   £3,637   £3,637   £3,637   £3,637     1036621   SCHOOL, BELFAST   £24,249   £3,637   £3,637   £3,637   £3,637     1036621   SCHOOL, BELFAST   £24,249   £3,637   £3,637   £3,637   £3,637     1036627   SCHOOL, BELFAST   £24,249   £3,637   £3,203   £27,761     1036639   SCHOOL, BELFAST   £24,249	1036041		£15,912	12,307	£2,307	£20,000
ST MARY'S STAR OF THE   SEA PRIMARY SCHOOL   £11,301   £1,695   £1,695   £14,691   ST THERESE OF LISIEUX   PRIMARY SCHOOL   £21,865   £3,280   £3,280   £28,425   ST MARY'S PRIMARY   ST MARY'S PRIMARY   \$1036388   SCHOOL, DIVIS ST   £11,755   £1,763   £1,763   £1,763   £15,281   ST MALACHY'S PRIMARY   \$20,599   £3,090   £3,090   £26,779   \$30,671   \$30,671   \$30,000   £26,779   \$30,671   \$30,000   £26,779   \$30,672   \$30,000   £26,779   \$30,672   \$30,000   £26,779   \$30,672   \$30,000   £26,779   \$30,672   \$30,000   £26,779   \$30,672   \$30,000   £26,779   \$30,672   \$30,000   £26,779   \$30,672   \$30,000   £26,779   \$30,672   \$30,000   £26,779   \$30,672   \$30,000   £26,779   \$30,672   \$30,000   £26,779   \$30,672   \$30,000   £26,779   \$30,672   \$30,000   £26,779   \$30,672   \$30,000   £26,779   \$30,672   \$30,000   £26,779   \$30,676   \$30,	1026042		C17 920	C2 676	C2 676	C22 101
1036048   SEA PRIMARY SCHOOL   £11,301   £1,695   £1,695   £1,695   £1,695   £1,695   £1,695   £1,695   £1,695   £1,695   £1,695   £1,695   £1,695   £1,695   £1,695   £2,425   £2,425   £3,280   £3,280   £28,425   £28,425   £3,280   £3,280   £28,425   £28,425   £3,280   £3,280   £28,425   £28,425   £3,636   £3,280   £28,425   £28,425   £3,595   £3,290   £26,779   £28,425   £3,595   £3,090   £26,779   £28,471   £28,471   £28,473   £	1030042		217,039	£2,070	£2,070	223,191
ST THERESE OF LISIEUX	1036048		£11 301	£1 605	£1 605	£14 601
1036132   PRIMARY SCHOOL   £21,865   £3,280   £3,280   £28,425     1036388   ST MARY'S PRIMARY   \$11,755   £1,763   £1,763   £15,281     1036466   SCHOOL, DIVIS ST   £20,599   £3,090   £3,090   £26,779     SACRED HEART PRIMARY   \$10,697   £1,755   £1,755   £1,5207     SACRED HEART PRIMARY   \$11,697   £1,755   £1,755   £1,5207     ST MATTHEW'S PRIMARY   \$11,697   £1,755   £1,755   £1,5207     ST MATTHEW'S PRIMARY   \$11,697   £1,755   £1,755   £1,5207     ST MATTHEW'S PRIMARY   \$10,6650   £23,728   £3,559   £3,559   £3,846     SCHOOL, BELFAST   £18,671   £2,801   £2,801   £2,801   £2,801     ST KEVIN'S PRIMARY   \$25,728   £3,559   £3,559   £3,846     SCHOOL   BELFAST   £23,750   £3,563   £3,563   £3,636     ST TERESA'S PRIMARY   \$26,400   BELFAST   £22,670   £3,401   £3,401   £29,472     ST OLIVER PLUNKETT   \$10,407   £3,401   £3,401   £29,472     ST OLIVER PLUNKETT   \$10,407   £2,911   £2,911   £2,911     SCHOOL, BELFAST   £24,242   £3,636   £3,636   £31,514     ST PETER'S PRIMARY   \$10,407   £2,911   £2,911   £2,911     SCHOOL, SLATE STREET   £16,139   £2,421   £2,421   £2,421   £2,421     ST JOSEPH'S PRIMARY   \$10,407   £2,911   £2,911   £2,911     SCHOOL, BELFAST   £24,249   £3,637   £3,637   £3,637   £31,523     ST PAUL'S PRIMARY   \$10,407   £2,911   £2,911   £2,911     SCHOOL, BELFAST   £24,249   £3,637   £3,637   £3,637   £31,523     ST PAUL'S PRIMARY   \$10,407   £2,911   £2,911   £2,911     SCHOOL, BELFAST   £24,249   £3,637   £3,637   £3,637   £31,523     ST PAUL'S PRIMARY   \$10,508   £3,396   £3,396   £2,937   £2,937   £2,937   £2,937     SCHOOL, BELFAST   £22,640   £3,396   £3,396   £2,932   £2,738   £3,507   £30,395   £30,405   £4,405   £4,405   £4,405   £4,405   £4,405   £4,405   £4,405   £4,405   £4,405   £4,405   £4,405   £4,405   £4,405   £4,405	1030040		211,301	21,095	21,095	214,031
ST MARY'S PRIMARY   SCHOOL, DIVIS ST   £11,755   £1,763   £1,763   £15,281	1036132		£21 865	£3 280	£3 380	£28 425
1036388   SCHOOL, DINIS ST	1000102		221,000	20,200	23,200	220,720
ST MALACHY'S PRIMARY   SCHOOL, BELFAST   \$20,599   \$3,090   \$23,090   \$26,779	1036388		£11 755	£1 763	£1 763	£15 281
1036466   SCHOOL, BELFAST   £20,599   £3,090   £3,090   £26,779     SACRED HEART PRIMARY   SCHOOL, BELFAST   £11,697   £1,755   £1,755   £15,207     ST MATTHEW'S PRIMARY   SCHOOL, BELFAST   £18,671   £2,801   £2,801   £24,273     ST KEVIN'S PRIMARY   SCHOOL   £23,728   £3,559   £3,559   £30,846     SCHOOL BELFAST   £23,728   £3,559   £3,559   £30,846     SCHOOL BELFAST   £23,750   £3,563   £3,563   £30,876     ST TERESA'S PRIMARY   SCHOOL, BELFAST   £22,670   £3,401   £3,401   £29,472     ST OLIVER PLUNKETT   PRIMARY SCHOOL, BELFAST   £24,242   £3,636   £3,636   £31,514     ST PETER'S PRIMARY   SCHOOL, BELFAST   £24,242   £3,636   £3,636   £31,514     ST PETER'S PRIMARY   SCHOOL, BELFAST   £24,242   £3,636   £3,636   £31,514     ST PETER'S PRIMARY   SCHOOL, BELFAST   £19,407   £2,911   £2,911   £25,229     ST JOSEPH'S PRIMARY   SCHOOL, BELFAST   £16,139   £2,421   £2,421   £20,981     HOLY TRINITY PRIMARY   SCHOOL, BELFAST   £24,249   £3,637   £3,637   £3,637   £31,523     ST PAUL'S PRIMARY   SCHOOL, BELFAST   £24,249   £3,637   £3,637   £3,637   £3,637     ST PAUL'S PRIMARY   SCHOOL, BELFAST   £24,249   £3,637   £3,637   £3,637   £3,637     ST CLARE'S PRIMARY   SCHOOL, BELFAST   £24,249   £3,637   £3,637   £3,637   £3,637     ST PAUL'S PRIMARY   SCHOOL, BELFAST   £24,249   £3,637   £3,637   £3,637   £3,637     ST PAUL'S PRIMARY   SCHOOL, BELFAST   £24,249   £3,637   £3,637   £3,637   £3,637     ST JOHN THE BAPTIST   £24,249   £3,637   £3,637   £3,637   £3,637     ST JOHN THE BAPTIST   £24,249   £3,637   £3,637   £3,637   £3,637     ST JOHN THE BAPTIST   £24,249   £3,637   £3,637   £3,637   £3,637     ST JOHN THE BAPTIST   £24,249   £3,637   £3,203   £27,761     1036688   BELFAST   £21,355   £3,203   £3,203   £27,761     1036698   SCHOOL, CHURCHILL ST   £23,381   £3,507   £3,507   £3,507   £3,507   £3,507   £3,507   £3,637     SUNSCOIL AN BHFAL   £44,986   £2,248   £2,248   £19,482	100000		~,,,,,,,,	21,700	21,100	~ , 2
SACRED HEART PRIMARY   SCHOOL, BELFAST   £11,697   £1,755   £1,755   £15,207	1036466		£20.599	£3.090	£3.090	£26.779
1036471   SCHOOL, BELFAST   £11,697   £1,755   £1,755   £15,207     ST MATTHEW'S PRIMARY   \$CHOOL, BELFAST   £18,671   £2,801   £2,801   £24,273     ST KEVIN'S PRIMARY   £23,728   £3,559   £3,559   £30,846     SCHOOL   £23,728   £3,559   £3,559   £30,846     SCHOOL   \$CLY FAMILY PRIMARY   £23,728   £3,559   £3,559   £30,846     SCHOOL   \$CLY FAMILY PRIMARY   £23,750   £3,563   £3,563   £30,876     SCHOOL, BELFAST   £23,750   £3,563   £3,563   £30,876     ST TERESA'S PRIMARY   £22,670   £3,401   £3,401   £29,472     ST OLIVER PLUNKETT   PRIMARY SCHOOL, BELFAST   £24,242   £3,636   £3,636   £31,514     ST PETER'S PRIMARY   £24,242   £3,636   £3,636   £31,514     ST PETER'S PRIMARY   £24,242   £3,636   £3,636   £31,514     ST JOSEPH'S PRIMARY   £24,242   £3,637   £2,911   £25,229     ST JOSEPH'S PRIMARY   £16,139   £2,421   £2,421   £20,981     HOLY TRINITY PRIMARY   £16,139   £2,421   £2,421   £20,981     HOLY TRINITY PRIMARY   £3,637   £3,637   £3,637   £31,523     ST PAUL'S PRIMARY   £24,249   £3,637   £3,637   £31,523     ST POLOL, BELFAST   £19,578   £2,937   £2,937   £25,452     ST CLARE'S PRIMARY   £22,640   £3,396   £3,396   £29,432     ST CLARE'S PRIMARY   £22,640   £3,396   £3,203   £27,761     1036688   BELFAST   £21,355   £3,203   £3,203   £27,761     1036697   SCHOOL, BELFAST   £21,355   £3,203   £3,203   £27,761     1036698   SCHOOL, CHURCHILL ST   £23,381   £3,507   £3,507   £30,395     BUNSCOIL PHOBAL   £18,256   £2,738   £2,738   £2,738   £2,732     1046501   FEIRSTE   £19,559   £2,934   £2,934   £25,427     1046501   FEIRSTE   £19,559   £2,934   £2,248   £19,482   E19,482	1000100	,	220,000	,	20,000	
ST MATTHEW'S PRIMARY   £18,671   £2,801   £2,801   £24,273	1036471		£11.697	£1.755	£1.755	£15.207
ST KEVIN'S PRIMARY   £23,728			,	,	,	,
ST KEVIN'S PRIMARY   £23,728	1036505	SCHOOL, BELFAST	£18,671	£2,801	£2,801	£24,273
CLY FAMILY PRIMARY   CHOOL, BELFAST   CHOOL, BELFAST   E23,750   E3,563   E3,563   E30,876		ST KEVIN'S PRIMARY				
CHOOL BELFAST	1036565	SCHOOL	£23,728	£3,559	£3,559	£30,846
HOLY CHILD PRIMARY   \$\frac{\text{SCHOOL}}{\text{SCHOOL}}, \text{BeLFAST}		HOLY FAMILY PRIMARY				
1036576   SCHOOL, BELFAST   £23,750   £3,563   £3,563   £30,876     ST TERESA'S PRIMARY   £22,670   £3,401   £3,401   £29,472     ST OLIVER PLUNKETT   PRIMARY SCHOOL, BELFAST   £24,242   £3,636   £3,636   £31,514     ST PETER'S PRIMARY   £24,242   £3,636   £3,636   £31,514     ST PETER'S PRIMARY   £24,242   £3,636   £3,636   £31,514     ST JOSEPH'S PRIMARY   £2,911   £2,911   £25,229     ST JOSEPH'S PRIMARY   £16,139   £2,421   £2,421   £20,981     HOLY TRINITY PRIMARY   £3,637   £3,637   £3,637   £31,523     ST PAUL'S PRIMARY   £24,249   £3,637   £3,637   £31,523     ST PAUL'S PRIMARY   £19,578   £2,937   £2,937   £25,452     ST CLARE'S PRIMARY   £19,578   £2,937   £2,937   £25,452     ST CLARE'S PRIMARY   £22,640   £3,396   £3,396   £29,432     ST JOHN THE BAPTIST   £21,355   £3,203   £3,203   £27,761     JOHN PAUL II PRIMARY   £21,355   £3,203   £3,203   £27,761     JOHN PAUL II PRIMARY   £21,355   £3,203   £3,507   £3,507     ST PATRICK'S PRIMARY   £23,381   £3,507   £3,507   £30,395     BUNSCOIL PHOBAL   £19,559   £2,934   £2,934   £2,934   £25,427     1046571   GAELSCOIL NA BHFAL   £14,986   £2,248   £2,248   £19,482     BUNSCOIL AN TSLEIBHE   £19,559   £2,248   £2,248   £19,482	1036566		£25,441	£3,816	£3,816	£33,073
ST TERESA'S PRIMARY   SCHOOL, BELFAST   £22,670   £3,401   £3,401   £29,472						
1036589   SCHOOL, BELFAST   £22,670   £3,401   £3,401   £29,472     ST OLIVER PLUNKETT   PRIMARY SCHOOL,   BELFAST   £24,242   £3,636   £3,636   £31,514     ST PETER'S PRIMARY   SCHOOL, BELFAST   £19,407   £2,911   £2,911   £25,229     ST JOSEPH'S PRIMARY   SCHOOL, SLATE STREET   £16,139   £2,421   £2,421   £20,981     HOLY TRINITY PRIMARY   1036623   SCHOOL, BLFAST   £24,249   £3,637   £3,637   £31,523     ST PAUL'S PRIMARY   1036624   SCHOOL, BLFAST   £19,578   £2,937   £2,937   £25,452     ST CLARE'S PRIMARY   1036630   SCHOOL, BLFAST   £22,640   £3,396   £3,396   £29,432     ST JOHN THE BAPTIST   FRIMARY   SCHOOL, BLFAST   £21,355   £3,203   £3,203   £27,761     1036698   BELFAST   £21,355   £3,203   £3,203   £27,761     1036698   SCHOOL   £18,256   £2,738   £2,738   £23,732     ST PATRICK'S PRIMARY   1036698   SCHOOL, CHURCHILL ST   £23,381   £3,507   £3,507   £30,395     BUNSCOIL PHOBAL   1046501   FEIRSTE   £19,559   £2,934   £2,934   £25,427     1046571   GAELSCOIL NA BHFAL   £14,986   £2,248   £2,248   £19,482	1036576		£23,750	£3,563	£3,563	£30,876
ST OLIVER PLUNKETT						
PRIMARY SCHOOL, BELFAST £24,242 £3,636 £3,636 £31,514  ST PETER'S PRIMARY  1036620 SCHOOL, BELFAST £19,407 £2,911 £2,911 £25,229  ST JOSEPH'S PRIMARY  1036621 SCHOOL, SLATE STREET £16,139 £2,421 £2,421 £20,981  HOLY TRINITY PRIMARY  1036623 SCHOOL, BELFAST £24,249 £3,637 £3,637 £31,523  ST PAUL'S PRIMARY  1036624 SCHOOL, BELFAST £19,578 £2,937 £2,937 £25,452  ST CLARE'S PRIMARY  1036630 SCHOOL, BELFAST £22,640 £3,396 £3,396 £29,432  ST JOHN THE BAPTIST PRIMARY SCHOOL,  1036688 BELFAST £21,355 £3,203 £3,203 £27,761  JOHN PAUL II PRIMARY  1036697 SCHOOL £18,256 £2,738 £2,738 £23,732  ST PATRICK'S PRIMARY  1036698 SCHOOL, CHURCHILL ST £23,381 £3,507 £3,507 £30,395  BUNSCOIL PHOBAL FEIRSTE £19,559 £2,934 £2,934 £25,427  1046571 GAELSCOIL NA BHFAL £14,986 £2,248 £19,482	1036589		£22,670	£3,401	£3,401	£29,472
1036602   BELFAST						
ST PETER'S PRIMARY   £19,407	4000000	,	004.040	00.000	00.000	004 544
1036620         SCHOOL, BELFAST         £19,407         £2,911         £2,911         £25,229           ST JOSEPH'S PRIMARY         SCHOOL, SLATE STREET         £16,139         £2,421         £2,421         £20,981           HOLY TRINITY PRIMARY         \$CHOOL, BELFAST         £24,249         £3,637         £3,637         £31,523           ST PAUL'S PRIMARY         \$CHOOL, BELFAST         £19,578         £2,937         £2,937         £25,452           ST CLARE'S PRIMARY         \$CHOOL, BELFAST         £22,640         £3,396         £3,396         £29,432           ST JOHN THE BAPTIST PRIMARY SCHOOL, BELFAST         £21,355         £3,203         £3,203         £27,761           1036688         BELFAST         £21,355         £3,203         £3,203         £27,761           1036697         SCHOOL         £18,256         £2,738         £2,738         £23,732           1036698         SCHOOL, CHURCHILL ST         £23,381         £3,507         £3,507         £30,395           BUNSCOIL PHOBAL         £19,559         £2,934         £2,934         £2,934         £2,948           1046571         GAELSCOIL NA BHFAL         £14,986         £2,248         £2,248         £19,482	1036602		£24,242	£3,636	£3,636	£31,514
ST JOSEPH'S PRIMARY   £16,139   £2,421   £2,421   £20,981	1026620		C10 407	62.011	62 011	C2E 220
1036621   SCHOOL, SLATE STREET   £16,139   £2,421   £2,421   £20,981	1030020		£19,407	12,911	£2,911	£25,229
HOLY TRINITY PRIMARY   £24,249	1026621		£16 120	£2.424	£2.424	£20 091
1036623         SCHOOL, BELFAST         £24,249         £3,637         £3,637         £31,523           ST PAUL'S PRIMARY         \$CHOOL, BELFAST         £19,578         £2,937         £2,937         £25,452           ST CLARE'S PRIMARY         \$SCHOOL, BELFAST         £22,640         £3,396         £3,396         £29,432           ST JOHN THE BAPTIST PRIMARY SCHOOL,         \$SCHOOL, BELFAST         £21,355         £3,203         £3,203         £27,761           JOHN PAUL II PRIMARY         \$SCHOOL         £18,256         £2,738         £2,738         £23,732           ST PATRICK'S PRIMARY         \$SCHOOL, CHURCHILL ST         £23,381         £3,507         £3,507         £30,395           BUNSCOIL PHOBAL FEIRSTE         £19,559         £2,934         £2,934         £25,427           1046571         GAELSCOIL NA BHFAL         £14,986         £2,248         £2,248         £19,482	1030021		210,139	22,421	22,421	220,901
ST PAUL'S PRIMARY SCHOOL, BELFAST  1036624  ST CLARE'S PRIMARY SCHOOL, BELFAST  ST CLARE'S PRIMARY  1036630  SCHOOL, BELFAST  ST JOHN THE BAPTIST PRIMARY SCHOOL, BELFAST  JOHN PAUL II PRIMARY  1036697  SCHOOL  ST PATRICK'S PRIMARY  1036698  SCHOOL, CHURCHILL ST  BUNSCOIL PHOBAL FEIRSTE  £19,559  £2,934  £2,934  £2,934  £2,934  £25,427  £21,485  £21,385  £22,386  £2,738  £23,732  £23,732  £23,732  £23,381  £23,507  £3,507  £30,395	1036623		£24 249	£3 637	£3 637	£31 523
1036624         SCHOOL, BELFAST         £19,578         £2,937         £2,937         £25,452           ST CLARE'S PRIMARY         \$CHOOL, BELFAST         £22,640         £3,396         £3,396         £29,432           ST JOHN THE BAPTIST PRIMARY SCHOOL,         \$E1,355         £3,203         £3,203         £27,761           JOHN PAUL II PRIMARY         \$CHOOL         £18,256         £2,738         £2,738         £23,732           ST PATRICK'S PRIMARY         \$CHOOL, CHURCHILL ST         £23,381         £3,507         £3,507         £30,395           BUNSCOIL PHOBAL         \$E19,559         £2,934         £2,934         £25,427           1046571         GAELSCOIL NA BHFAL         £14,986         £2,248         £2,248         £19,482           BUNSCOIL AN TSLEIBHE         \$E14,986         £2,248         £2,248         £19,482	1000020		224,240	20,007	20,007	201,020
ST CLARE'S PRIMARY SCHOOL, BELFAST £22,640 £3,396 £3,396 £29,432 ST JOHN THE BAPTIST PRIMARY SCHOOL, BELFAST £21,355 £3,203 £3,203 £27,761  JOHN PAUL II PRIMARY  1036697 SCHOOL £18,256 £2,738 £2,738 £23,732  ST PATRICK'S PRIMARY  1036698 SCHOOL, CHURCHILL ST £23,381 £3,507 £3,507 £30,395  BUNSCOIL PHOBAL FEIRSTE £19,559 £2,934 £2,934 £2,934 £25,427  1046571 GAELSCOIL NA BHFAL £14,986 £2,248 £2,248 £19,482	1036624		£19 578	£2 937	£2 937	£25 452
1036630         SCHOOL, BELFAST         £22,640         £3,396         £3,396         £29,432           ST JOHN THE BAPTIST PRIMARY SCHOOL,         £21,355         £3,203         £3,203         £27,761           JOHN PAUL II PRIMARY         JOHN PAUL II PRIMARY         £18,256         £2,738         £2,738         £23,732           ST PATRICK'S PRIMARY         SCHOOL, CHURCHILL ST         £23,381         £3,507         £3,507         £30,395           BUNSCOIL PHOBAL FEIRSTE         £19,559         £2,934         £2,934         £25,427           1046571         GAELSCOIL NA BHFAL         £14,986         £2,248         £2,248         £19,482           BUNSCOIL AN TSLEIBHE         £14,986         £2,248         £2,248         £19,482		· · · · · · · · · · · · · · · · · · ·	2.0,0.0	22,001	22,001	220, 102
ST JOHN THE BAPTIST PRIMARY SCHOOL, BELFAST JOHN PAUL II PRIMARY  1036697 SCHOOL ST PATRICK'S PRIMARY SCHOOL, E18,256 ST PATRICK'S PRIMARY SCHOOL, CHURCHILL ST BUNSCOIL PHOBAL FEIRSTE 1046501 FEIRSTE ST PATRICK E19,559 E2,934 E2,934 E2,934 E25,427 E19,482 BUNSCOIL AN TSLEIBHE	1036630		£22,640	£3,396	£3.396	£29.432
1036688         BELFAST         £21,355         £3,203         £3,203         £27,761           JOHN PAUL II PRIMARY         £18,256         £2,738         £2,738         £23,732           ST PATRICK'S PRIMARY         \$CHOOL, CHURCHILL ST         £23,381         £3,507         £3,507         £30,395           BUNSCOIL PHOBAL         \$E19,559         £2,934         £2,934         £25,427           1046571         GAELSCOIL NA BHFAL         £14,986         £2,248         £2,248         £19,482           BUNSCOIL AN TSLEIBHE         \$E2,248         £2,248         £19,482			, , , , , ,	,	,	,
1036688         BELFAST         £21,355         £3,203         £3,203         £27,761           JOHN PAUL II PRIMARY         £18,256         £2,738         £2,738         £23,732           ST PATRICK'S PRIMARY         \$CHOOL, CHURCHILL ST         £23,381         £3,507         £3,507         £30,395           BUNSCOIL PHOBAL         \$E19,559         £2,934         £2,934         £25,427           1046571         GAELSCOIL NA BHFAL         £14,986         £2,248         £2,248         £19,482           BUNSCOIL AN TSLEIBHE         \$E2,248         £2,248         £19,482						
JOHN PAUL II PRIMARY SCHOOL ST PATRICK'S PRIMARY 1036698 SCHOOL, CHURCHILL ST BUNSCOIL PHOBAL FEIRSTE 1046501 GAELSCOIL NA BHFAL BUNSCOIL AN TSLEIBHE  E18,256 £2,738 £2,738 £2,738 £23,732 £3,507 £3,507 £30,395 £2,934 £2,934 £2,934 £2,934 £2,934 £2,934 £2,934 £2,934	1036688		£21,355	£3,203	£3,203	£27,761
ST PATRICK'S PRIMARY   SCHOOL, CHURCHILL ST   £23,381   £3,507   £3,507   £30,395		JOHN PAUL II PRIMARY				
1036698         SCHOOL, CHURCHILL ST         £23,381         £3,507         £3,507         £30,395           BUNSCOIL PHOBAL         £19,559         £2,934         £2,934         £25,427           1046571         GAELSCOIL NA BHFAL         £14,986         £2,248         £2,248         £19,482           BUNSCOIL AN TSLEIBHE	1036697		£18,256	£2,738	£2,738	£23,732
BUNSCOIL PHOBAL 1046501 FEIRSTE £19,559 £2,934 £2,934 £25,427 1046571 GAELSCOIL NA BHFAL £14,986 £2,248 £2,248 £19,482 BUNSCOIL AN TSLEIBHE						
1046501         FEIRSTE         £19,559         £2,934         £2,934         £25,427           1046571         GAELSCOIL NA BHFAL         £14,986         £2,248         £2,248         £19,482           BUNSCOIL AN TSLEIBHE         \$14,986	1036698	•	£23,381	£3,507	£3,507	£30,395
1046571 GAELSCOIL NA BHFAL £14,986 £2,248 £2,248 £19,482 BUNSCOIL AN TSLEIBHE						
BUNSCOIL AN TSLEIBHE				· · · · · · · · · · · · · · · · · · ·		•
	1046571		£14,986	£2,248	£2,248	£19,482
1046593   DHUIBH   £14,816   £2,222   £2,222   £19,260	4040500		044646	20.000	00.000	040.000
	1046593	DHOIRH	£14,816	£2,222	£2,222	£19,260

	DUNCCOU DUEANN				
1046596	BUNSCOIL BHEANN MHADAGAIN	£12,945	£1,942	£1,942	£16,829
1046596	SCOIL AN DROICHID	£13,058	£1,959	£1,942 £1,959	£16,829
1046671	GAELSCOIL NA MONA	£9,941	£1,491	£1,491	£12,923
1046672	GAELSCOIL AN LONNAIN	£6,350	£952	£952	£8,254
1040072	CLIFTONVILLE INTEGRATED	20,000	2002	2002	20,204
1056483	PRIMARY SCHOOL	£19,521	£2,928	£2,928	£25,377
1000 100	HAZELWOOD PRIMARY	210,021	22,020	22,020	220,077
1066531	SCHOOL	£22,413	£3,362	£3,362	£29,137
	CRANMORE INTEGRATED	,	,	,	,
1066580	PRIMARY SCHOOL	£15,761	£2,364	£2,364	£20,489
	ARELLIAN NURSERY	·		·	
1110001	SCHOOL	£6,803	£1,020	£1,020	£8,843
	MCARTHUR NURSERY				
1110002	SCHOOL	£6,274	£941	£941	£8,156
	EDENDERRY NURSERY				
1110003	SCHOOL, BELFAST	£6,198	£930	£930	£8,058
	GLENBANK NURSERY				
1110007	SCHOOL	£4,233	£635	£635	£5,503
4440005	TUDOR LODGE NURSERY	00.400	2000	0000	00.050
1110025	SCHOOL	£6,198	£930	£930	£8,058
1110028	BREFNE NURSERY SCHOOL	£4,233	£635	£635	£5,503
	NEW LODGE NURSERY	,			,
1110036	SCHOOL	£6,198	£930	£930	£8,058
	SHAFTESBURY NURSERY				
1110038	SCHOOL	£6,198	£930	£930	£8,058
	VICTORIA NURSERY				
1116011	SCHOOL	£4,233	£635	£635	£5,503
4440455	LIODE MUDGEDY COLIODI	00.400	0000	COOO	CO 050
1116155	HOPE NURSERY SCHOOL STANHOPE STREET	£6,198	£930	£930	£8,058
1116157	NURSERY SCHOOL	£6,198	£930	£930	£8,058
1110131	RAVENSCROFT NURSERY	20,130	2330	2930	20,030
1116158	SCHOOL	£6,198	£930	£930	£8,058
1110100	OLDPARK NURSERY	20,100	2000	2000	20,000
1116159	SCHOOL	£6,198	£930	£930	£8,058
	SANDBROOK NURSERY	, , , ,			,
1116160	SCHOOL	£6,198	£930	£930	£8,058
	ST MARTIN'S NURSERY				
1136106	SCHOOL	£6,198	£930	£930	£8,058
	ST BERNADETTE'S				
1136228	NURSERY SCHOOL	£6,198	£930	£930	£8,058
	ST MARY'S NURSERY				
1136229	SCHOOL	£6,274	£941	£941	£8,156
1136230	HOLY FAMILY NURSERY	£2,583	£388	£388	£3,359
	OUR LADY'S NURSERY				
1136251	SCHOOL	£6,198	£930	£930	£8,058
	HOLY ROSARY NURSERY				
1136289	SCHOOL	£6,198	£930	£930	£8,058
	ST TERESA'S NURSERY				
1136314	SCHOOL	£6,198	£930	£930	£8,058
440004-	ST MICHAEL'S NURSERY	22.27	2011	2011	00.456
1136315	SCHOOL	£6,274	£941	£941	£8,156
1126210	HOLY CHILD NURSERY	CC 400	0000	COOO	CO 050
1136316	SCHOOL ST DETER'S NURSERY	£6,198	£930	£930	£8,058
1136340	ST PETER'S NURSERY SCHOOL	CE 100	£930	£930	£0 0E0
1130340	MATT TALBOT NURSERY	£6,198	1930	£930	£8,058
1136349	SCHOOL	£6,198	£930	£930	£8,058
1100043	JOHOUL	٨٥,١٥٥	2300	2000	۵۵,000

1136353	ST MARIA GORETTI NURSERY SCHOOL	£6,198	£930	£930	£8,058
1100000	HOLY CROSS NURSERY	20,100	2000	2000	20,000
1136360	SCHOOL	£6,198	£930	£930	£8,058
110000	ST OLIVER PLUNKETT	20,100	2000	2000	20,000
1136383	NURSERY SCHOOL	£6,198	£930	£930	£8,058
110000	THE CATHEDRAL NURSERY	20,100	2000	2000	20,000
1136603	SCHOOL	£6,198	£930	£930	£8,058
	ASHFIELD GIRLS' HIGH	20,100			,
1210014	SCHOOL	£24,787	£3,718	£3,718	£32,223
	ASHFIELD BOYS' HIGH	,	,	,	,
1210015	SCHOOL	£25,089	£3,763	£3,763	£32,615
	BELFAST MODEL SCHOOL			·	·
1210021	FOR GIRLS	£26,344	£3,952	£3,952	£34,248
	BELFAST BOYS' MODEL				
1210022	SCHOOL	£26,782	£4,017	£4,017	£34,816
	ST PATRICK'S COLLEGE,				
1230026	BELFAST	£24,560	£3,684	£3,684	£31,928
	ST LOUISE'S				
1230053	COMPREHENSIVE COLLEGE	£30,607	£4,591	£4,591	£39,789
	LITTLE FLOWER GIRLS'				
1230089	SCHOOL	£24,280	£3,642	£3,642	£31,564
1230104	MERCY COLLEGE	£22,035	£3,305	£3,305	£28,645
	ST ROSE'S DOMINICAN				
1230130	COLLEGE	£18,256	£2,738	£2,738	£23,732
	CHRISTIAN BROTHERS				
1230146	SCHOOL, BELFAST	£22,836	£3,425	£3,425	£29,686
	ST GENEVIEVE'S HIGH				
1230155	SCHOOL	£27,553	£4,133	£4,133	£35,819
1230182	DE LA SALLE COLLEGE	£27,908	£4,186	£4,186	£36,280
1230262	CORPUS CHRISTI COLLEGE	£19,483	£2,922	£2,922	£25,327
1200202	ST JOSEPH'S COLLEGE,	213,403	22,522	22,022	220,021
1230275	BELFAST	£24,219	£3,633	£3,633	£31,485
			·	-	•
1240291	COLAISTE FEIRSTE	£24,038	£3,606	£3,606	£31,250
1260269	HAZELWOOD COLLEGE	£26,268	£3,940	£3,940	£34,148
	MALONE INTEGRATED				
1260294	COLLEGE	£23,932	£3,590	£3,590	£31,112
	CEDAR LODGE SPECIAL				
1310003	SCHOOL	£15,761	£2,364	£2,364	£20,489
	FLEMING FULTON SPECIAL			<u>.</u>	
1310012	SCHOOL	£10,677	£1,602	£1,602	£13,881
	HARBERTON SPECIAL	24-00-	00.0=0	20.0=0	
1310014	SCHOOL	£15,837	£2,376	£2,376	£20,589
4040040	MITCHELL HOUSE SPECIAL	00.000	04.050	04.050	040.000
1310016	SCHOOL	£8,390	£1,259	£1,259	£10,908
4040047	GREENWOOD HOUSE	00 504	0075	0075	00.454
1310017	ASSESSMENT CENTRE	£6,501	£975	£975	£8,451
1316500	PARK EDUCATION RESOURCE CENTRE	£10 040	£1,627	£1,627	£1/ 100
1310300	GLENVEAGH SPECIAL	£10,848	1,02/	£1,021	£14,102
1316569	SCHOOL	£15,213	£2,282	£2,282	£19,777
1310308	OAKWOOD SCHOOL AND	۱۵,۷۱۵	LZ,Z0Z	LZ,Z0Z	L13,111
1316582	ASSESSMENT CENTRE	£10,337	£1,550	£1,550	£13,437
1010002	CLARAWOOD SPECIAL	۲۱۵,551	۷,,,,,,	۲,,,,,,	£13,437
1316584	SCHOOL	£3,250	£488	£488	£4,226
10.0004	ST GERARD'S EDUCATION	20,200	2.700	~-00	~ 1,220
1336548	RESOURCE CENTRE	£16,441	£2,466	£2,466	£21,373
.0000 10		~ 10, <del>1</del> 1	<i>حد</i> , ۳۵۵	<i>جد</i> , ۳۵۵	~~ 1,010

	ST MARY'S CHRISTIAN BROTHERS' GRAMMAR,				
1420021	BELFAST	£28,430	£4,264	£4,264	£36,958
1120021	ST DOMINIC'S HIGH	220, 100	21,201	21,201	200,000
1420029	SCHOOL, BELFAST	£27,258	£4,089	£4,089	£35,436
			Sub-total Be	elfast Region	£2,428,408
	W	ESTERN REGIO		inder Region	22,120,100
	LONDONDERRY MODEL				
2010380	PRIMARY SCHOOL	£19,541	£2,931	£2,931	£25,403
	EBRINGTON CONTROLLED				
2010382	PRIMARY SCHOOL	£21,997	£3,300	£3,300	£28,597
2011860	BELLEEK PRIMARY SCHOOL	24 020	£726	£726	£6.200
2011000	AGHADRUMSEE PRIMARY	£4,838	1.720	1,120	£6,290
2011873	SCHOOL	£4,989	£748	£748	£6,485
2011010	NEWTOWNBUTLER	21,000	27.10	27.10	20, 100
2011879	PRIMARY SCHOOL	£6,501	£975	£975	£8,451
	CULMORE PRIMARY				
2012052	SCHOOL	£7,483	£1,123	£1,123	£9,729
	BELLARENA PRIMARY				
2012087	SCHOOL PALLOUS PRIMARY	£5,216	£782	£782	£6,780
2012095	BALLOUGRY PRIMARY SCHOOL	£8,239	£1,236	£1,236	£10,711
2012093	NEWBUILDINGS PRIMARY	20,239	21,230	21,230	210,711
	SCHOOL				
2012261	3333_	£14,532	£2,180	£2,180	£18,892
	BALLYKELLY PRIMARY				
2012298	SCHOOL	£19,389	£2,908	£2,908	£25,205
0040047	ERGANAGH PRIMARY	25.000	0070	0070	07.500
2012617	SCHOOL FDWARDS	£5,820	£873	£873	£7,566
2012638	EDWARDS PRIMARY SCHOOL	£16,366	£2,455	£2,455	£21,276
		£10,337	· ·		•
2012641	KILLEN PRIMARY SCHOOL DENAMONA PRIMARY	£10,337	£1,550	£1,550	£13,437
2012660	SCHOOL	£6,652	£998	£998	£8,648
2012000	LANGFIELD PRIMARY	20,002	2000	2000	20,010
2012671	SCHOOL	£4,535	£680	£680	£5,895
	STRABANE CONTROLLED				
2012708	PRIMARY SCHOOL	£18,217	£2,733	£2,733	£23,683
	DONEMANA PRIMARY	00 == 4	04.400	04.400	242.2
2012711	SCHOOL JONES MEMORIAL	£9,751	£1,463	£1,463	£12,677
2016003	PRIMARY SCHOOL	£14,419	£2,163	£2,163	£18,745
2010003	ARTIGARVAN PRIMARY	214,419	22,103	22,103	210,743
2016068	SCHOOL	£11,528	£1,729	£1,729	£14,986
	GREENHAW PRIMARY	,	,	,	,
2016071	SCHOOL	£19,314	£2,897	£2,897	£25,108
2016089	GIBSON PRIMARY SCHOOL	£19,275	£2,891	£2,891	£25,057
2016124	ASHLEA PRIMARY	£8,164	£1,225	£1,225	£10,614
2016184	LICK PRIMARY SCHOOL	£6,879	£1,032	£1,032	£8,943
2016203	LISNAGELVIN PRIMARY SCHOOL	£23,940	£3,591	£3,591	£31,122
2010203	NEWTOWNSTEWART	123,940	£3,391	£3,391	٤٥١,١٧٧
2016262	MODEL PRIMARY SCHOOL	£7,030	£1,054	£1,054	£9,138
	LIMAVADY CENTRAL	2.,000	21,001	2.,001	23,103
2016426	PRIMARY SCHOOL	£21,619	£3,243	£3,243	£28,105
	SION MILLS PRIMARY				
2016442	SCHOOL	£16,895	£2,534	£2,534	£21,963

	FOUNTAIN PRIMARY SCHOOL				
2016564	0011002	£10,224	£1,534	£1,534	£13,292
2016645	BREADY JUBILEE PRIMARY SCHOOL	£11,075	£1,661	£1,661	£14,397
2016656	DRUMRANE PRIMARY SCHOOL	£11,414	£1,712	£1,712	£14,838
2016700	GAELSCOIL NEACHITAIN	£8,768	£1,315	£1,315	£11,398
2010700	ARDSTRAW JUBILEE	20,700	21,010	21,010	211,000
2016701	PRIMARY SCHOOL ROSEMOUNT PRIMARY	£8,844	£1,327	£1,327	£11,498
2030364	SCHOOL	£20,202	£3,030	£3,030	£26,262
2030373	NAZARETH HOUSE PRIMARY SCHOOL	£17,726	£2,659	£2,659	£23,044
2030381	HOLY CHILD PRIMARY SCHOOL, LONDONDERRY ST MARY'S PRIMARY	£17,612	£2,642	£2,642	£22,896
2031869	SCHOOL, NEWTOWNBUTLER	£14,532	£2,180	£2,180	£18,892
2031876	ST MARY'S PRIMARY SCHOOL, BROOKEBOROUGH	£6,123	£918	£918	£7 050
2031070	ST MARY'S PRIMARY	10,123	1916	1910	£7,959
2031895	SCHOOL, MAGUIRESBRIDGE	£9,600	£1,440	£1,440	£12,480
2031898	ST PAUL'S PRIMARY SCHOOL, IRVINESTOWN	£16,081	£2,412	£2,412	£20,905
2031901	ST RONAN'S PRIMARY SCHOOL, LISNASKEA	£19,663	£2,949	£2,949	£25,561
2032212	GLENDERMOTT PRIMARY SCHOOL	£12,094	£1,814	£1,814	£15,722
2032263	ST CANICE'S PRIMARY SCHOOL, FEENY	£10,734	£1,610	£1,610	£13,954
2032286	ST MATTHEW'S PRIMARY SCHOOL, LIMAVADY	£8,920	£1,338	£1,338	£11,596
000007	TERMONCANICE PRIMARY	222.222	00.450	00.450	000 004
2032287	SCHOOL LISTRESS PRIMARY	£23,063	£3,459	£3,459	£29,981
2032300	SCHOOL TUMATERY PRIMARY	£4,309	£646	£646	£5,601
2032603	TUMMERY PRIMARY SCHOOL	£5,442	£816	£816	£7,074
2032612	ST MATTHEW'S PRIMARY SCHOOL, GARVAGHEY	£4,989	£748	£748	£6,485
2032662	ST BRIGID'S PRIMARY SCHOOL, MOUNTFIELD	£4,611	£692	£692	£5,995
2032682	ST EUGENE'S PRIMARY SCHOOL, VICTORIA BRIDGE	£6,879	£1,032	£1,032	£8,943
	ST LAWRENCE'S PRIMARY			,	
2032684	SCHOOL ST BRIGID'S PRIMARY	£17,764	£2,665	£2,665	£23,094
2032685	SCHOOL, CRANAGH ST CAIREALL'S PRIMARY	£4,309	£646	£646	£5,601
2032694	SCHOOL	£8,768	£1,315	£1,315	£11,398
2032700	ST JOSEPH'S PRIMARY SCHOOL, DRUMQUIN	£11,641	£1,746	£1,746	£15,133
2032702	EVISH PRIMARY SCHOOL (due to close 31st Aug 2016)				£1,229

2032712	GORTNAGARN PRIMARY SCHOOL (due to close 31st Aug 2016)				£945
2032112	ALTISHANE PRIMARY				2940
2032722	SCHOOL	£3,553	£533	£533	£4,619
2032724	LOUGHASH PRIMARY SCHOOL	£4,913	£737	£737	£6,387
2022720	ST COLUMBA'S PRIMARY		C4 040	C4 040	
2032730	SCHOOL, CLADY ST COLUMBKILLE'S	£12,265	£1,840	£1,840	£15,945
2032737	PRIMARY SCHOOL, CARRICKMORE	£19,673	£2,951	£2,951	£25,575
2033706	FAUGHANVALE PRIMARY SCHOOL	£15,440	£2,316	£2,316	£20,072
2033707	MULLABUOY PRIMARY SCHOOL	£8,920	£1,338	£1,338	£11,596
2000101	ST AIDAN'S PRIMARY	20,020	21,000	21,000	211,000
2033708	SCHOOL MAGILLIGAN	£6,274	£941	£941	£8,156
	ST PATRICK'S PRIMARY SCHOOL,				
2036008	NEWTOWNSTEWART	£10,904	£1,636	£1,636	£14,176
2036032	ST JOHN'S PRIMARY SCHOOL, BLIGH'S LANE	£23,675	£3,551	£3,551	£30,777
	ST CANICE'S PRIMARY	,			
2036045	SCHOOL, DUNGIVEN ST ANNE'S PRIMARY	£19,559	£2,934	£2,934	£25,427
2036069	SCHOOL, DERRY	£22,443	£3,366	£3,366	£29,175
2036082	ST COLMCILLES PRIMARY SCHOOL, CLAUDY	£17,197	£2,580	£2,580	£22,357
2000002	STEELSTOWN PRIMARY	211,101	22,000	22,000	222,001
2036084	SCHOOL ST PALILIE	£21,033	£3,155	£3,155	£27,343
2036085	ST PETER'S & ST PAUL'S PRIMARY SCHOOL	£5,442	£816	£816	£7,074
2036094	ST PATRICK'S PRIMARY SCHOOL, CASTLEDERG	£18,822	£2,823	£2,823	£24,468
	ST MARY'S PRIMARY				
2036095	SCHOOL, CLOUGHCOR ST PETER'S PRIMARY	£14,816	£2,222	£2,222	£19,260
2036097	SCHOOL, PLUMBRIDGE	£8,542	£1,281	£1,281	£11,104
2036142	ST BRIGID'S PRIMARY SCHOOL, CARNHILL	£20,031	£3,005	£3,005	£26,041
	ST OLIVER PLUNKETT PRIMARY SCHOOL,				
2036143	STRATHFOYLE	£15,761	£2,364	£2,364	£20,489
2026140	ST FINLOUGH'S PRIMARY	CO 464	C4 225	C4 00F	C10 C14
2036149	SCHOOL, SISTRAKEEL ST DYMPNA'S PRIMARY	£8,164	£1,225	£1,225	£10,614
2036186	SCHOOL, DROMORE ST JOHN'S PRIMARY	£15,647	£2,347	£2,347	£20,341
2036187	SCHOOL, DERNAFLAW	£11,924	£1,789	£1,789	£15,502
2036227	ST PAUL'S PRIMARY SCHOOL, SLIEVEMORE	£13,342	£2,001	£2,001	£17,344
	ST DAVOG'S PRIMARY				
2036258	SCHOOL, BELLEEK SACRED HEART PRIMARY	£9,524	£1,429	£1,429	£12,382
2036259	SCHOOL, TRENCH ROAD	£21,052	£3,158	£3,158	£27,368
2036288	GOOD SHEPHERD PRIMARY SCHOOL	£21,600	£3,240	£3,240	£28,080
	ST PATRICK'S PRIMARY				
2036387	SCHOOL, DONEMANA	£4,913	£737	£737	£6,387

T	OUDIOT THE KIND DDIMADY	T			
2026440	CHRIST THE KING PRIMARY	C4E 606	CO 252	CO OFO	C20, 202
2036449	SCHOOL, OMAGH ST MARY'S PRIMARY	£15,686	£2,353	£2,353	£20,392
2036458	SCHOOL, GORTNAGHEY	CG 576	£986	£986	CO E 40
2030436	ST THERESA'S PRIMARY	£6,576	1,900	1,900	£8,548
2026450	SCHOOL, GLEBE	£0.927	C1 474	C1 171	C10 775
2036459	ST THERESE'S PRIMARY	£9,827	£1,474	£1,474	£12,775
2036461	SCHOOL, LENAMORE	£20,390	£3,059	£3,059	£26,508
2030401	CHAPEL ROAD PRIMARY	220,390	23,039	23,039	220,300
2036465	SCHOOL	£15,496	£2,324	£2,324	£20,144
2030403	HOLY FAMILY PRIMARY	213,430	22,324	22,024	220,144
	SCHOOL,				
2036472	BALLYMAGROARTY	£22,670	£3,401	£3,401	£29,472
	ST EITHNE'S PRIMARY	222,010	20,101	20,101	~
	SCHOOL,				
2036473	BALLYMAGROARTY	£21,165	£3,175	£3,175	£27,515
	LONGTOWER PRIMARY	,	25,115	,	,
2036475	SCHOOL	£18,066	£2,710	£2,710	£23,486
	HOLLYBUSH PRIMARY	,	,	,	,
2036533	SCHOOL	£21,383	£3,207	£3,207	£27,797
	ST EUGENE'S PRIMARY				
2036555	SCHOOL, LONDONDERRY	£13,285	£1,993	£1,993	£17,271
2036574	BUNSCOIL CHOLMCILLE	£10,337	£1,550	£1,550	£13,437
	ST PATRICK'S PRIMARY				
2036581	SCHOOL, PENNYBURN	£25,951	£3,893	£3,893	£33,737
	HOLY TRINITY PRIMARY				
2036632	SCHOOL, ENNISKILLEN	£24,666	£3,700	£3,700	£32,066
	ST MARY'S PRIMARY				
2036696	SCHOOL, STRABANE	£24,968	£3,745	£3,745	£32,458
	ST CATHERINE'S PRIMARY				
2036703	SCHOOL	£22,489	£3,373	£3,373	£29,235
	GAELSCOIL UÍ				
2046638	DHOCHARTAIGH	£13,172	£1,976	£1,976	£17,124
2046646	GAELSCOIL EADAIN MHOIR	£11,982	£1,797	£1,797	£15,576
2046669	BUNSCOIL AN TRAONAIGH	£5,669	£850	£850	£7,369
2046677	GAELSCOIL NA GCRANN	£12,435	£1,865	£1,865	£16,165
2046687	GAELSCOIL NA DAROIGE	£7,332	£1,100	£1,100	£9,532
	GROARTY PRIMARY				
2052035	SCHOOL	£4,989	£748	£748	£6,485
	OAKGROVE INTEGRATED				
2066558	PRIMARY SCHOOL	£21,524	£3,229	£3,229	£27,982
	ROE VALLEY INTEGRATED				
2066665	PRIMARY SCHOOL	£13,796	£2,069	£2,069	£17,934
0440000	THE ACADEMY NURSERY	00.074	00.44	00.44	00.450
2116023	SCHOOL	£6,274	£941	£941	£8,156
0440000	STRATHFOYLE NURSERY	00.074	00.44	00.44	00.450
2116232	SCHOOL	£6,274	£941	£941	£8,156
	LISNAGELVIN NURSERY				
2116233	SCHOOL	£6,274	£941	£941	CO 1EG
2110233	BLIGH'S LANE NURSERY	20,274	1941	1.541	£8,156
2116266	SCHOOL	£6,501	£975	£975	£8,451
2110200	CARNHILL NURSERY	20,001	Lard	2313	£0,43 I
2116267	SCHOOL	£6,198	£930	£930	£8,058
2110201	GALLIAGH NURSERY	۵۵, ۱۵۵	2300	2300	20,000
	SCHOOL				
2116336	33332	£6,425	£964	£964	£8,353
	BELMONT NURSERY	20,120	2001	2001	20,000
2116345	SCHOOL	£6,425	£964	£964	£8,353
					,

	TENENCH BOAR MURGERY	Г	1		
0446040	TRENCH ROAD NURSERY	00.050	0050	0050	00.054
2116348	SCHOOL	£6,350	£952	£952	£8,254
0040005	CASTLEDERG HIGH	004 500	00.004	00.004	000 000
2210065	SCHOOL	£21,562	£3,234	£3,234	£28,030
2210302	LIMAVADY HIGH SCHOOL	£24,914	£3,737	£3,737	£32,388
2210306	LISNEAL COLLEGE	£23,819	£3,573	£3,573	£30,965
0000077	ST MARY'S HIGH SCHOOL,	004.050	00.000	00.000	004 000
2230077	LIMAVADY	£24,053	£3,608	£3,608	£31,269
0000004	ST MARY'S COLLEGE,	000 000	CO 000	00.000	COO 000
2230081	LONDONDERRY	£26,003	£3,900	£3,900	£33,803
222000	ST MARY'S HIGH SCHOOL,	CO 005	C4 240	C4 240	C44 CO2
2230085	BROLLAGH ST FANCHEA'S COLLEGE	£8,995	£1,349	£1,349	£11,693
2230099		C10.056	c2 002	c2 002	C25 042
2230099	ST JOSEPH'S COLLEGE,	£19,956	£2,993	£2,993	£25,942
2230100	ENNISKILLEN	£17,839	£2,676	£2,676	£23,191
2230100	ST MARY'S SECONDARY	£17,039	£2,070	£2,070	223,191
2230109	SCHOOL, IRVINESTOWN	£12,038	£1,806	£1,806	£15 650
2230109	ST PATRICKS & ST BRIGIDS	£12,030	£1,000	£1,000	£15,650
2230122	HIGH SCHOOL	CO2 124	C2 460	C2 460	ຕວດ ດຄວ
2230122	ST JOSEPH'S SECONDARY	£23,124	£3,469	£3,469	£30,062
2230131	SCHOOL, LONDONDERRY	£26,026	£3,904	£3,904	£33,834
	,	·	£3,904 £3.445		
2230138	DEAN MAGUIRC COLLEGE	£22,968	£3,445	£3,445	£29,858
2230144	ST PATRICK'S COLLEGE, DUNGIVEN	C17 600	C2 652	£2,653	£22,994
2230144	ST JOHN'S COLLEGE	£17,688 £14,192	£2,653 £2,129	£2,653 £2,129	£22,994 £18,450
2230146	ST CECILIA'S COLLEGE	£14,192 £25,670	£2,129 £3,851	£3,851	£33,372
2230100		£25,670	٤٥,٥٥١	٤٥,٥٥١	133,312
2230190	ST COMHGHALL'S COLLEGE	C22 715	C2 407	£3,407	C20 E20
2230190	ST BRIGID'S COLLEGE,	£22,715	£3,407	23,407	£29,529
2230225	CARNHILL	C22 705	CO EEG	£3,556	C20 017
2230223	SACRED HEART COLLEGE,	£23,705	£3,556	23,550	£30,817
2230298	OMAGH	£25,791	£3,869	£3,869	£33,529
2230290	HOLY CROSS COLLEGE	£31,098	£4,665	£4,665	£40,428
2230301	OAKGROVE INTEGRATED	£31,090	£4,005	£4,005	140,420
2260276	COLLEGE	£25,655	£3,848	£3,848	£33,351
2200270	DRUMRAGH INTEGRATED	£25,055	£3,040	23,040	233,331
2260283	COLLEGE	£24,370	£3,656	£3,656	£31,682
2200203	KNOCKAVOE SCHOOL &	224,370	23,030	23,030	231,002
2316528	RESOURCE CENTRE	£10,621	£1,593	£1,593	£13,807
2010020	ARVALEE SCHOOL AND	210,021	21,000	21,000	210,007
2316661	RESOURCE CENTRE	£10,904	£1,636	£1,636	£14,176
2010001	ROSSMAR SPECIAL	210,004	21,000	21,000	۲۱۰۰,۱۲۰
2316662	SCHOOL	£9,941	£1,491	£1,491	£12,923
2316694	WILLOW BRIDGE SCHOOL	£11,697	£1,755	£1,755	£15,207
2010004	ARDNASHEE SCHOOL &	211,001	21,700	21,700	210,201
2316695	COLLEGE	£18,331	£2,750	£2,750	£23,831
2410311	STRABANE ACADEMY	£23,932	£3,590	£3,590	£31,112
2420052	THORNHILL COLLEGE	£30,063	£4,509	£4,509	£39,081
2-120002	ST COLUMB'S COLLEGE,	200,000	27,000	٤٦,٥٥٥	200,001
2420054	LONDONDERRY	£30,864	£4,630	£4,630	£40,124
2420229	FOYLE COLLEGE	£25,679	£3,852	£3,852	£33,383
2420223	LUMEN CHRISTI COLLEGE	£25,920	£3,888	£3,888	£33,696
Z-120201	LOWER OF INTO IT COLLEGE	220,320	Sub-total We		£2,704,860
	NORT	H EASTERN RE			~=,1 0-7,000
	LARNE AND INVER	, .9 / / / / / /			
3010486	PRIMARY SCHOOL	£14,532	£2,180	£2,180	£18,892
55.5.50	HARRYVILLE PRIMARY	217,002	<i>جد</i> , ۱۰۰۰	~=,100	~10,002
3010781	SCHOOL	£9,676	£1,451	£1,451	£12,578
1 20 10101	30.100=	~0,070	~ 1, TO 1	~ 1,701	~ , 0 / 0

	LANDHEAD PRIMARY				
3010795	SCHOOL	£7,257	£1,088	£1,088	£9,433
	WHITEHOUSE PRIMARY	·	,	·	·
3010827	SCHOOL	£22,216	£3,332	£3,332	£28,880
	ANTRIM PRIMARY SCHOOL	·	·		
3010829	(NEW)	£24,023	£3,603	£3,603	£31,229
	CARRICKFERGUS CENTRAL		,	,	•
3010841	PRIMARY SCHOOL	£7,710	£1,157	£1,157	£10,024
	THE WILLIAM PINKERTON	·	,	·	·
	MEMORIAL PRIMARY				
3010842	SCHOOL	£8,617	£1,293	£1,293	£11,203
	SUNNYLANDS PRIMARY	,	,	,	•
3010860	SCHOOL	£13,342	£2,001	£2,001	£17,344
	ABBOTS CROSS PRIMARY	,	,	,	,
3010862	SCHOOL	£19,370	£2,906	£2,906	£25,182
3010870	MOYLE PRIMARY SCHOOL	£20,768	£3,115	£3,115	£26,998
	BUSHMILLS PRIMARY		,,,,,,,,,,,,,,,,,,,,,,,,,,,,,,,,,,,,,,,	, , ,	, , , , , , , , , , , , , , , , , , , ,
3010873	SCHOOL	£10,734	£1,610	£1,610	£13,954
	KINGS PARK PRIMARY		,	,	
3010880	SCHOOL, NEWTOWNABBEY	£21,165	£3,175	£3,175	£27,515
3010883	LINN PRIMARY SCHOOL	£21,165	£3,175	£3,175	£27,515
33.333	RATHCOOLE PRIMARY	~,.00	20,110	20,	22.,0.0
3010895	SCHOOL	£10,734	£1,610	£1,610	£13,954
	KILLOWEN PRIMARY	,	,	,	,
3012237	SCHOOL, COLERAINE	£15,496	£2,324	£2,324	£20,144
	MILLBURN PRIMARY	·	,	·	•
3012264	SCHOOL	£20,315	£3,047	£3,047	£26,409
	BALLYKEEL PRIMARY	,	,	,	,
3013315	SCHOOL	£21,733	£3,260	£3,260	£28,253
	CAMPHILL PRIMARY				
3013322	SCHOOL	£21,241	£3,186	£3,186	£27,613
3013325	LEANEY PRIMARY SCHOOL	£18,785	£2,818	£2,818	£24,421
	BALLYCRAIGY PRIMARY				
3013331	SCHOOL	£12,265	£1,840	£1,840	£15,945
	SILVERSTREAM PRIMARY	School is eligib	le for 2016/17 ES		
3016005	SCHOOL		that it wishes	to turn down o	offer of funding
	GREYSTONE PRIMARY				
3016037	SCHOOL	£14,645	£2,197	£2,197	£19,039
	HOLLYBANK PRIMARY				
3016038	SCHOOL	£11,811	£1,772	£1,772	£15,355
3016040	ARMOY PRIMARY SCHOOL	£8,390	£1,259	£1,259	£10,908
	HARPURS HILL PRIMARY				
3016052	SCHOOL	£16,554	£2,483	£2,483	£21,520
	PARKHALL PRIMARY				
3016058	CCHOOL				£20,439
	SCHOOL	£15,723	£2,358	£2,358	220,400
	DUNCLUG PRIMARY	£15,723	£2,358	£2,358	220,400
3016063	DUNCLUG PRIMARY SCHOOL	£15,723 £7,332	£2,358 £1,100	£2,358 £1,100	£9,532
	DUNCLUG PRIMARY	£7,332		·	
3016063 3016170	DUNCLUG PRIMARY SCHOOL BALLYHENRY PRIMARY SCHOOL			·	
3016170	DUNCLUG PRIMARY SCHOOL BALLYHENRY PRIMARY SCHOOL WOODLAWN PRIMARY	£7,332 £13,058	£1,100 £1,959	£1,100 £1,959	£9,532 £16,976
	DUNCLUG PRIMARY SCHOOL BALLYHENRY PRIMARY SCHOOL WOODLAWN PRIMARY SCHOOL	£7,332	£1,100	£1,100	£9,532
3016170 3016225	DUNCLUG PRIMARY SCHOOL BALLYHENRY PRIMARY SCHOOL WOODLAWN PRIMARY	£7,332 £13,058 £17,651	£1,100 £1,959 £2,648	£1,100 £1,959 £2,648	£9,532 £16,976 £22,947
3016170	DUNCLUG PRIMARY SCHOOL BALLYHENRY PRIMARY SCHOOL WOODLAWN PRIMARY SCHOOL EARLVIEW PRIMARY	£7,332 £13,058	£1,100 £1,959	£1,100 £1,959	£9,532 £16,976
3016170 3016225 3016249	DUNCLUG PRIMARY SCHOOL BALLYHENRY PRIMARY SCHOOL WOODLAWN PRIMARY SCHOOL EARLVIEW PRIMARY	£7,332 £13,058 £17,651 £16,176	£1,100 £1,959 £2,648 £2,426	£1,100 £1,959 £2,648 £2,426	£9,532 £16,976 £22,947 £21,028
3016170 3016225	DUNCLUG PRIMARY SCHOOL  BALLYHENRY PRIMARY SCHOOL  WOODLAWN PRIMARY SCHOOL  EARLVIEW PRIMARY  BALLYSALLY PRIMARY SCHOOL	£7,332 £13,058 £17,651	£1,100 £1,959 £2,648	£1,100 £1,959 £2,648	£9,532 £16,976 £22,947
3016170 3016225 3016249 3016252	DUNCLUG PRIMARY SCHOOL  BALLYHENRY PRIMARY SCHOOL  WOODLAWN PRIMARY SCHOOL  EARLVIEW PRIMARY  BALLYSALLY PRIMARY SCHOOL  CLOUGHMILLS PRIMARY	£7,332 £13,058 £17,651 £16,176 £17,159	£1,100 £1,959 £2,648 £2,426 £2,574	£1,100 £1,959 £2,648 £2,426 £2,574	£9,532 £16,976 £22,947 £21,028 £22,307
3016170 3016225 3016249	DUNCLUG PRIMARY SCHOOL  BALLYHENRY PRIMARY SCHOOL  WOODLAWN PRIMARY SCHOOL  EARLVIEW PRIMARY  BALLYSALLY PRIMARY SCHOOL  CLOUGHMILLS PRIMARY SCHOOL	£7,332 £13,058 £17,651 £16,176	£1,100 £1,959 £2,648 £2,426	£1,100 £1,959 £2,648 £2,426	£9,532 £16,976 £22,947 £21,028
3016170 3016225 3016249 3016252	DUNCLUG PRIMARY SCHOOL  BALLYHENRY PRIMARY SCHOOL  WOODLAWN PRIMARY SCHOOL  EARLVIEW PRIMARY  BALLYSALLY PRIMARY SCHOOL  CLOUGHMILLS PRIMARY	£7,332 £13,058 £17,651 £16,176 £17,159	£1,100 £1,959 £2,648 £2,426 £2,574	£1,100 £1,959 £2,648 £2,426 £2,574	£9,532 £16,976 £22,947 £21,028 £22,307

3030719	ST OLCAN'S PRIMARY SCHOOL	£7,861	£1,179	£1,179	£10,219
3030713	ST ANTHONY'S PRIMARY	21,001	21,175	21,173	210,213
3030900	SCHOOL, LARNE	£9,071	£1,361	£1,361	£11,793
	ST JOHN'S PRIMARY				
3033709	SCHOOL, COLERAINE	£13,058	£1,959	£1,959	£16,976
2026020	ST MARY'S PRIMARY	C17 000	CO 551	CO 551	C22 110
3036039	SCHOOL, GLENVIEW ST JOSEPH'S PRIMARY	£17,008	£2,551	£2,551	£22,110
3036050	SCHOOL, ANTRIM	£18,595	£2,789	£2,789	£24,173
	ST PATRICK'S & ST	,,,,,,,,,,,,,,,,,,,,,,,,,,,,,,,,,,,,,,,	, , , , , , , , , , , , , , , , , , , ,	, , , , ,	, -
	BRIGID'S PRIMARY				
3036559	SCHOOL	£19,937	£2,990	£2,990	£25,917
2026670	ST BRIGID'S PRIMARY	C24 207	C2 10E	C2 40E	CO7 607
3036679	SCHOOL, BALLYMENA DESERTMARTIN PRIMARY	£21,297	£3,195	£3,195	£27,687
3042162	SCHOOL	£4,006	£601	£601	£5,208
3046653	GAELSCOIL AN CHAISTIL	£10,280	£1,542	£1,542	£13,364
	CARHILL INTEGRATED	,	,	,	,
3052071	PRIMARY SCHOOL	£7,332	£1,100	£1,100	£9,532
	BALLYCASTLE				
	INTEGRATED PRIMARY SCHOOL				
3053333	SCHOOL	£15,610	£2,341	£2,341	£20,292
0000000	SIX MILE INTEGRATED	210,010	22,041	22,041	220,202
3056231	PRIMARY SCHOOL	£9,222	£1,383	£1,383	£11,988
	ROUND TOWER				
	INTEGRATED PRIMARY				222 224
3056248	SCHOOL BRAIDSIDE INTEGRATED	£18,331	£2,750	£2,750	£23,831
3066551	PRIMARY SCHOOL	£19,351	£2,903	£2,903	£25,157
0000001	SUNNYLANDS NURSERY	210,001	22,000	22,000	220,107
3116150	SCHOOL	£6,198	£930	£930	£8,058
	MOSSLEY NURSERY				
3116162	SCHOOL	£6,198	£930	£930	£8,058
3116167	STEEPLE NURSERY SCHOOL	CO 617	£1,293	£1,293	£11,203
3110107	KYLEMORE NURSERY	£8,617	£1,293	£1,293	£11,203
3116215	SCHOOL (NEW)	£6,237	£936	£936	£8,109
	BALLYSALLY NURSERY	,			,
3116263	SCHOOL	£6,198	£930	£930	£8,058
0400400	ST JOSEPH'S NURSERY	00.504	0075	0075	00.454
3136183	SCHOOL ST ANTHONY'S NURSERY	£6,501	£975	£975	£8,451
3136332	SCHOOL	£6,198	£930	£930	£8,058
3130332	LARNE HIGH SCHOOL	20,190	2930	2930	20,030
3210038	(NEW)	£22,851	£3,428	£3,428	£29,707
	BALLÝMONEY HIGH				
3210133	SCHOOL	£24,370	£3,656	£3,656	£31,682
224222	GLENGORMLEY HIGH	005 407	00.045	00.045	000 007
3210202 3210222	SCHOOL DUNLUCE HIGH SCHOOL	£25,437 £20,277	£3,815 £3,042	£3,815 £3,042	£33,067 £26,361
3210222	COLERAINE COLLEGE	£20,277 £15,949	£3,042 £2,392	£3,042 £2,392	£20,733
JZ 10300	ABBEY COMMUNITY	£10,343	22,032	<i>ـد</i> ر,٥٥٤	220,133
	COLLEGE				
3210313		£24,098	£3,615	£3,615	£31,328
	OUR LADY OF LOURDES				
3230075	HIGH SCHOOL	£16,441	£2,466	£2,466	£21,373
2220004	ST PATRICK'S COLLEGE	633 400	£3 400	C2 400	C20 4E0
3230084	BALLYMENA	£23,199	£3,480	£3,480	£30,159

2020440	ST JOSEPH'S COLLEGE,	040.500	00.770	00.770	004.070
3230110 3230203	COLERAINE (NEW)  EDMUND RICE COLLEGE	£18,520 £23,940	£2,778 £3,591	£2,778 £3,591	£24,076 £31,122
3230203	CRUMLIN INTEGRATED	£23,940	£3,591	£3,591	£31,122
3250149	COLLEGE (NEW)	£9,827	£1,474	£1,474	£12,775
3230143	PARKHALL INTEGRATED	23,021	۲۱,474	۲۱,474	212,110
3250207	COLLEGE	£24,560	£3,684	£3,684	£31,928
	NORTH COAST	1,7000		22,00	
3260290	INTEGRATED COLLEGE	£18,840	£2,826	£2,826	£24,492
	ROSSTULLA SPECIAL				
3310018	SCHOOL	£13,625	£2,044	£2,044	£17,713
	SANDELFORD SPECIAL				
3316512	SCHOOL	£14,759	£2,214	£2,214	£19,187
2246544	RODDENSVALE SPECIAL	CO E 1 O	C4 070	C4 070	C11 071
3316514	SCHOOL (NEW) THORNFIELD HOUSE	£8,518	£1,278	£1,278	£11,074
l	SCHOOL				
3316547	SCHOOL	£10,624	£1,594	£1,594	£13,812
0010047	KILRONAN SPECIAL	210,024	21,004	21,004	210,012
3316570	SCHOOL	£10,110	£1,516	£1,516	£13,142
· -	RIVERSIDE SPECIAL	-,	, , , , ,	- ,	-, —
3316609	SCHOOL	£6,803	£1,020	£1,020	£8,843
	CASTLETOWER SPECIAL				
3316676	SCHOOL	£17,764	£2,665	£2,665	£23,094
	JORDANSTOWN SPECIAL	244 = 24	04 =00	24 = 22	0.4 = 0 = 0
3340002	SCHOOL	£11,594	£1,739	£1,739	£15,072
			Sub-total N	orth Eastern Region	£1,399,735
				Region	£1,399,135
		H EASTERN RE	GION		
	LARGYMORE PRIMARY	0.40.000	22.25	22.2	0.4= =00
4010743	SCHOOL	£13,682	£2,052	£2,052	£17,786
4040007	LISBURN CENTRAL	C1E 000	C2 200	C2 200	C20 704
4010807	PRIMARY SCHOOL SEYMOUR HILL PRIMARY	£15,988	£2,398	£2,398	£20,784
4010882	SCHOOL	£16,593	£2,489	£2,489	£21,571
4010885	TONAGH PRIMARY SCHOOL	£17,159	£2,574	£2,574	£22,307
1010000	NEWTOWNARDS MODEL	211,100	22,011	22,011	222,001
4011345	PRIMARY SCHOOL	£21,411	£3,212	£3,212	£27,835
	KIRKISTOWN PRIMARY	·	·		
4011373	SCHOOL	£9,146	£1,372	£1,372	£11,890
	VICTORIA PRIMARY				
4011488	SCHOOL, BALLYHALBERT	£12,378	£1,857	£1,857	£16,092
4044507	PORTAVOGIE PRIMARY	040 547	00.470	00.470	004 470
4011507	SCHOOL BALLYWALTER PRIMARY	£16,517	£2,478	£2,478	£21,473
4011566	SCHOOL	£13,738	£2,061	£2,061	£17,860
4011300	CASTLEWELLAN PRIMARY	£13,730	£2,001	£2,001	£17,000
4011599	SCHOOL	£6,198	£930	£930	£8,058
1011000	CREGAGH PRIMARY	20,100	2000	2000	20,000
4011632	SCHOOL	£13,965	£2,095	£2,095	£18,155
	KILLYLEAGH PRIMARY	, , , , , , , , , , , , , , , , , , , ,	,	, , , , , , , ,	
	SCHOOL				
4011634		£9,751	£1,463	£1,463	£12,677
	CLANDEBOYE PRIMARY	T			
4011670	SCHOOL	£18,595	£2,789	£2,789	£24,173
4044004	MILLISLE PRIMARY	040 444	00.400	00.400	004.070
4011681	SCHOOL PARK PRIMARY	£16,441	£2,466	£2,466	£21,373
4013013	BELVOIR PARK PRIMARY	£10 390	മാ വര	പോ വര	£35 305
4013013	SCHOOL	£19,389	£2,908	£2,908	£25,205

	T =			ı	
4013023	BLOOMFIELD PRIMARY SCHOOL	£21,562	£3,234	£3,234	£28,030
1010020	TULLYCARNET PRIMARY	221,002	20,201	20,201	220,000
4013038	SCHOOL	£7,635	£1,145	£1,145	£9,925
	KNOCKMORE PRIMARY	, , , , , , , , , , , , , , , , , , , ,	,	, , ,	,.
4013334	SCHOOL	£14,023	£2,103	£2,103	£18,229
	KILCOOLEY PRIMARY	,	·	,	,
4016002	SCHOOL	£14,362	£2,154	£2,154	£18,670
	LONDONDERRY PRIMARY				
	SCHOOL				
4016004		£20,863	£3,129	£3,129	£27,121
	WEST WINDS PRIMARY				
4016083	SCHOOL	£14,419	£2,163	£2,163	£18,745
	OLD WARREN PRIMARY				
4016144	SCHOOL	£12,151	£1,823	£1,823	£15,797
4040005	DOWNPATRICK PRIMARY	0.45 700	00.050	00.050	000 400
4016235	SCHOOL	£15,723	£2,358	£2,358	£20,439
4040500	BROOKLANDS PRIMARY	000 000	00.405	00.405	000 000
4016503	SCHOOL ST JOSEPH'S PRIMARY	£23,236	£3,485	£3,485	£30,206
4031231	SCHOOL, BALLYCRUTTLE	£6,501	£975	£975	£8,451
4031231	CHRIST THE KING PRIMARY	20,301	2313	Lard	20,431
4031328	SCHOOL, BALLYNAHINCH	£9,997	£1,500	£1,500	£12,997
4001020	,	25,551	21,000	21,000	212,001
4004670	ST MARY'S PRIMARY	00.700	04.045	C4 04E	C44 200
4031673	SCHOOL, ARDGLASS ST ANNE'S PRIMARY	£8,768	£1,315	£1,315	£11,398
4033008	SCHOOL, DONAGHADEE	£5,972	£896	£896	£7,764
4033006	ST MARY'S PRIMARY	£3,912	2090	2090	£1,104
4033036	SCHOOL, KILLYLEAGH	£9,524	£1,429	£1,429	£12,382
+000000	ST BRIGID'S PRIMARY	25,524	21,725	21,420	212,002
4033040	SCHOOL, DOWNPATRICK	£18,217	£2,733	£2,733	£23,683
1000010	ST ALOYSIUS PRIMARY	210,211	22,700	22,100	220,000
4033306	SCHOOL	£21,675	£3,251	£3,251	£28,177
	ST JOSEPH'S PRIMARY		·		
4036016	SCHOOL, KILLOUGH	£6,576	£986	£986	£8,548
	ST NICHOLAS' PRIMARY				
4036113	SCHOOL, ARDGLASS	£10,734	£1,610	£1,610	£13,954
	ST MALACHY'S PRIMARY				
4036148	SCHOOL, BANGOR	£20,806	£3,121	£3,121	£27,048
	ST COLMCILLE'S PRIMARY				
4036182	SCHOOL, DOWNPATRICK	£15,798	£2,370	£2,370	£20,538
4000005	THE GOOD SHEPHERD	040.070	00.000	00.000	COE 400
4036285	PRIMARY SCHOOL	£19,370	£2,906	£2,906	£25,182
4036480	ST KIERAN'S PRIMARY SCHOOL	£20,901	£3,135	£3,135	£27,171
4030460	OUR LADY QUEEN OF	£20,901	23,133	23,133	£21,111
4036591	PEACE PRIMARY SCHOOL	£20,806	£3,121	£3,121	£27,048
+000001	CHRIST THE REDEEMER	220,000	20,121	20,121	221,040
4036618	PRIMARY SCHOOL	£24,393	£3,659	£3,659	£31,711
	ST MARY'S PRIMARY	,000	23,000	22,000	~~ ,,,,,,,,,,,,,,,,,,,,,,,,,,,,,,,,,,,,
4036635	SCHOOL, NEWCASTLE	£20,466	£3,070	£3,070	£26,606
_	OUR LADY AND ST	,	-,-	,	.,
	PATRICK PRIMARY				
4036693	SCHOOL	£22,035	£3,305	£3,305	£28,645
	HOLY EVANGELIST				
4036702	PRIMARY SCHOOL	£23,592	£3,539	£3,539	£30,670
4046600	SCOIL NA FUISEOIGE	£11,358	£1,704	£1,704	£14,766
	BUNSCOIL BHEANNA				
4046648	BOIRCHE	£8,768	£1,315	£1,315	£11,398

4054500	KIRCUBBIN INTEGRATED	045.040	60.044	00.044	000 000
4051569	PRIMARY SCHOOL (NEW) PORTAFERRY INTEGRATED	£15,610	£2,341	£2,341	£20,292
4051601	PRIMARY SCHOOL	£6,576	£986	£986	£8,548
4031001	BANGOR CENTRAL	20,570	2,300	2900	20,540
	INTEGRATED PRIMARY				
4051680	SCHOOL (NEW)	£24,016	£3,602	£3,602	£31,220
	ANNSBOROUGH PRIMARY			·	
4053009	SCHOOL	£5,442	£816	£816	£7,074
	FORT HILL INTEGRATED				
4053308	PRIMARY SCHOOL	£16,781	£2,517	£2,517	£21,815
4440025	NEWTOWNARDS NURSERY	CC 400	0020	coso	CO 050
4110035	SCHOOL (NEW) BARBOUR NURSERY	£6,198	£930	£930	£8,058
4116018	SCHOOL	£6,198	£930	£930	£8,058
4110010	ST COLMCILLE'S NURSERY	20,130	2000	2000	20,000
4136211	SCHOOL	£6,198	£930	£930	£8,058
	CONVENT OF MERCY	, , , , , , , , , , , , , , , , , , , ,			,,,,,,,,,,,,,,,,,,,,,,,,,,,,,,,,,,,,,,,
4136212	NURSERY SCHOOL	£6,198	£930	£930	£8,058
	GOOD SHEPHERD				
4136286	NURSERY SCHOOL	£6,198	£930	£930	£8,058
	ST LUKE'S NURSERY	00.400	2222	2222	00.050
4136368	SCHOOL ST KIEDANIC NI IDCEDY	£6,198	£930	£930	£8,058
4136481	ST KIERAN'S NURSERY SCHOOL	£6,425	£964	£964	CO 252
4130401	ST THERESE'S NURSERY	10,425	1904	1904	£8,353
4136606	SCHOOL	£6,728	£1,009	£1,009	£8,746
4210012	MOVILLA HIGH SCHOOL	£16,215	£2,432	£2,432	£21,079
4210045	NENDRUM COLLEGE (NEW)	£21,430	£3,215	£3,215	£27,860
4210046	GLASTRY COLLEGE	£24,227	£3,634	£3,634	£31,495
	LISNAGARVEY HIGH				
4210051	SCHOOL	£22,851	£3,428	£3,428	£29,707
4210262	DUNDONALD HIGH SCHOOL	£18,368	£2,755	£2,755	£23,878
4210316	BREDA ACADEMY	£26,268	£3,940	£3,940	£34,148
4000000	ST MARY'S HIGH SCHOOL,	004 007	CO 40E	C2 40F	CO7 CO7
4230023	DOWNPATRICK ST COLMAN'S HIGH	£21,297	£3,195	£3,195	£27,687
4230161	SCHOOL, BALLYNAHINCH	£21,733	£3,260	£3,260	£28,253
4200101	ST MALACHY'S HIGH	221,700	20,200	20,200	220,200
	SCHOOL, CASTLEWELLAN				
4230211	(NEW)	£26,714	£4,007	£4,007	£34,728
	ST COLM'S HIGH SCHOOL,				
4230223	BELFAST	£22,035	£3,305	£3,305	£28,645
4230224	DE LA SALLE HIGH SCHOOL	£20,485	£3,073	£3,073	£26,631
4250024	PRIORY COLLEGE	£23,849	£3,577	£3,577	£31,003
4260200	BLACKWATER INTEGRATED	C1E 000	င္သေ ၁၈၀	c2 200	£20,784
4260309	BEECHLAWN SPECIAL	£15,988	£2,398	£2,398	£20,764
	SCHOOL				
4310008	33.1332	£14,476	£2,171	£2,171	£18,818
	KILLARD HOUSE SPECIAL	,	,	,	2.5,5.5
	SCHOOL				
4310013		£14,986	£2,248	£2,248	£19,482
	ARDMORE HOUSE SPECIAL				
4040040	SCHOOL	00.446	2000	0000	00.445
4310019	BROOKFIELD SPECIAL	£2,419	£363	£363	£3,145
4316022	SCHOOL	£13,228	£1,984	£1,984	£17,196
7010022	LONGSTONE SPECIAL	۲۱۵,۷۷۵	٤١,٥٥4	٤١,٥٥4	۲17,130
4316273	SCHOOL	£13,228	£1,984	£1,984	£17,196
•		, ,	,	,	, .

	PARKVIEW SPECIAL				
4316515	SCHOOL	£14,419	£2,163	£2,163	£18,745
1010010	KNOCKEVIN SPECIAL	211,110	22,100	22,100	210,710
4316516	SCHOOL	£9,524	£1,429	£1,429	£12,382
		,		outh Eastern	,
				Region	£1,499,796
	SO	UTHERN REGION	N		
	LURGAN MODEL PRIMARY				
5010992	SCHOOL	£15,874	£2,381	£2,381	£20,636
	DARKLEY PRIMARY				
5011119	SCHOOL	£7,710	£1,157	£1,157	£10,024
5044407	CARRICK PRIMARY	004 74 4	00.057	60.057	000,000
5011127	SCHOOL, LURGAN HART MEMORIAL PRIMARY	£21,714	£3,257	£3,257	£28,228
5011129	SCHOOL	£21,524	£3,229	£3,229	£27,982
3011129	NEWTOWNHAMILTON	221,324	23,229	23,229	221,902
5011137	PRIMARY SCHOOL	£6,879	£1,032	£1,032	£8,943
	CORTAMLET PRIMARY	20,010	21,000	21,000	
5011175	SCHOOL	£9,600	£1,440	£1,440	£12,480
	BESSBROOK PRIMARY				
5011179	SCHOOL	£9,827	£1,474	£1,474	£12,775
	TULLYGALLY PRIMARY				
5011190	SCHOOL	£14,476	£2,171	£2,171	£18,818
F044F00	DROMORE ROAD PRIMARY	CO 400	04.070	C4 070	C44 00C
5011520	SCHOOL GILFORD PRIMARY	£8,466	£1,270	£1,270	£11,006
5011596	SCHOOL	£9,524	£1,429	£1,429	£12,382
5011611	IVEAGH PRIMARY SCHOOL	£17,310	£2,597	£2,597	£22,504
5011649	KILKEEL PRIMARY SCHOOL	£22,091	£3,314	£3,314	£28,719
	MILLTOWN PRIMARY	12==,001	20,011	22,011	220,110
5011651	SCHOOL (NEW)	£6,274	£941	£941	£8,156
	ANNALONG PRIMARY				
5011684	SCHOOL	£13,172	£1,976	£1,976	£17,124
5040000	MONEYMORE PRIMARY	040.045	00.400	00.400	004.070
5012280	SCHOOL BALLYTREA PRIMARY	£16,215	£2,432	£2,432	£21,079
5012615	SCHOOL	£8,239	£1,236	£1,236	£10,711
3012013	STEWARTSTOWN PRIMARY	20,200	21,200	21,200	210,711
5012643	SCHOOL	£5,594	£839	£839	£7,272
	WALKER MEMORIAL	·			•
5012657	PRIMARY SCHOOL (NEW)	£7,937	£1,191	£1,191	£10,319
	DUNGANNON PRIMARY				
5012720	SCHOOL	£17,500	£2,625	£2,625	£22,750
E016007	MILLINGTON PRIMARY	C24 476	C2 671	C2 671	C21 010
5016007	SCHOOL DICKSON PRIMARY	£24,476	£3,671	£3,671	£31,818
5016065	SCHOOL	£16,063	£2,410	£2,410	£20,883
3010003	DRUMGOR PRIMARY	210,000	22,410	22,410	220,000
5016080	SCHOOL	£18,822	£2,823	£2,823	£24,468
-	BALLYORAN PRIMARY	, -	, = -	,	,
5016117	SCHOOL	£17,461	£2,619	£2,619	£22,699
	QUEEN ELIZABETH II				
F040005	PRIMARY SCHOOL,	2=			06
5016200	POMEROY	£5,065	£760	£760	£6,585
	ST OLIVER PLUNKETT'S				
5030972	PRIMARY SCHOOL, FORKHILL (NEW)	£12,208	£1,831	£1,831	£15,870
3030312	ST MALACHY'S PRIMARY	£12,200	£1,001	£1,001	213,070
5030975	SCHOOL, BALLYMOYER	£7,257	£1,088	£1,088	£9,433
3000010	JOHOGE, DIRECTIVIOTER	٨١,٢٥١	۷,000	۵۱,000	<u> </u>

	T ==				
5031070	ST MICHAEL'S PRIMARY SCHOOL, N'HAMILTON	£7,105	£1,066	£1,066	£9,237
3031070	CLONALIG PRIMARY	£1,105	£1,000	£1,000	19,231
5031086	SCHOOL	£14,476	£2,171	£2,171	£18,818
3031000	ST TERESA'S PRIMARY	214,470	22,171	22,171	210,010
5031107	SCHOOL, TULLYHERRON	£6,047	£907	£907	£7,861
5031107	CLEA PRIMARY SCHOOL	£9,941	£1,491	£1,491	£12,923
3031100	MOUNT ST CATHERINE'S	23,341	21,431	21,431	212,323
5031126	PRIMARY SCHOOL	£16,215	£2,432	£2,432	£21,079
0001120	ST OLIVERS' PRIMARY	210,210	22,702	22,402	221,070
	SCHOOL,				
5031135	CARRICKRAVADDY	£6,652	£998	£998	£8,648
5031146	ANAMAR PRIMARY SCHOOL	£4,913	£737	£737	£6,387
5031148	ST PATRICK'S PRIMARY	CO4 OO4	CO 4.04	CO 404	CO7 EGG
5031146	SCHOOL, CROSSMAGLEN ST PATRICK'S PRIMARY	£21,204	£3,181	£3,181	£27,566
5031158	SCHOOL, NEWRY	£21,789	£3,268	£3,268	£28,325
3031130	ST TERESA'S PRIMARY	221,709	25,200	23,200	220,323
5031160	SCHOOL, LURGAN (NEW)	£14,872	£2,231	£2,231	£19,334
3031100	ST BRIGID'S PRIMARY	214,072	22,201	22,201	219,004
5031163	SCHOOL, G'DRUMMOND	£14,419	£2,163	£2,163	£18,745
3031103	ST BRIGID'S PRIMARY	۲۱۰۰,۰۱۵	22,100	22,100	210,740
5031169	SCHOOL, DRUMILLY	£10,507	£1,576	£1,576	£13,659
3001100	ST PETER'S PRIMARY	210,001	21,010	21,010	210,000
5031176	SCHOOL, CLOUGHREAGH	£20,202	£3,030	£3,030	£26,262
3331113	ST ANTHONY'S PRIMARY	220,202	20,000	20,000	220,202
5031184	SCHOOL, CRAIGAVON	£24,605	£3,691	£3,691	£31,987
	ST JOSEPH'S PRIMARY	,	,	,	,
5031188	SCHOOL, MEIGH	£15,534	£2,330	£2,330	£20,194
	ST JOSEPH'S CONVENT		·	·	
5031340	PRIMARY SCHOOL, NEWRY	£22,761	£3,414	£3,414	£29,589
	ST JOHN'S PRIMARY				
5031669	SCHOOL, GILFORD	£11,301	£1,695	£1,695	£14,691
	ST MACARTAN'S PRIMARY				
5032624	SCHOOL, CLOGHER	£6,576	£986	£986	£8,548
	ST MARY'S PRIMARY				
5032692	SCHOOL, STEWARTSTOWN	£9,600	£1,440	£1,440	£12,480
	ST MARY'S PRIMARY				
5032699	SCHOOL, DUNAMORE	£14,986	£2,248	£2,248	£19,482
5000700	ST PETERS' PRIMARY	045 040	00.000	00.000	040 777
5032703	SCHOOL, MOORTOWN	£15,213	£2,282	£2,282	£19,777
E022712	DERRYCHRIN PRIMARY SCHOOL	C42 200	C4 024	C4 024	C4E 070
5032713	ST PATRICK'S PRIMARY	£12,208	£1,831	£1,831	£15,870
5032717	SCHOOL, MULLINAHOE	£16,971	£2,546	£2,546	£22,063
3032111	ST PAUL'S PRIMARY	£10,971	12,040	£2,540	£22,003
5033003	SCHOOL, CABRA	£8,466	£1,270	£1,270	£11,006
3033003	ST MARY'S PRIMARY	20,400	۲۱,۷۱۷	£1,210	۲1,000
5033004	SCHOOL, RATHFRILAND	£10,280	£1,542	£1,542	£13,364
333333	ST PATRICK'S PRIMARY	~10,200	~1,072	~1,072	~10,004
5033025	SCHOOL, BALLYMAGHERY	£19,541	£2,931	£2,931	£25,403
	ST MARY'S PRIMARY	=:5,5:1	32,001	,	
5036001	SCHOOL, GLASSDRUMMAN	£5,745	£862	£862	£7,469
	ST PATRICK'S PRIMARY	, -	•		•
5036047	SCHOOL, ANNAGHMORE	£17,159	£2,574	£2,574	£22,307
	ST PATRICK'S PRIMARY			·	·
5036099	SCHOOL, CULLYHANNA	£16,101	£2,415	£2,415	£20,931
	ST BRENDAN'S PRIMARY				
5036101	SCHOOL	£22,428	£3,364	£3,364	£29,156

5036108	ST JOSEPH'S PRIMARY SCHOOL, KILLEENAN	£10,451	£1,568	£1,568	£13,587
3030100	ST JOSEPH'S PRIMARY	£10,451	£1,500	£1,500	£13,367
5036110	SCHOOL, BESSBROOK	£20,428	£3,064	£3,064	£26,556
3030110	ST MARY'S PRIMARY	220,420	23,004	23,004	220,550
5036118	SCHOOL, POMEROY	£13,796	£2,069	£2,069	£17,934
3030110	ST PATRICK'S PRIMARY	213,730	22,009	22,009	217,334
5036120	SCHOOL, MONEYMORE	£8,239	£1,236	£1,236	£10,711
3030120	ST LAURENCE O'TOOLE'S	20,200	21,200	21,200	210,711
5036130	PRIMARY SCHOOL	£6,728	£1,009	£1,009	£8,746
3030130	ST JOHN THE BAPTIST	20,120	21,000	21,003	20,140
	PRIMARY SCHOOL,				
5036173	PORTADOWN	£21,902	£3,285	£3,285	£28,472
0000170	ST MALACHY'S PRIMARY	221,002	20,200	20,200	220,172
5036433	SCHOOL, CARNAGAT	£18,444	£2,767	£2,767	£23,978
0000100	ST COLMANS' PRIMARY	210,111	22,707	22,707	220,010
5036545	SCHOOL, KILKEEL	£15,837	£2,376	£2,376	£20,589
0000010	HOLY TRINITY PRIMARY	2.0,00.	22,0.0	~=,0:0	220,000
5036567	SCHOOL, COOKSTOWN	£24,393	£3,659	£3,659	£31,711
	PRESENTATION PRIMARY	22 .,000	20,000	20,000	201,111
5036586	SCHOOL	£18,029	£2,704	£2,704	£23,437
	PRIMATE DIXON PRIMARY	210,000	,		220,101
5036590	SCHOOL	£23,350	£3,503	£3,503	£30,356
	ST FRANCIS' OF ASSISI	,	,	,	,
5036610	PRIMARY SCHOOL	£12,831	£1,925	£1,925	£16,681
	ST FRANCIS' PRIMARY	,	,	,	,
5036633	SCHOOL, LURGAN	£25,716	£3,857	£3,857	£33,430
	ST CLARE'S ABBEY				
5036634	PRIMARY SCHOOL, NEWRY	£22,541	£3,381	£3,381	£29,303
	DRELINCOURT INFANTS				
5046241	SCHOOL	£4,384	£658	£658	£5,700
5046597	BUNSCOIL AN IUIR	£8,844	£1,327	£1,327	£11,498
5046637	GAELSCOIL UÍ NEILL	£14,986	£2,248	£2,248	£19,482
5046692	GAELSCOIL NA MBEANN	£5,745	£862	£862	£7,469
	KILBRONEY INTEGRATED				
5056013	PRIMARY SCHOOL	£11,470	£1,721	£1,721	£14,912
	WINDMILL INTEGRATED				
5066554	PRIMARY SCHOOL	£17,235	£2,585	£2,585	£22,405
	PHOENIX INTEGRATED				
5066657	PRIMARY SCHOOL	£15,610	£2,341	£2,341	£20,292
	RAILWAY STREET				
5110017	NURSERY SCHOOL	£4,384	£658	£658	£5,700
	MILLINGTON NURSERY				
5116189	SCHOOL	£8,390	£1,259	£1,259	£10,908
	KILKEEL NURSERY				
5116197	SCHOOL	£6,425	£964	£964	£8,353
5440050	DOWNSHIRE NURSERY	00.400	2000	2000	00.050
5116256	SCHOOL	£6,198	£930	£930	£8,058
5400047	ST JOHN THE BAPTIST	00.050	0050	0050	00.054
5136217	NURSERY	£6,350	£952	£952	£8,254
5136342	ST MALACHY'S NURSERY	£6,198	£930	£930	£8,058
5400000	SEAVIEW NURSERY	00.404	04.005	04.005	040.044
5136629	SCHOOL (NEW)	£8,164	£1,225	£1,225	£10,614
E040404	CITY ARMAGH HIGH	040.000	00.755	00.755	000 070
5210121	SCHOOL	£18,368	£2,755	£2,755	£23,878
E040400	NEWRY HIGH SCHOOL	CO4 444	CO 040	C2 040	CO7 005
5210186	(NEW)	£21,411	£3,212	£3,212	£27,835
5230056	ST JOSEPH'S BOYS' HIGH SCHOOL, NEWRY	£20,183	£3,027	£3,027	£26 227
5230056	ST COLUMBAN'S COLLEGE	£20,183 £13,001	£3,027 £1,950	£3,027 £1,950	£26,237 £16,901
J230039	31 COLUMBAN 3 COLLEGE	£13,001	た1,900	£1,90U	£10,901

	ST PATRICK'S COLLEGE,				
5230076	BANBRIDGE (NEW)	£19,238	£2,886	£2,886	£25,010
02000.0	ST MARY'S HIGH SCHOOL,	210,200	22,000	22,000	220,010
5230108	NEWRY	£23,774	£3,566	£3,566	£30,906
5230135	ST MARK'S HIGH SCHOOL	£25,897	£3,885	£3,885	£33,667
	ST PAUL'S HIGH SCHOOL,				
5230157	BESSBROOK	£31,551	£4,733	£4,733	£41,017
	ST JOSEPH'S HIGH				
5230167	SCHOOL, CROSSMAGLEN	£24,091	£3,614	£3,614	£31,319
	ST JOSEPH'S COLLEGE,				
5230192	COALISLAND	£19,427	£2,914	£2,914	£25,255
	LISMORE COMPREHENSIVE				
5230213	SCHOOL	£28,264	£4,240	£4,240	£36,744
5230256	DRUMCREE COLLEGE	£14,419	£2,163	£2,163	£18,745
5230278	HOLY TRINITY COLLEGE	£27,205	£4,081	£4,081	£35,367
	ST PATRICK'S COLLEGE,				
5230293	DUNGANNON	£24,174	£3,626	£3,626	£31,426
5250216	BROWNLOW INT COLLEGE	£18,142	£2,721	£2,721	£23,584
	INTEGRATED COLLEGE				
5260286	DUNGANNON (NEW -GMI)	£23,456	£3,518	£3,518	£30,492
5316519	RATHORE SCHOOL	£14,192	£2,129	£2,129	£18,450
5316520	DONARD SPECIAL SCHOOL	£8,693	£1,304	£1,304	£11,301
5316521	CEARA SPECIAL SCHOOL	£11,528	£1,729	£1,729	£14,986
	520		Sub-total Sou	thern Region	£1,967,139

2 schools –confirmed as closing during 2016/17	Overall Total due to Eligible ES 2016/17	£9,999,938
Decision awaited on potential amalgamation however will not take place during 2016-17 financial year		
19 New Schools 2016/17 (excludes 1 new GMI school)		
7 Buffer schools 2015/16 again fully eligible 2016/17		
4 exiting schools 2014/15 or 2015/16 re-entering 2016/17 programme		
17 school fall into Buffer Zone 2016/17	Plus Total buffer schools	£150,107
12 Exiting Schools 2016/17	Plus Total exiting schools	£26,271
31 Clusters participating in Enhancing the Use of Irish programme	Plus IM strand	£276k
	Plus Administration costs	£200k
20 VGS/GMI Schools (includes 1 school new to ES programme and IM resources due to Thornhill College)	Less Total GMI/VGS	-£598,135
	Initial 2016/17 ES Allocation (rounded)	£10,055k

#### **EXTENDED SCHOOLS ALLOCATION 2016/17 - BUFFER SCHOOLS**

DE Ref	BUFFER School	% of total pupils entitled to free school meals	% of total pupils living in a NRA/30% most deprived wards/SOAs	Core Amt	15% Cluster	Additional 15% parenting	Total Alloc Due
1010157	ROSETTA PRIMARY SCHOOL	35.97	41.11	8,749	1,312	1,312	£11,373
2011789	MOAT PRIMARY SCHOOL	35.20	38.40	5,622	843	843	£7,308
2016127	MAGUIRESBRIDGE PRIMARY SCHOOL	33.64	4.67	5,111	767	767	£6,645
2031874	ST PATRICK'S PRIMARY SCHOOL, DERRYGONNELLY	33.33	0.00	5,650	848	848	£7,346
2116628	LIMAVADY NURSERY SCHOOL	34.62	41.03	3,099	465	465	£4,029
3010470	CARNALBANAGH PRIMARY SCHOOL	35.90	0.00	2,608	391	391	£3,390
3012250	PORTSTEWART PRIMARY SCHOOL	34.55	2.55	9,166	1,375	1,375	£11,916
3050866	BALLYMONEY CONTROLLED INTEGRATED PRIMARY SCHOOL	33.90	29.66	10,148	1,522	1,522	£13,192
3316510	HILL CROFT SPECIAL SCHOOL	34.93	50.00	6,218	933	933	£8,084
4011657	LISNASHARRAGH PRIMARY SCHOOL	29.37	48.84	9,666	1,450	1,450	£12,566
4031665	ST PATRICK'S PRIMARY SCHOOL, BALLYNAHINCH	35.64	49.09	8,674	1,301	1,301	£11,276

#### Appendix A

	CASTLEREAGH						
4116240	NURSERY SCHOOL	21.15	46.15	3,099	465	465	£4,029
4116307	GLENBROOK NURSERY SCHOOL	25.00	50.00	3,099	465	465	£4,029
5030958	ST JOHN'S PRIMARY SCHOOL, EGLISH	33.33	3.92	3,062	459	459	£3,980
5031110	CHRISTIAN BROTHERS' PRIMARY SCHOOL	35.63	46.04	11,282	1,692	1,692	£14,666
5031133	ST MALACHY'S PRIMARY SCHOOL, ARMAGH	35.85	39.15	7,975	1,196	1,196	£10,367
5210016	KILKEEL HIGH SCHOOL	22.47	49.47	12,239	1,836	1,836	£15,911
OVERALL TOTAL	17						£150,107

#### **EXTENDED SCHOOLS ALLOCATION 2016/17 - EXITING SCHOOLS**

DE Ref	Exiting School Name	% of total pupils entitled to free school meals	% of total pupils living in a NRA/30% most deprived wards/SOAs	Allocation due for period Apr-June 2015
2016029	DRUMACHOSE PRIMARY SCHOOL	32.76	34.13	£4,752
2036090	ST NAILE'S PRIMARY SCHOOL, KINAWLEY	31.68	0.00	£2,471
2036247	ST COLUMBA'S PRIMARY SCHOOL, NEWBUILDINGS	18.18	48.48	£1,814
2036415	OUR LADY OF LOURDES PRIMARY SCHOOL, OMAGH	28.69	5.74	£2,768
3030547	ST PATRICK'S PRIMARY SCHOOL, PORTRUSH	30.99	33.80	£1,908
	MALLUSK CONTROLLED INTEGRATED PRIMARY SCHOOL (school changed to controlled integrated status so has			
3056708	changed ref no. from 3010812)	25.00	16.67	£795
4010788	DUNMURRY PRIMARY SCHOOL	26.34	19.51	£3,733
4110029	BANGOR CENTRAL NURSERY SCHOOL	29.11	31.65	£1,559
4116176	DOWNPATRICK NURSERY SCHOOL	26.92	23.08	£1,058
5031166	ST MICHAEL'S PRIMARY SCHOOL, CLADY	27.08	8.33	£1,474
5036463	ST JOSEPH'S PRIMARY SCHOOL, CALEDON	31.82	0.00	£1,398
5316523	SPERRINVIEW SPECIAL SCHOOL	35.85	30.19	£2,541
OVERALL TOTAL	12			£26,271

ES IM Cluster Group	Lead School	Allocation
Belfast Region		
St Joseph's College	St Joseph's College (1230275)	£10,000
Circle of Friends	Bunscoil Bheann Mhadagain (1046596)	£10,000
Upper Springfield	Gaelscoil na Móna (1046671)	£10,000
Greater Falls -Primary	Gaelscoil na bhFál (1046571)	£5,880
Greater Falls –Post Primary	Colaiste Feirste (1240291)	£6,955
		Sub total Belfast Region: £43k
Western Region		
Strabane 1	St Patrick's PS, Newtownstewart (2036008)	£2,000
Strabane 5	Holy Cross College (2230301)	£10,000
TRIAX 1	Gaelscoil Eadain Mhóir (2046646)	£9,745
TRIAX 2	St Joseph's Boys' High School (2230131)	£9,508
Outer West, Derry	Gaelscoil Na Daroige (2046687)	£9,852
Outer North 1, Derry	Thornhill College (2420052 –VGS)	£10,000
Outer North 2, Derry	Bunscoil Cholmcille (2036574)	£8,300
Waterside 2	Immaculate Conception College (2230254)	£9,950
Omagh 2	St Dympna's PS, Dromore (2036186)	£9,437
Fermanagh 1	Bunscoil an Traonaigh (2046669)	£10,000
Limavady 2	St Canice's PS, Feeney (2032263)	£10,000
Omagh 3	Dean Maguirc College (2230138)	£10,000
		Sub total Western Region: £99k
North Eastern Region		
Newtownabbey 2	Edmund Rice College (3230203)	£10,000
		Sub total North Eastern Region: £10k

#### Appendix A

South Eastern Region		
Downpatrick	Our Lady and St Patrick PS (4036693)	£4,750
TACT	Scoil na Fuiseoige (4046600)	£9,640
Dundonald	Dundonald High School (4210262)	£4,270
		Sub total South Eastern Region: £19k
Southern Region		
Gaelscoil Uí Neill	Gaelscoil Uí Neill (5046637)	£9,926
Armagh City	St Brigid's HS, Armagh (5230160)	£6,750
<mark>Lurgan</mark>	St Francis PS (5036633)	£9,160
Bessbrook	St Joseph's PS, Bessbrook (5036110)	£10,000
County Armagh	Christian Brothers' PS, Armagh (5031110)	£10,000
South Armagh	St Joseph's HS, Crossmaglen (5230167)	£9,525
NAMES	St Joseph's Boys' HS, Newry (5230056)	£10,000
Brownlow	Lismore Comprehensive (5230213)	£10,000
The Fews	St Michael's PS, Newtownhamilton (5031070)	£9,030
Coalisland	Primate Dixon PS (5036590)	£10,000
		Sub total Southern Region: £95k
Overall Total due to EA (excludes Outer North 1, Derry- due to a VGS)		£266k