

Statistical Factsheet

Employment Vacancies Notified to the Department for Communities – Quarter Two 2019/20 Financial Year

Date of Publication: 30th October 2019

Frequency of Publication: Quarterly

Issued By:

Analytical Services Unit Department for Communities Causeway Exchange 1-7 Bedford Street Belfast BT2 7EG

Public Enquires:

Analytical Services (028_90515424 **Statistician:** Thomas Coyle

Email:

asu@communitiesni.gov.uk

Internet:

https://www.communitiesni.gov.uk/topics/dfcstatistics-and-research

Additional Material: Statistical Tables Notes to Readers This Statistical Factsheet, which is published three times a year (along with a more detailed annual bulletin), presents key information on employment vacancies which have been notified to the Department for Communities (DfC) JobCentres / Jobs & Benefits Offices (JCs and J&BOs). The statistics presented here do not relate to the total unsatisfied demand for staff by employers, but to only those vacant positions that have been notified by employers to DfC.

In the second quarter (July to September) of the 2019/20 financial year there were 20,061 vacancies notified to JCs and JC & JBOs, an increase of 1,209 (6%) from the previous Quarter.



Standard Occupational Classification

25% of Vacancies are for 'Personal Service Occupation positions e.g. Care Assistants, Hairdressers, etc.

Standard Industrial Classification

25% of Vacancies are for

'Administrative and Support Service' e.g. reception, financial planning etc.



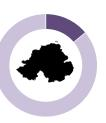
Northern Ireland Multiple Deprivation Measure

33% of Vacancies are in the most deprived areas of Northern Ireland.

Northern Ireland JobCentre/Jobs & Benefits Office Shaftesbury Square J&BO had the

highest number of notified vacancies,

accounting for 14% of the Northern Ireland total.



Comparison with Previous Quarter

Quarter 1 2019/20 18,852 Vacancies

Quarter 2 2019/20 20,061 Vacancies



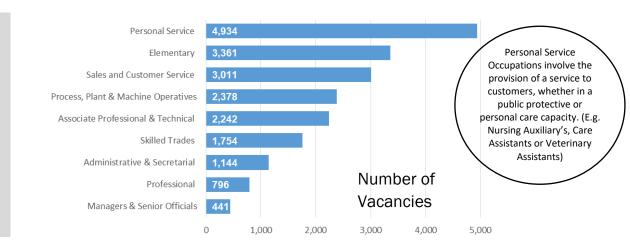
Of the 20,061 vacancies notified to DfC in quarter two (July – September) 2019/20:

13,210 are full-time vacancies (66%) 5,093 are part-time vacancies (25%) 1,758 are casual vacancies (9%)

The distribution of full-time/part-time/casual vacancies has remained consistent with the previous quarter. Some two-thirds (66%) of vacancies are for full-time positions, a quarter (25%) relate to part-time with 9% being casual vacancies.

Standard Occupational Classification

The chart opposite presents the Standard Occupational Classification 2000 (SOC 2000), used to organise vacancies notified to the JCs and J&BOs into job groups according to skill level and skill specialisation. Further information, including definitions, relating to the Standard Occupational Classification (2000) can be found in the Notes to Readers.



Standard Industrial Classification

The top 5 industrial classifications make up 83% (16,609) of

the total number of vacancies notified in this guarter.

In this section the Standard Industrial Classification 2007 (SIC 2007) is used to organise vacancies notified to the J&BOs by the type of economic activity in which they are engaged into twenty one categories. Vacancies are assigned the SIC 2007 code of the employer that notified them. Further information, including definitions, relating to the SIC 2007 can be found in the Notes to Readers.



Top 5 Categories

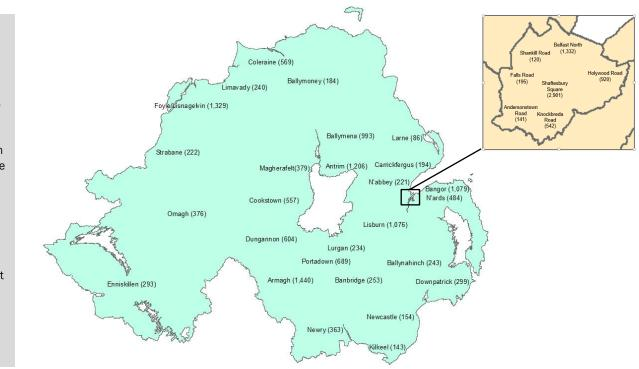
Administration/Support Services - 5,079 Other Services - 4,875 Human Health/Social Work - 2,715 Wholesale/Retail Trade - 2,028 Accommodation/Food Services - 1,912 Administrative and Support Service Activities includes a variety of activities that support general business such as reception, financial planning, billing and record keeping



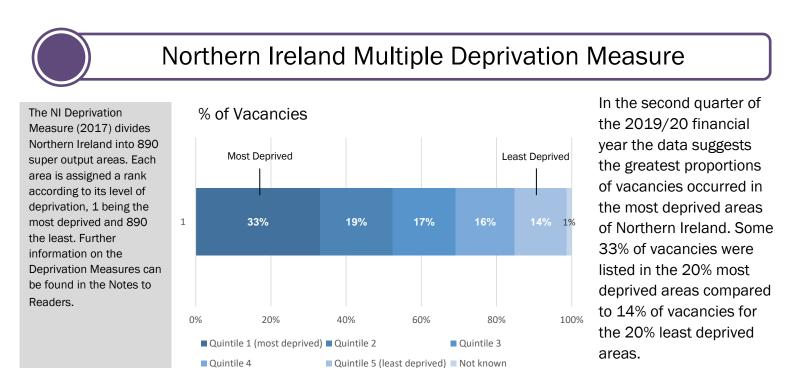
Employment Vacancies Statistical Factsheet, 30th October 2019.



Notified vacancies (in brackets) are presented here by JC and J&BO. The purpose is not to rank JCs and J&BOs by the number of notified vacancies, but rather to gain an understanding of the spread of notified vacancies at a local level. Vacancies notified to Lisnagelvin J&BO are coded under Foyle J&BO on Client Management System (CMS); they are therefore grouped together in this publication.



- In the second quarter of 2019/20 the JCs and J&BOs with the largest numbers of vacancies were; Shaftesbury Square with 2,901 (14%), Armagh with 1,440 (7%), Belfast North with 1,332 (7%), Foyle/Lisnagelvin with 1,329 (7%) and Antrim with 1,206 (6%).
- Of the 35 JCs and J&BOs, 21 have recorded an increase in the number of vacancies notified to them in quarter two 2019/20 when compared with quarter one 2019/20. The number of vacancies reported to Bangor J&BO increased from 745 to 1,079 (45%).



Department for Communities

Employment Vacancies Statistical Factsheet, 30th October 2019.