

Engagement in culture, arts and sport by ies adults in Northern Ireland

Findings from the Continuous Household Survey 2019/20



Annual publication

Published: 28 May 2020

Coverage: Northern Ireland

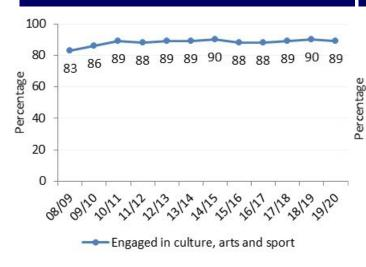
Main stories

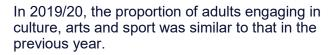
- In 2019/20, almost nine out of every ten adults (89%) had engaged in some way with culture, arts and sport. The engagement rate was similar to that in 2018/19 (90%) and similar to comparable engagement rates since 2011/12.
- 87% of adults had engaged in culture and arts in 2019/20, no change on the engagement rate of 2018/19.
- In 2019/20, almost a quarter of adults (23%) had used the public library service at least once within the last 12 months, a decrease on the 2018/19 figure (25%).
- In 2019/20, 58% of adults had visited a place of historic interest within the last 12 months, an increase on the 2018/19 figure (55%).

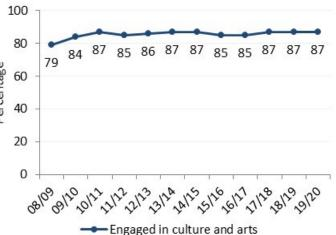
Engaged in culture, arts and sport No change from last year's figure

Engaged in culture and arts No change from last year's figure

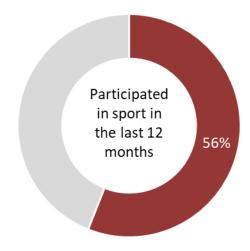
Participated in sport No change from last year's figure







There has been no change to the draft Programme for Government (PfG) indicator of engagement in culture and arts when compared with the previous year.



More than half of adults (56%) participated in sport within the previous year, no change on the 2018/19 figure.

Contents

Page

Culture, arts and sport Culture and arts 5 Arts Libraries **Museums and PRONI** 9 **Sport** Heritage and volunteering 10 **Definitions and technical notes** 11 Lead Statistician: lain Bryson psu@communities-ni.gov.uk DfC Press Office: 028 9082 3412 press.office@communities-ni.gov.uk Published 28 May 2020

Introduction

Among other policy areas, the Department for Communities (DfC) is the lead department for arts and creativity, museums, libraries, public records, sports, heritage and volunteering. This bulletin provides headline analysis on these areas, a number of which are of particular relevance in informing cultural and arts activities as defined in the draft Programme for Government for Northern Ireland 2016-21.

Engagement in culture and arts includes:

- Engagement in the arts (includes both arts participation and arts attendance)
- Usage of the public library service
- Visits to museums and science centres
- Visits to the Public Record Office of Northern Ireland.

More detailed analysis will be provided over the coming months, including breakdowns by demographic groups and by area (urban/rural and deprivation).

Continuous Household Survey

This report presents the findings from the 2019/20 Continuous Household Survey (CHS) in relation to engagement with culture, arts and sport in Northern Ireland. These findings are used to inform the development, monitoring and evaluation of policy. More information relating to the CHS, methodology, definitions and the interpretation of the figures can be found in the Definitions and technical notes section. Data tables are available in Excel and ODS format. The questions that were asked in the CHS 2019/20 are available here.

Engagement in culture, arts and sport

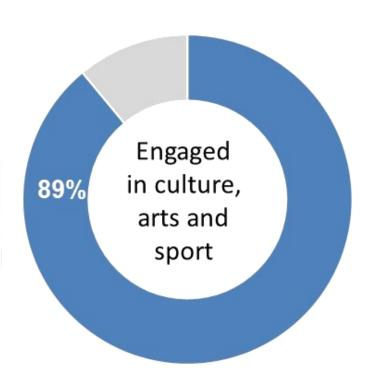
Continuous Household Survey 2019/20



Arts engagement **84%**











Used the public library service 23%




PRONI

Used PRONI services 5%





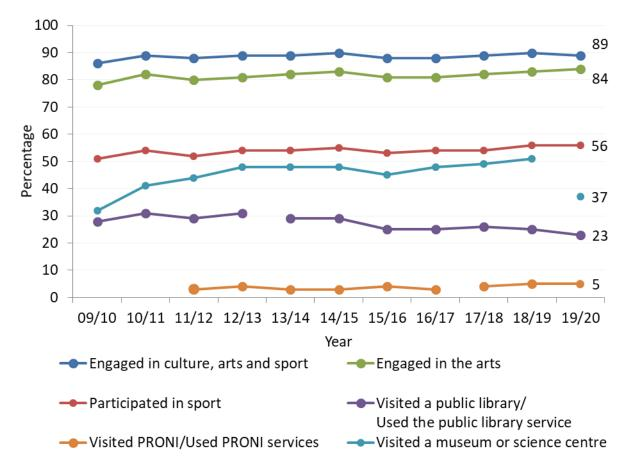
Visited a museum or science centre



Culture, arts and sport

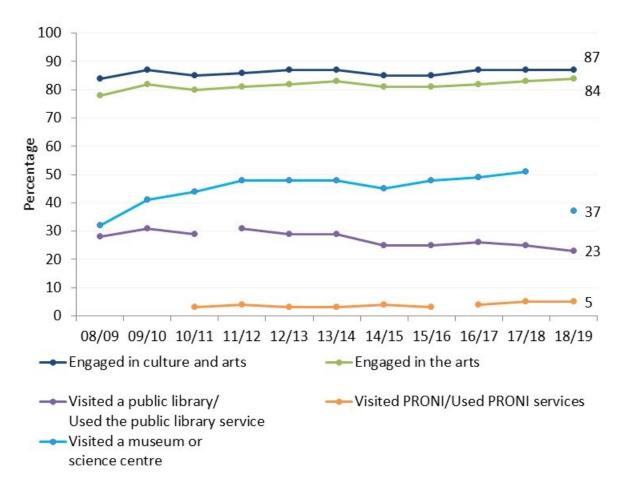
Engagement with culture, arts and sport is defined as engaging in the arts, using the public library service, visiting museums or science centres, visiting PRONI or participating in sport.

In 2019/20, almost nine out of every ten adults (89%) had engaged in some way with culture, arts and sport. The engagement rate was unchanged when compared with 2018/19 and similar to comparable engagement rates since 2011/12.



Note: In 2019/20, the questions on visits to museums were revised to include a question to estimate the length of time from the last visit to a museum. As a result of the inclusion of this question, figures for visits to museums in 2019/20 are not comparable with previous years. Although this is one element of the overall culture, arts and sport engagement rate, the impact of the change is lessened by the fact that the majority of those who visit museums also engage in some other way with culture, arts and sport.

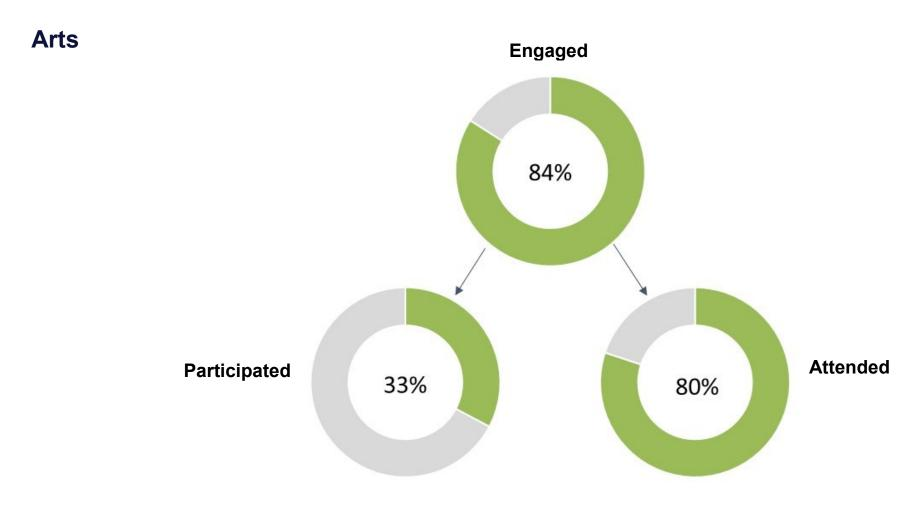
Culture and arts



The draft Programme for Government (PfG) includes an indicator on engagement in cultural and arts activities. This engagement is defined as engaging with the arts, using the public library service, visiting a museum or science centre or visiting PRONI.

In 2019/20, 87% of adults had engaged in culture and arts.

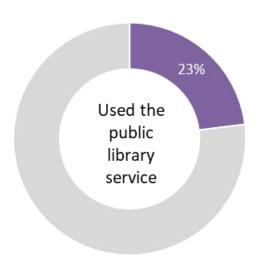
Note: In 2019/20, the questions on visits to museums were revised to include a question to estimate the length of time from the last visit to a museum. As a result of the inclusion of this question, figures for visits to museums in 2019/20 are not comparable with previous years. Although this is one element of the overall culture and arts engagement rate, the impact of the change is lessened by the fact that the majority of those who visit museums also engage in some other way with culture and arts.



In 2019/20, just over eight in every ten adults (84%) had engaged with the arts within the previous year. This represents no change when compared with the 2018/19 engagement rate (83%) and is consistent with the rates over the period from 2011/12.

A third of adults (33%) participated in arts activities within the last 12 months, while around eight out of every ten adults (80%) had attended an arts event. As with overall engagement rates, participation and attendance rates were unchanged when compared with 2018/19 and have remained fairly consistent since 2012/13.

Libraries



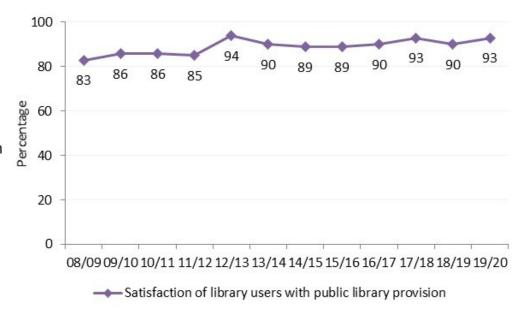
Used the public library service

In 2019/20, almost a quarter of adults (23%) had used the public library service at least once within the last 12 months, a decrease on the 2018/19 figure (25%).

The Delivering Tomorrow's Libraries policy document has a number of Public Library Standards associated with it. One of the standards is to increase by 3 percentage points, from 2012/13 baseline levels, the percentage of the adult population who have used the public library service at least once in the last 12 months. This target has not been met in 2019/20.

Satisfaction with public library provision

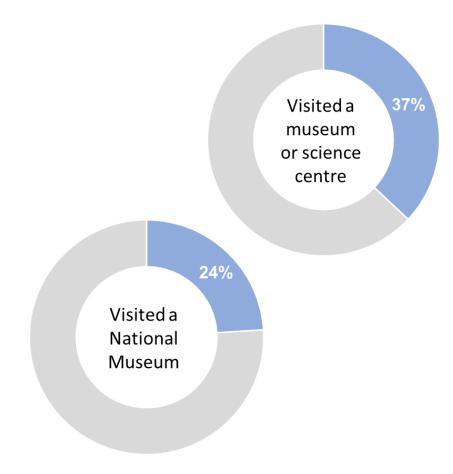
Another Public Library Standard is that at least 90% of adult library users should be satisfied with public library provision in Northern Ireland. This target has been met each year since it was established in 2014 and continues to be met in 2019/20 with 93% of adults who used the public library service satisfied with public library provision in Northern Ireland. This is a increase on the comparable figure for 2018/19 (90%).



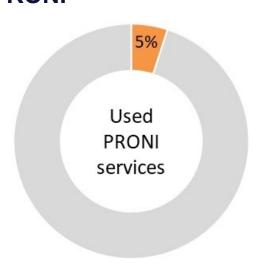
Museums and science centres

In 2019/20, 37% of adults had visited a museum or science centre within the last 12 months. Almost a quarter of adults (24%) had visited a National Museum.

In 2019/20, the questions on visits to museums were changed to include a filter question estimating the length of time since a visit to a museum in NI. As a result, figures for 2019/20 are not comparable with previous years.



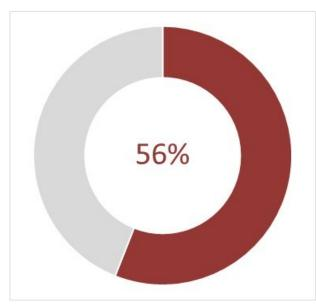
PRONI



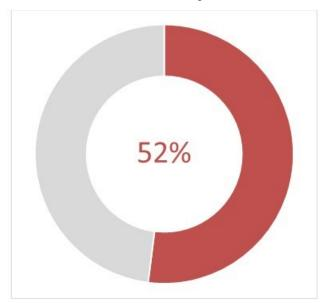
In 2019/20, five per cent of adults used PRONI services within the last 12 months, no change on the proportion who used PRONI services in 2018/19. Use of PRONI services includes, in addition to visiting PRONI, the use of the PRONI website to access the online catalogue or other applications and also contacting PRONI by email to request information.

Sport

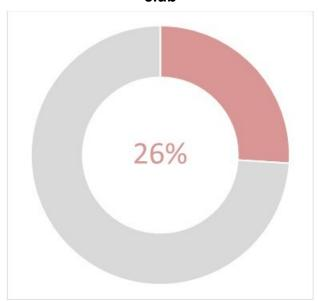
Participated in sport in the last 12 months



Normally participates in sport on at least one day a week



Member of a sports club

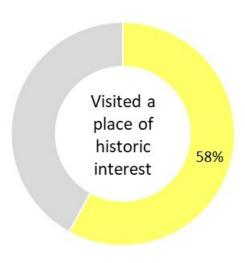


In 2019/20, more than half of adults in Northern Ireland (56%) had participated in sport and physical activity within the last 12 months. This is the same proportion as in 2018/19. A target was set in the strategic document Sport Matters, to halt the decline in sports participation by 2013. This was achieved in 2013 and has been maintained in the following five years.

In 2019/20, just over half of adults (52%) normally participated in sport and physical activity on at least one day a week. Again, no change when compared to 2018/19 (51%).

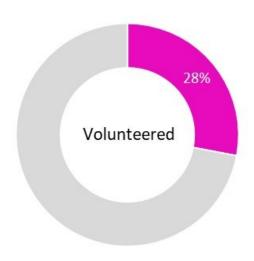
The proportion of adults who were a member of a sports club in 2019/20 (26%) remains similar to the proportion in 2018/19 at 24%.

Heritage



In 2019/20, 58% of adults had visited a place of historic interest within the last 12 months, an increase on the 2018/19 figure (55%).

Volunteered



In 2019/20, 28% of adults had volunteered within the last 12 months, a similar figure to that in 2018/19 (27%).

Definitions and technical notes

Continuous Household Survey

The Continuous Household Survey is a Northern Ireland wide household survey administered by Central Survey Unit, Northern Ireland Statistics and Research Agency. The sample for this survey consists of a systematic random sample of 9,000 addresses selected from the Land and Property Service's list of private addresses. The findings reported for 2019/20 are based on 5,918 respondents, aged 16 and over, who answered the key questions required to measure progress against the Programme for Government indicator (arts, libraries, museums and PRONI questions) as well as the sport participation question on the survey. For the remaining questions (volunteering and place of historic interest), the findings are based on 2,952 respondents.

Weighting the Continuous Household Survey (CHS)

Analysis of the culture, arts and sport modules of the CHS have been weighted for non-response. A chi square goodness-of-fit test showed that neither the larger CHS sample (5,918) nor the smaller sample (2,952) were representative of the population by age and sex when compared with the 2019 Mid Year Population Estimates for Northern Ireland (NISRA 6 May 2020). As a result, six separate weights were produced for age, sex and age and sex combined, three for each sample size.

Non-response weighting sometimes increases standard errors, although the impact tends to be fairly small, i.e. the adjustment may be less or greater than 1, but will generally be reasonably close to 1. In the case of the culture, arts and sport modules of CHS, the values of the adjustment for all three weighting systems are so close to one, it is not necessary to take account of this in the calculation of standard error and confidence intervals.

While weighting for non-response (also called post-stratification) should reduce bias, it must be acknowledged that it will not eliminate bias. The reasons individuals choose to take part in surveys are complex and depend on lots of factors specific to the individual. As a result, the non-response biases in surveys are likely to be complex. Post-stratification works on the assumption that, by aligning the survey to the population along a small number of dimensions such as age and gender, many of these complex biases will reduce. However, it would be misleading to suggest that they will be eliminated.

Engaged in culture, arts and sport - Have done at least one of the following in the 12 months prior to the CHS:

- Participated in sport
- Engaged in the arts
- Used the public library service

- Visited a museum or science centre
- Used PRONI services

Engaged in culture and arts - Have done at least one of the following in the 12 months prior to the CHS:

- Engaged in the arts
- Used the public library service

- Visited a museum or science centre
- Used PRONI services

Sport participation - Participated in at least one of the following activities in the 12 months prior to the CHS:

- Rugby Union or league
- Football indoors or outdoors (INC 5-A-SIDE)
- Gaelic football
- Camogie or Hurling
- Cricket
- Hockey
- Ice hockey
- Netball
- Tennis
- Badminton
- Squash
- Basketball
- Table tennis
- Track and field athletics

- Jogging
- Cycling for recreation
- Walking for recreation
- Climbing
- Bowls, indoor or outdoor (lawn)
- Tenpin bowling
- Swimming or diving
- Angling/fishing
- Yachting or dinghy sailing
- Canoeing, kayaking
- Windsurfing/boardsailing
- Keepfit, aerobics, yoga, dance exercise
- Martial Arts (INCLUDE SELF DEFENCE)
- Weight training\lifting\body building

- Gymnastics
- Snooker, pool, billiards
- Ice skating (IF ROLLER EXCLUDE)
- Darts
- Golf, pitch and putt, putting (EXCLUDE CRAZY/ MINIATURE GOLF)
- Skiing
- Horse riding (EXCLUDE POLO)
- Motor sports
- Shooting
- Boxing
- Other

Member of a sports club – Member of a sports club or organisation.

Arts engagement – Either participated in arts activities or attended arts events in the 12 months prior to the CHS.

Arts participation – Participated in at least one of the following arts activities in the 12 months prior to the CHS:

- Ballet
- Other dance (not for fitness)
- Sang to an audience or rehearsed for a performance (not karaoke)
- Played a musical instrument to an audience or rehearse for a performance
- Played a musical instrument for own pleasure
- Written music

- Rehearsed or performed in play/drama
- Rehearsed or performed in opera/operetta
- Painting, drawing, printmaking or sculpture
- Photography as an artistic activity (not family or holiday snaps)
- Made films or videos as an artistic activity (not family or holiday)
- Used a computer to create original artworks or animation

- Textile crafts such as embroidery, crocheting or knitting
- Wood crafts such as wood turning, carving or furniture making
- Other crafts such as calligraphy, pottery or jewellery making
- Written any stories or plays
- Written any poetry

Arts attendance – Attended at least one of the following arts events in the 12 months prior to the CHS:

- Film at a cinema or other venue
- Exhibition or collection of art, photography or sculpture
- Craft exhibition (not a crafts market)
- Event connected with books or writing (such as poetry reading or storytelling)
- Circus
- Carnival

- An arts festival
- A community festival
- Play or drama
- Other theatre performance (such as a musical or pantomime)
- Opera/operetta
- Classical music performance
- Rock or pop music performance

- Jazz performance
- Folk, or traditional or world music performance
- Other live music event
- Ballet
- An Irish dance performance
- Other dance event
- A museum

Used the public library service – Used the public library service at least once in the 12 months prior to the CHS, e.g. visited a public library or mobile library; used the Libraries NI website; attended a library event outside a library; downloaded free eBooks/eMagazines/audiobooks using a library membership on an app on a smartphone or tablet). Public library does NOT include school, college, or university libraries. A library event outside a library is an event run by Libraries NI which has taken place in a venue other than a library.

Visited a museum or science centre – Visited a museum or science centre in Northern Ireland in the last 12 months prior to CHS:

When did you last visit a museum in Northern Ireland?

In the last 12 months

Or

Which, if any, of the following science centres have you visited in the last 12 months?

- W5
- Armagh Planetarium

Visited a National Museum – Visited one of the following museums in the 12 months prior to the CHS:

- Ulster Museum, Belfast
- Ulster Folk & Transport Museum, Cultra
- Ulster American Folk Park, Omagh

Used PRONI services – Have done one of the following in the 12 months prior to the CHS:

- Visited the Public Record Office of Northern Ireland (PRONI) to carry out personal research
- Visited PRONI for a talk/event or as part of an organised group
- Used the PRONI website to search the online catalogue or to use another application (e.g. Will Calendars, Valuation Revision Books, etc)
- Contacted PRONI by email to request information
- Engaged with PRONI through social media, e.g. Facebook, YouTube, Flickr
- Viewed a PRONI exhibition at another public building, e.g. a library, museum or community center
- Engaged with PRONI in some other way

Visited a place of historic interest – Visited one of the following places of historic interest in the 12 months prior to the CHS:

- A city or town with historic character
- A historic building open to the public (nonreligious)
- A historic park or garden open to the public
- A monument such as a castle, fort, or ruin
- A place connected with industrial history (e.g. an old factory, dockyard or mine) or historic transport system (e.g. an old ship, canal, or railway)
- A historic place of worship attended as a visitor (not to worship)
- A site of archaeological interest (i.e. an earthen fort ancient burial site)
- A site connected with sports heritage (e.g. a historic cricket pitch) (not visited for the purposes of watching sport)

Volunteered – Have carried out any voluntary work or activity in the 12 months prior to the CHS:

• Volunteering is defined as 'the commitment of time and energy, for the benefit of society and the community, the environment, or individuals outside (or in addition to) one's immediate family. It is unpaid and undertaken freely and by choice.'

Statistical significance in this report

Any statements in this report regarding differences between groups such as males and females, different age groups, religion, etc., are statistically significant at the 95% confidence level. This means that we can be 95% confident that the differences between groups are actual differences and have not just arisen by chance. Both the base numbers and the sizes of the percentages have an effect on statistical significance. Therefore on occasion, a difference between two groups may be statistically significant while the same difference in percentage points between two other groups may not be statistically significant. The reason for this is because the larger the base numbers or the closer the percentages are to 0 or 100, the smaller the standard errors. This leads to increased precision of the estimates which increases the likelihood that the difference between the proportions is actually significant and did not just arise by chance.

Other notes

The following should be noted when interpreting figures and tables:

- Percentages less than 0.5% are denoted by '0' and where there are no responses, they are denoted by '-'.
- Percentages may not add to 100% due to rounding.
- Percentages may not add to 100% for questions where multiple responses are allowed.
- Detailed tabulations are not provided where the number of respondents is too small to allow meaningful analysis.
- The base number of responses to each question, which is shown in each table, is the unweighted count. The base may vary due to some respondents not answering certain questions.