July - September 2023 Environmental Cleanliness Audit Dashboard

End of the Quarter's audit compliance of 96 areas

96%

End of the 6-Monthly's audit compliance of 71 areas

82%

Managerial audit's compliance as of June of 221 areas





as of 16 October 2023 09:44

Wards' Performance on Bi-Monthly Audit



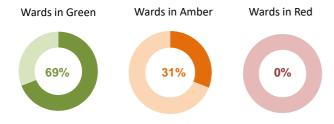
Wards' Performance on Quarterly Audit



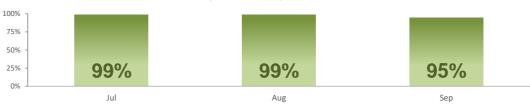
Wards' Performance on 6-Monthly Audit



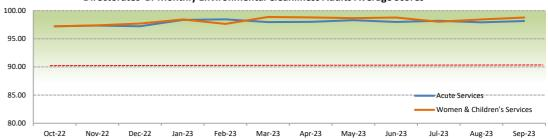
Wards' Performance on Managerial Audit



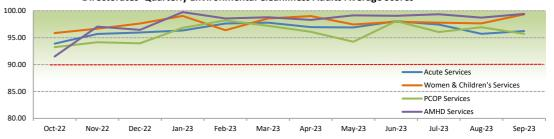
Bi-Monthly Audit Compliance of 39 areas



Directorates' Bi-Monthly Environmental Cleanliness Audits Average Scores



Directorates' Quarterly Environmental Cleanliness Audits Average Scores



Directorates' 6-Monthly Environmental Cleanliness Audits Average Scores

