## HEADLINE FINDINGS FROM THE 2020/21 ANNUAL FUNDING SURVEY OF CORE ARTS ORGANISATIONS

Arts Council of Northern Ireland November 2021



### About the 2020/21 survey characteristics

The Arts Council of Northern Ireland (ACNI) is the main support for artists and arts organisations, offering a broad range of funding opportunities through our Exchequer and National Lottery funds. The Annual Funding Programme (AFP) is the largest single investment made by ACNI each year and is awarded to key arts organisations working across a range of art forms and practices. They play a major role in helping us achieve the ambitions set out in our Five Year Plan: *Inspire, Connect, Lead* (2019 to 2024).

Organisations in receipt of funding from the Annual Funding Programme (AFP) are required to complete an annual survey detailing information on their finances, workforce composition and activity. This year, there was an additional section looking at the impact COVID-19 has had on their operations.

This report provides a high level summary of outputs in each of these areas for the financial year 2020/21. A number of key output tables have been developed in Excel format to complement this analysis. They can be found <a href="https://example.com/here-new-marked-new-marke

The enforced lockdown in March 2020 and subsequent restrictions had a huge impact on the operation and management of all core funded clients, with many organisations having to develop new business models to reflect changes to their operating environments. The results of these changes, for example the shift from in-person to digital forms of output, are reported here.

In a number of instances, it has been necessary to exclude extreme responses to ensure trends displayed are an accurate reflection of the portfolio. Referred to as outliers, these figures have been removed as they obscure patterns and trends in the data.

In addition to primary artform, each organisation is classified by size. This is a key income-related variable that helps us compare and contrast outputs; it is determined based on total income for a given year and is used widely in this report. As income often changes each year, there are often changes in the number of organisations associated with each income range. The classifications are: small (less than £200,000), medium (between £200,000 and £800,000), and large (over £800,000).



In response to the changing methods of engagement developed, at speed, by core funded organisations as a result of the COVID-19 pandemic, a number of changes were made to the survey. This updated survey was circulated to all organisations in May 2020. All 97 organisations in receipt of AFP funding in 2020/21 completed the survey.

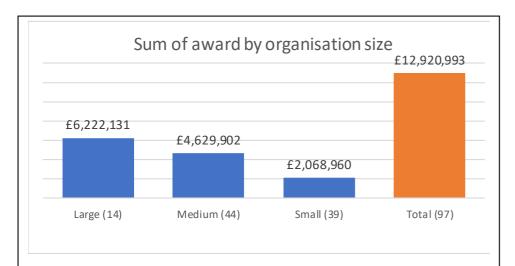
The main changes made to the survey were:

- 1. The survey was reduced from 6 to 4 sections.
- 2. We no longer require organisations to complete a narrative section, describing project level activity.
- 3. We added a 'specialist staff' employment category to reflect the change in skills organisations are recruiting.
- 4. We extended workforce employment descriptors to reflect changes in gender identity and sexual orientation classification. They now apply to all employment areas, including board members.
- 5. New (minor) income and expenditure categories have been added to reflect the greater diversification in income and expenditure.
- 6. We now ask organisations to estimate the extent of face-to-face contact hours spent delivering participation work and provide details of digital output.
- 7. To reflect the variety of access needs organisations provide to people with disabilities, we have refined our accessibility question.

If you have any further questions relating to the revised survey please e-mail either <a href="mailto:gstevenson@artscouncil-ni.org">gstevenson@artscouncil-ni.org</a>.



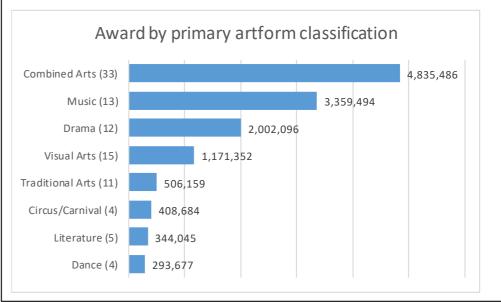
### About the portfolio: 97 organisations received £12.9m in grants



Small-scale organisations (those generating less than £400k in income), received 16% of funding. On average, each of these 39 organisations received £53,050 in support.

The 14 organisations categorised as 'large' scale (generating more than £800k in income), received 48% of the total grant fund. On average, each of these organisations received £444k each.

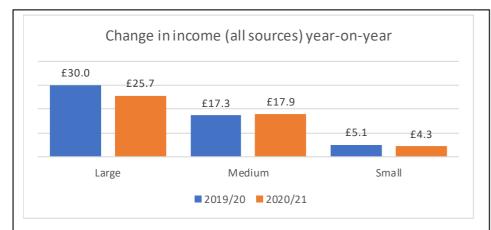
Thirty-three organisations were classified under the Combined Arts discipline, more than twice the number of music (13) and drama (12) based organisations. These organisations received a total of £4.8m, the largest proportion of the 2020/21 funding. That equated to an average of £146,530 per organisation.



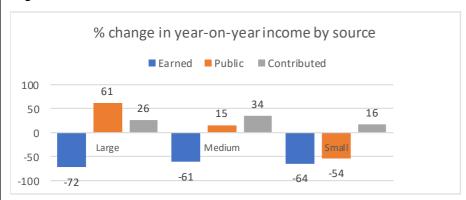
Belfast-based organisations received 78% of funding allocated, with those based in Derry City and Strabane, 12% and all other Local Government Districts 10%. Data relates to the location of administrative 'home bases' only, not the location at which activities were delivered.





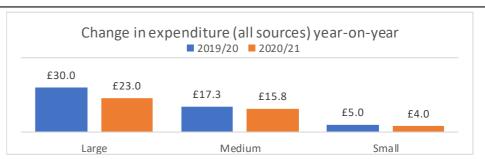


Income fell by 9% (£4.5m) compared to 2019/20. Large- and small-scale organisations saw income fall by 17%. Medium-scale organisations saw a slight increase in income.

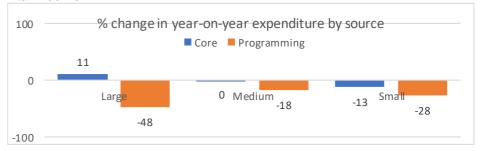


Earned income fell by £16m (69%) compared to 2019/20. This loss was offset, to an extent, by increases in income from public sources and contributed sources, both of which increased by 22%. Large falls in both earned and public income for small-scale organisations place these groups under particular stress.

# Finance: emergency COVID-19 funding provided short-term relief for some organisations



The inability of core funded organisations to programme work extensively saw associated expenditure fall by £10.5m (61%) – impacting their ability to generate vital income.



Year-on-year, core costs increasd slightly, by 4%. Large-scale organisations saw the biggest rise in associated costs (£1.3m). Small-scale organisations saw a marginal £340k decrease in core costs. Rising by 60% over the last 12 months, literature based organisations saw the largest percentage increase in these costs.



Workforce: there were 4,800 people employed in the core

funded arts sector in 2020/21

All Staff: 4,800

-25%

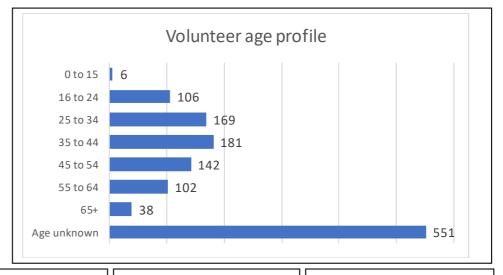
Compared to 2019/20

Contract/freelance: 3,970

-27%

Permanent staff: 830

-9%



10%\*:

The proportion of workforce aged between 16 and 24

85%\*:

The proportion of workforce describing their sexual orientation as heterosexual or straight

52%\*:

The proportion of workforce whose gender identity was female (including trans women) 5%\*:

Proportion of workforce whose ethnicity was from a Black, Asian and Minority Ethnic (BAME) background 8%:

Proportion of the workforce reported as having a disability or impairment

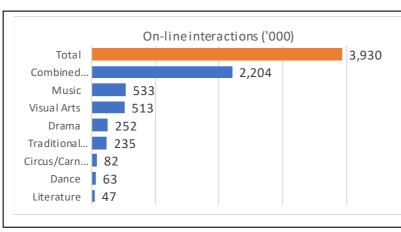
<sup>\*%</sup> excludes 'not known' and 'prefer not to say'



59:

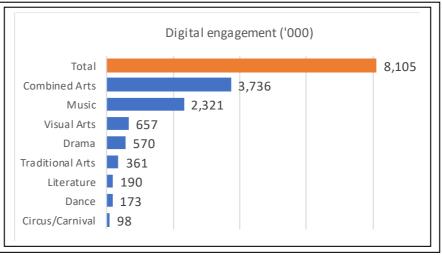
The number of physical (in person) activities recorded in 2020/21. There were 67,900 the previous year.

## Activity: The combined audiences for online and digital activity in 2020/21 was an estimated 15m



Online interactions: this newly defined classification of activity reflects the total audience for products designed specifically for online consumption. 3.9m online interactions were delivered by core funded clients during 2020/21. Combined arts organisations reached the largest proportion of audiences, an estimated 2.2m

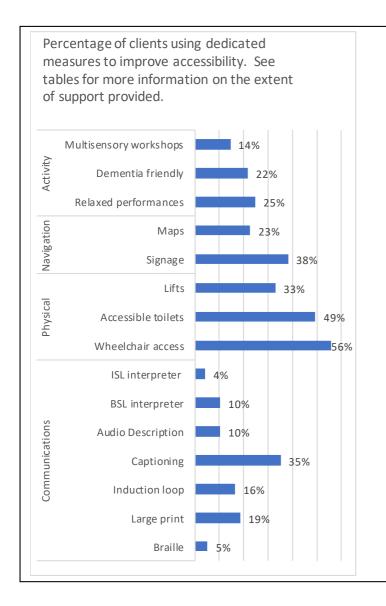
Digital activity: this relates to the use of technologies to deliver artistic or cultural experiences in new ways through online or offline environments. 99% of activity delivered was delivered via online platforms, with the remaining 1% delivered via the mediums of screenings, television or radio. These audiences are additional to those described for online interactions and relates to activity originally designed for a different medium initially, then made available online. Audiences of 8.1m were reached by digital means during 2020/21.



116,723:

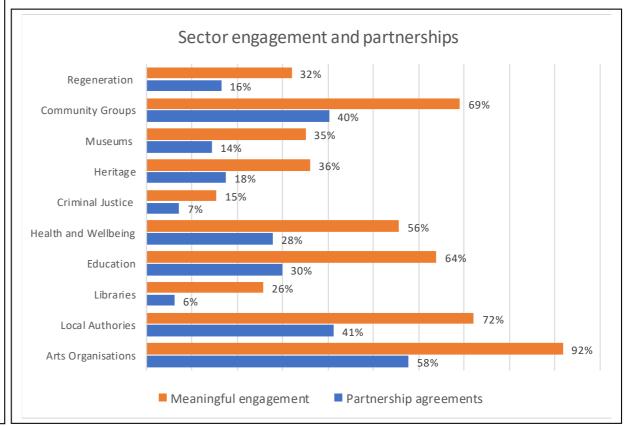
The number of participation-based contact hours delivered in person and virtually by core funded clients






### £188,479:

Income generated from ticket sales in 2020/21. A reduction of 99% compared to the previous year.







#### Appendix 1 – 2020/21 AFP Organisations

Aisling Ghéar Theatre Company Cultúrlann McAdam Ó Fiaich NI Opera

All Set Cross Cultural Project Derry Theatre Trust North West Play Resource Centre (The Playhouse)

An Droichead Digital Arts Studios Northern Freland Piping & Drumming School

An Gaelaras Ltd Down Community Arts Ltd Northern Visions Ltd.

Anders on stown Traditional & Contemporary Music School Drake Music Project Northern I reland Oh Yeah Music Centre

Array Studios DU Dance Open Arts

Arts & Business Northern I reland Dumbworld Open House Festival
Arts Care Dun Uladh Ltd Outburst Arts Festival

Arts Ekta Dylan Quinn Dance Theatre Panarts

Beat Carnival EastSide Arts Partisan Productions

Belfast Community Circus School Echo Echo Dance Theatre Company Photo Works North/Source Magazine

Belfast Exposed Photography Féile an Phobail Play Resource Warehouse

Belfast International Arts Festival Flax Art Studios Poetry Ireland

Belfast Music SocietyGlasgowburyPrime Cut Productions LtdBelfast Print WorkshopGolden Thread GalleryPrison Arts FoundationBelfastTrad (Traditional Music and Dance Society)Greater Shantallow Community ArtsQueen Street Studios

Big Telly Theatre Company In Your Space Circus Ltd Replay Productions Limited

The first the company in Tour Space Circus Eta Repray Productions Entitled

Cahoots NI Ltd Irish Pages Ltd. Seacourt Print Workshop Limited
Camerata Ireland Irish Traditional Music Archive Sole Purpose Productions

Catalyst Arts LtdKaboshTheatre LtdSpanner in the WorksCathedral Quarter Arts FestivalKids in ControlSticky Fingers Arts

Centre for Contemporary Art Derry - Londonderry Maiden Voyage (NI) Ltd Streetwise Community Circus

Comhaltas Ceoltóirí Éireann Moving on Music The Armagh Rhymers Educational & Cultural Organisation

Creative Exchange

National Youth Choir of Northern Ireland
The BlackBox Trust
New Belfast Community Arts Initiative T/A Community Arts
The Duncairn/174 Trust

Crescent Arts Centre Partnership The Grand Opera House Trust



The John Hewitt Society

The Lyric Theatre (NI)

The MAC

The Nerve Centre

The Royal Scottish Pipe Band Association

The Sculptors Society of Ireland T/A Visual Artists Ireland

The Void Art Centre

Theatre and Dance NI

Thrive Audience Development

Tinderbox Theatre Company

Tyrone Guthrie Centre at Annaghmakerrig

Ulster Orchestra Society Ltd

Ulster Youth Orchestra

Ulster-Scots Community Network

University of Atypical

Verbal Arts Centre NI Limited

Walled City Music Trust

Waterside Theatre Company Ltd

Wheelworks

Young at Art Ltd