

# Northern Ireland Housing Bulletin

Northern Ireland Statistics and Research Agency

**April-June 2019** 

Release Date: 26 November 2019 Coverage: Northern Ireland Publication Frequency: Quarterly

# **Key Facts**



Section One: Supply

Building Control Starts

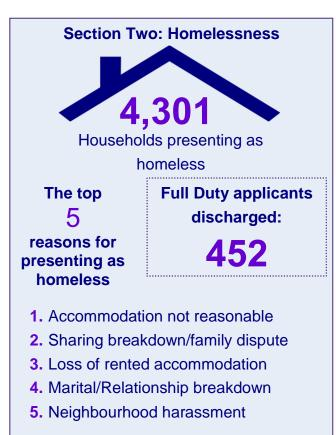
1,870
27.8% decrease on Apr-Jun 2018

Supply

Building Control Completions

1,792
13.0% decrease on Apr-Jun 2018

Between April and June 2019 there has been a total of **7** Social Housing Development Programme (SHDP) starts and **342** SHDP completions.





# **Contents**

| Section 1 - Supply                        | Page 2 |
|---|--------|
| Section 2 - Homelessness                  |        |
|   | Page 4 |
| Section 3 - Owner Occupied Housing Demand |        |
|   | Page 5 |
| Notes                                     |        |
|   | Page 8 |

## **Housing Publications**

If you have any queries or comments relating to this issue of the Housing Bulletin, please contact Professional Services Unit (PSU) via:

Telephone: (028) 9051 5438

E-mail: psu@communities-ni.gov.uk

Housing Team: James Sampson, Katie Fulton, Carley Bailie

Quarterly Housing Bulletins, along with the more comprehensive biannual 'Homelessness' report and annual 'Housing Statistics' reports, can be found at: <a href="https://www.communities-ni.gov.uk/topics/dfc-statistics-and-research-housing/housing-statistics">https://www.communities-ni.gov.uk/topics/dfc-statistics-and-research-housing/housing-statistics</a>.

If you wish to receive notification of the publications by email, please contact the above email address.

The Northern Ireland Housing Bulletin is produced each quarter by the Professional Services Unit (PSU) of the Department for Communities. The Bulletin contains information on starts and completions, homelessness, the House Price Index and NHBC registered new dwelling sales and prices.

PSU receives data for the Housing Bulletin from a number of data providers. PSU carries out a number of validation checks to quality assure all data received, however, responsibility for accuracy of the data supplied lies primarily with the source.

National Statistics status means that our statistics meet the highest standards of trustworthiness, quality and public value, and it is our responsibility to maintain compliance with these standards.

The continued designation of the Northern Ireland Housing Bulletin as National Statistics was confirmed in January 2019 following a <u>compliance check</u> by the Office for Statistics Regulation.

We have made a number of improvements to comply with the Code of Official Statistics, such as providing additional breakdowns of homelessness within the data tables and the release to add value and insight, and including hyperlinks to the data tables and appendix within the release allowing users to access them directly to enhance accessibility.

For further examples and more information, see Notes page 8.

# **SECTION ONE: SUPPLY**

Supporting information can be found in the accompanying tables and appendix.

This publication reports on two different measures of social housing: Building Control Starts & Completions (page 2) and Social Housing Development Programme (SHDP) Starts & Completions (page 3). These figures often differ from each other, but this is not due to error. The same social housing units are recorded by both data providers, the difference lies in the recording criteria. See appendix for further information.

# **Building Control Starts and Completions**

- There was a total of 1,870 new dwelling starts in April-June 2019, a decrease of 27.8% on the same quarter in 2018 (2,589).
- The number of private owner/speculative development new dwelling starts was 1,731, a decrease of 24.0% on the same quarter in 2018 (2,278). For social housing, this figure was 139, a decrease of 55.3% for the same quarter in 2018 (311).
- There was a total of 1,792 new dwelling completions in April-June 2019, a decrease of 13.0% on the same quarter in 2018 (2,060).
- The number of private owner/speculative development new dwelling completions was 1,645, a decrease of 2.7% on the same quarter in 2018 (1,690). For social housing this figure was 147, a decrease of 60.3% on the same quarter in 2018 (370).

**New Dwelling Starts** 

27.8% decrease on this quarter in 2018



Private Sector

1,731 new dwelling starts

1,645 new dwelling completions

Social Housing

139 new dwelling starts

147
new dwelling completions

New Dwelling Completions

1,792

13.0% decrease on this quarter in 2018

# Social Housing Development Programme (SHDP) Starts and Completions

- There was a total of 7 SHDP social housing dwelling starts in April-June 2019: 7 were self-contained, with none shared.
- The largest proportion of SHDP new social housing dwelling starts in this quarter were Existing Satisfactory Purchase (57.1%). A further 28.6% were Off-the-Shelf, 14.3% were Rehabilitation, with no New Build or Re-Improvement dwellings.
- There was a total of 342 SHDP social housing dwelling completions in April-June 2019: 342 of which were self-contained, with none shared.
- The largest proportion of SHDP new social housing dwelling completions in this quarter were Re-improvement (39.8%). A further 39.5 % were New Build, 12.9% were Off-the-Shelf, 7.0% were Existing Satisfactory Purchase, and 0.9% were Rehabilitation.

SHDP Starts

57.1% were Existing Satisfactory Purchase in April-June 2019

**Starts** 

**7**SHDP
self-contained

0 SHDP shared Completions

342 SHDP self-contained

> 0 SHDP shared



**SHDP Completions** 

342

39.8% were Reimprovement in April-June 2019

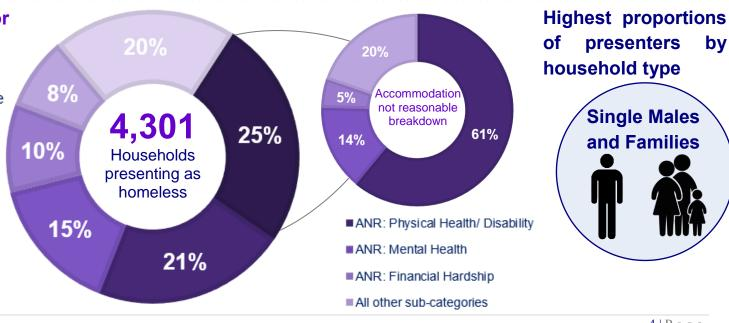
# **SECTION TWO: HOMELESSNESS**

Supporting information can be found in the accompanying tables and appendix.

- In total, 4,301 households presented as homeless to the Northern Ireland Housing Executive during April-June 2019. This is a decrease of 615 (12.5% on the same quarter in 2018 (4,916).
- The household types with the highest proportion of homeless presenters during April-June 2019 were single males (32.2%) and families (32.1%). The age group with the highest number of presenters for both single males and single females was the 26 to 59 age group with 1,054 and 420 presenters respectively.
- A full duty applicant is an applicant considered by the Housing Executive to be eligible, homeless (or threatened with homelessness), in priority need and unintentionally homeless, to whom the Housing Executive owes full housing duty.
- The number of households accepted as full duty applicants for the quarter April-June 2019 was 3,020, a decrease of 472 (13.5%) on the same quarter in 2018 (3,492).
- The most common reason for presenting as homeless reported by full duty applicants was that their accommodation was not reasonable (947).
- Of those households accepted as full duty applicants during the quarter, 452 were discharged.

# Most Common Reasons for Presenting as Homeless

- Accommodation not reasonable
- Sharing breakdown/family dispute
- Loss of rented accommodation
- Marital /relationship breakdown
- Neighbourhood harassment
- Other

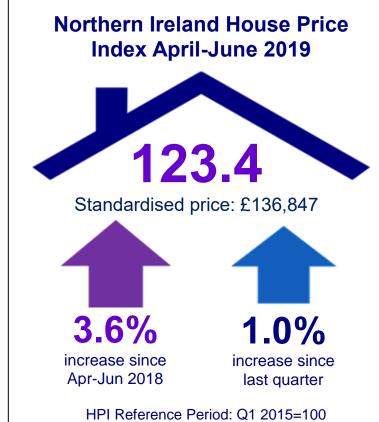


# SECTION THREE: OWNER OCCUPIED HOUSING DEMAND

Supporting information can be found in the accompanying tables and appendix.

#### **Northern Ireland House Price Index**

- The House Price Index, produced by Land and Property Services, provides a measure of change in the price of a standardised residential property sold in Northern Ireland. The index uses information on all verified residential property sales as recorded by Her Majesty's Revenue & Customs (HMRC).
- The reference base is Quarter 1 2015 at which the index is set to 100. Results for the most recent quarter are provisional and subject to revision. More information on the index is available at: <a href="https://www.finance-ni.gov.uk/articles/northern-ireland-house-price-index">https://www.finance-ni.gov.uk/articles/northern-ireland-house-price-index</a>.
- For April-June 2019, the NI House Price Index stands at 123.4. This is an increase of 1.0% on the previous quarter and an increase of 3.6% on the same quarter in 2018.
- The standardised price across all property types for this quarter is £136,847.
- Between April-June 2019 there were 5,928 verified residential property sales in Northern Ireland. This is an increase of 15.8% from the previous quarter (5,120). The proportions of detached, semi-detached and terrace houses were relatively similar (30.8%, 33.9% and 27.6% respectively), while 7.7% were apartments.



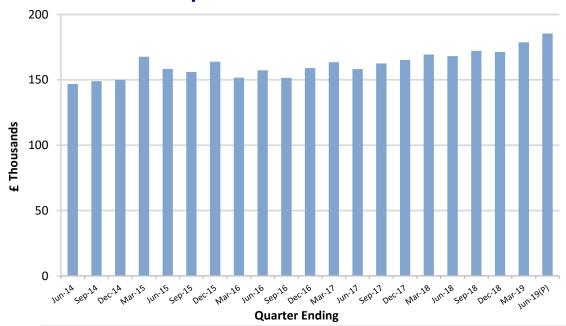


# **New Dwelling Sales and Prices.**

The new dwelling sales and prices information in this section is presented by the 11 Local Government Districts (LGDs). Whilst provisional figures are provided for the latest quarter, the text will report on revised figures for January-March 2019.

- During the quarter ending March 2019, 350 (revised figure) new National House Building Council (NHBC) registered dwellings were sold, a decrease of 28.9% from the previous quarter (492) but an increase of 6.4% from the same quarter in 2018 (329).
- The average price stood at £178,700 January-March 2019 (revised figure), which is an increase of 4.3% on the previous quarter (£171,400), and an increase of 5.5% on the same quarter in 2018 (£169,400).
- The largest number of new dwelling sales during the quarter ending March 2019 was in the Lisburn and Castlereagh Local Government District (72), with an average price of £195,000.

# Average Price of New Dwellings Sold – Qtr Apr-Jun 2014 to Apr-Jun 2019



# **NI Average New Dwelling Price**

January-March 2019
(Revised)

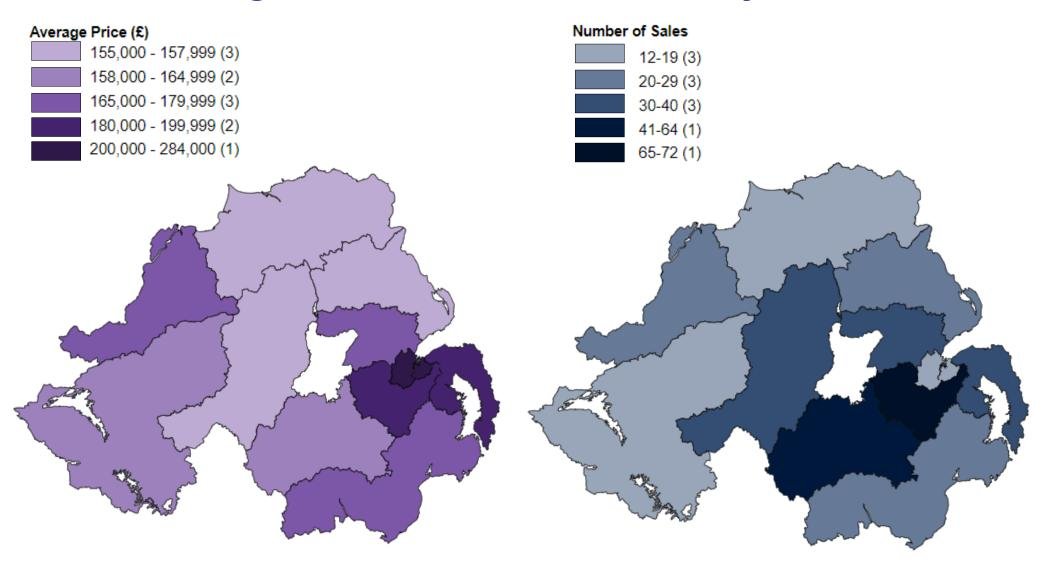
£178,700



Change since previous Quarter: 4.3% increase

Change since Jan-Mar 2018: 5.5% increase

# **New Dwelling Sales and Prices January-March 2019**



Maps produced by Professional Services Unit (DfC) using National House Building Council Sales and Prices data and LPS boundary data with the permission of the Controller of HMSO © Crown copyright and database rights MOU577.1

# **NOTES**

#### 1. Symbols and Conventions

The following symbols are used in the tables accompanying this publication:

- .. Not available
- Not Applicable
- (P) Provisional
- (R) Revised

# 2. Changes for this release

In November 2019, the bulletin was brought forward to improve timeliness of information released and PSU published both the April-June 2019 and July-September 2019 bulletins.

In November 2019, User engagement survey was reviewed and revised to be more in line with the homeless user engagement survey and moved to Citizen Space in order to improve accessibility.

## 3. Changes from previous releases

From May 2019, 'Reasons for Homelessness' categories have been expanded for "Accommodation not Reasonable" and this is illustrated in bulletin. Building Control starts/completions and SHDP starts/completions are now displayed on separate pages. This is based on user feedback and the potential for misinterpretation.

From February 2019 'Reasons for Homelessness' categories have been expanded for "Accommodation not Reasonable" and "Intimidation" in Tables 2.1 and 2.3.

From November 2018, in Section Two, homelessness comparisons with the previous quarter are no longer reported. Instead comparisons with the same quarter of the previous year are made. This is based on user feedback and the potential for misinterpretation due to seasonal patterns and end of year adjustment.

## 4. User Engagement

Quarterly Housing Bulletin:

User feedback is welcome so we would like to encourage your participation in our new user engagement survey, and thank you in advance:

https://consultations.nidirect.gov.uk/dfc-analytical-services-unit/nihousing-statistics-user-engagement-survey

#### 5. National Statistics

Since the latest review by the Office for Statistics Regulation, the following improvements have been made in order to continue to comply with the Code of Practice for Statistics:

- Release accessibility enhanced by including hyperlinks to the data tables and appendix within the release. This allows users to access them directly.
- House Price Index clarity and context introduced by including the reference period for HPI on the front page.

# **NOTES**

- Supply clarity and insight increased by displaying Building Control starts/completions and SHDP starts/completions on separate pages. This reduces the potential for misinterpretation.
- Homelessness value and insight added by providing additional breakdowns of homelessness within the data tables and the release.
- Appendix clarity increased by labelling each section in the appendix e.g. "SECTION 1. SUPPLY". This gives a clearer link to users between each chapter, the associated data tables and the appendix.

The statistics last underwent a <u>full assessment</u> against the <u>Code of Practice</u> in 2012-2013.

It is the Department for Communities' responsibility to maintain compliance with the standards expected of National Statistics. If we become concerned about whether these statistics are still meeting the appropriate standards, we will discuss any concerns with the Authority promptly. National Statistics status can be removed at any point when the highest standards are not maintained, and reinstated when standards are restored.

For enquiries about National Statistics, including production or achieving the standards set out by the Code of Practice for Statistics you can email the authority enquiries team (authority.enquiries@statistics.gsi.gov.uk) or phone 0845 604 1857 (Calls cost 5p per minute in addition to your phone company's access charge). If you would like to write to the National Statistics office, please send letters to: UK Statistics Authority, 1 Drummond Gate, London, SW1V 2QQ.