
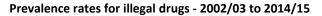
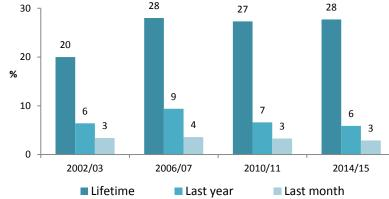
Drug Prevalence in Northern Ireland Key Facts – 2014/15





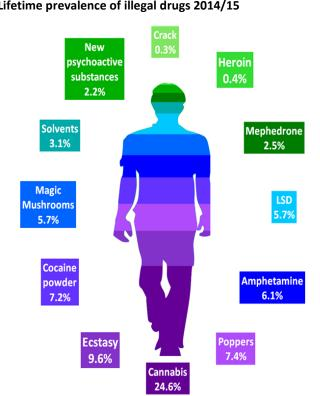


Lifetime

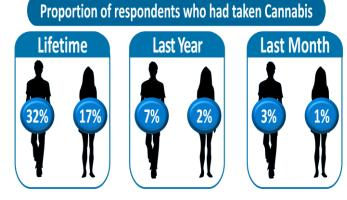
Last Year

• A similar proportion of respondents reported having ever taken an illegal drug - 27.7% in 2014/15 compared with 27.3% in 2010/11

- The proportion of people surveyed who had taken illegal drugs in the last year was similar in 2010/11 (6.6%) and 2014/15 (5.9%)
- Similar proportions of respondents had taken illegal drugs in the month prior to the survey in 2010/11 (3.3%) and 2014/15 (2.9%) Last Month



Cannabis

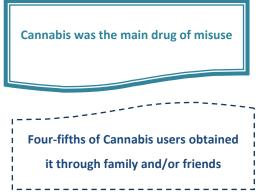




Almost all respondents (97%) strongly disapproved or disapproved of people taking heroin once or twice

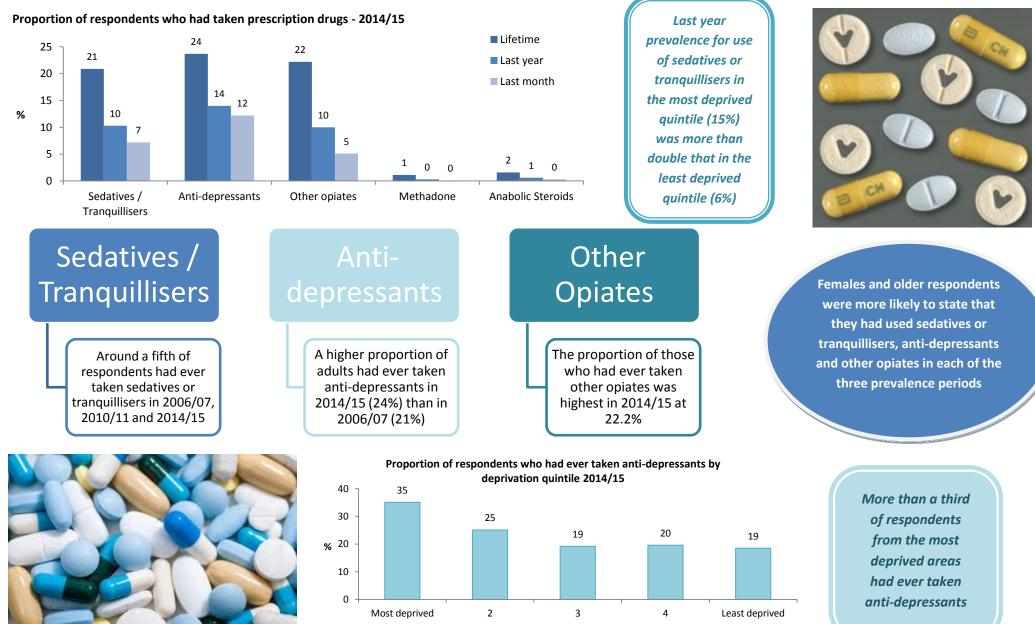
Almost three quarters of respondents (74%) strongly disapproved or disapproved of people trying ecstasy once or twice

Almost half of respondents (47%) perceived a drug addict more as a patient, while a fifth saw them as both a criminal and a patient and 18% viewed them more as a criminal



Lifetime prevalence of illegal drugs 2014/15

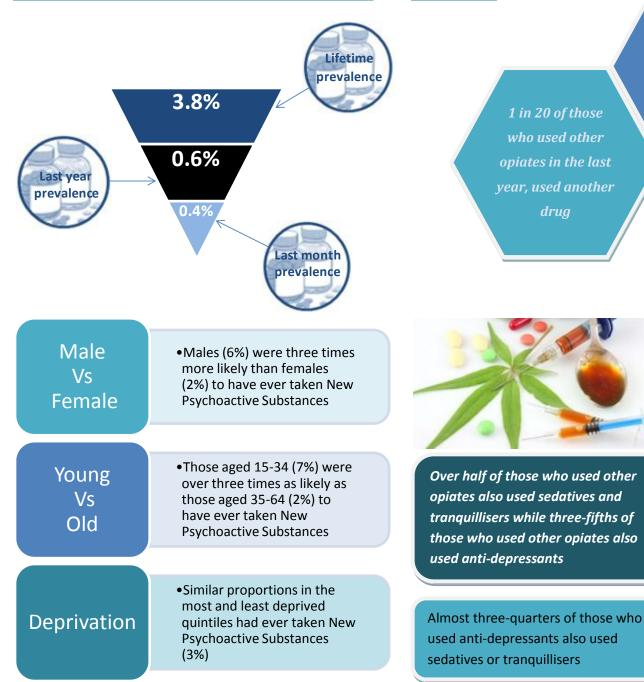
Prescription Drugs



Deprivation Quintile

New Psychoactive Substances (including Mephedrone)

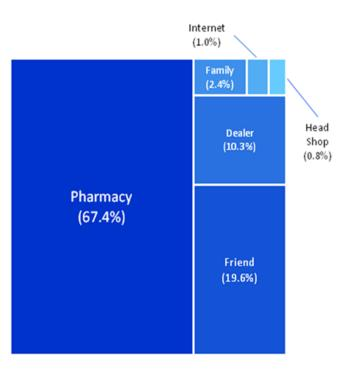
Polydrug use



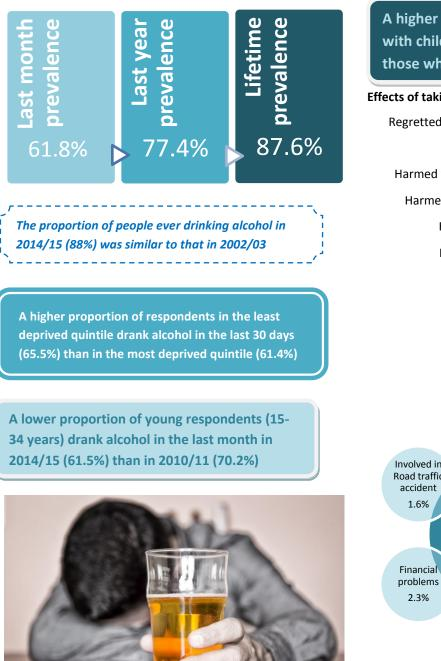
The proportion that used anti-depressants and sedatives or tranquillisers in the last year and who used another drug was identical at 7.3%

A small proportion of those who taken cannabis (2.7%) in the last year also used another drug

Where people got drugs (based on last year prevalence)



<u>Alcohol</u>



Harm Caused by Alcohol / Drugs

A higher proportion of adults with children drank alcohol than those who did not

A small proportion of adults with children (5.5%) felt that taking drugs affected their ability to interact with children

Effects of taking drugs / alcohol on respondents during last 12 months (%)

