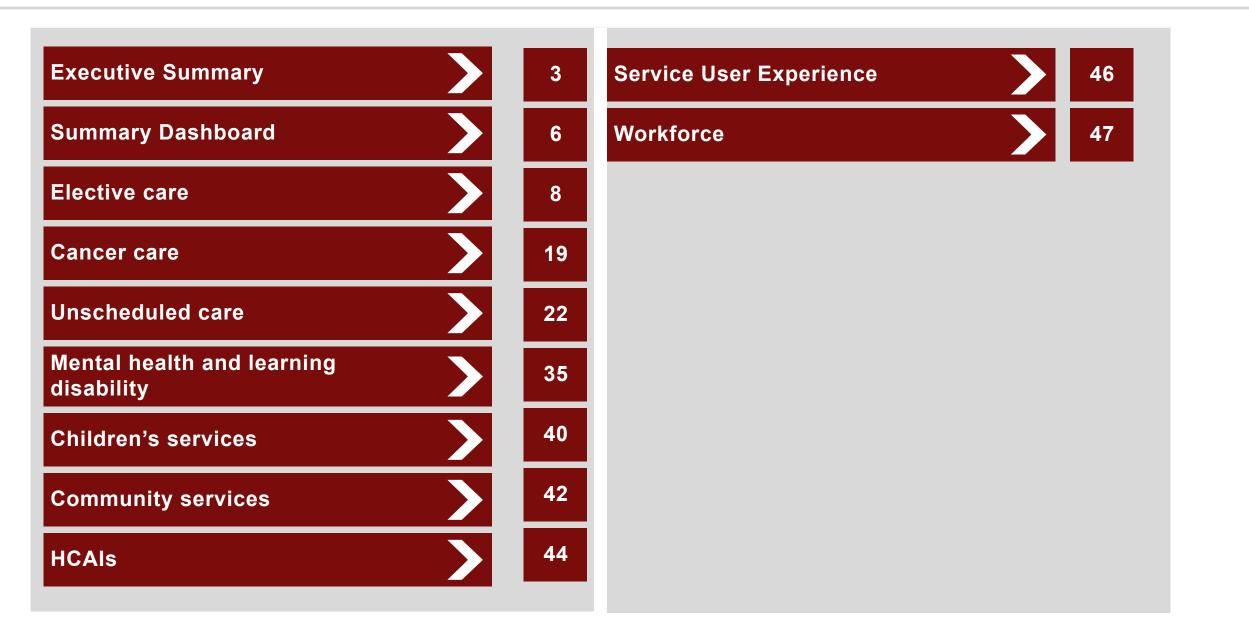


Trust Board Performance Report October 2020

Prepared and issued by Strategic Development and Business Services 24th November 2020

Contents

HSC Northern Health and Social Care Trust



Executive Summary

October 2020

Elective care

The Trust's Phase 3 Rebuild plans, covering October to December 2020, were not published due to the onset of a second wave of COVID-19. Activity comparisons against the plan are nevertheless included in this report to monitor the ongoing impact of this second wave on planned activity, with surge plans having been implemented across all services from mid-October.

Outpatient referrals and activity remained similar to September although still well below levels for the same period last year. Inpatient and daycase activity increased slightly in October despite the COVID related downturn at the end of the month. Both outpatient and inpatient and daycase activity exceeded October phase 3 projections.

Board members should note that the definition for daycase projections and activity changed between phase 2 and phase 3 to focus on theatre-based activity, hence the drop in volumes reported on p11 of the report.

We anticipate that the downturn in activity compared to last year will continue into November and December as the Trust adjusts service provision to manage the ongoing pandemic. At the end of October outpatient activity was 45% below SBA, and IPDC 65% below. Diagnostic activity increased by 6% in October. Phase 3 projections have been increased to reflect more accurately the anticipated activity by the service in October through to December, although during October the service exceeded these projections. Patient transfers to the Independent Sector resulted in a reduction in the number of patients waiting more than 26 weeks for a diagnostic test.

Endoscopy activity increased to 524 in October which was 98% of the phase 3 projection, albeit 45% less than in October 2019. Patient transfers to the Independent Sector again had an impact on the number of patients waiting more than 26 weeks.

During October the Trust achieved the elective targets set out in the phase 3 rebuild plan. However, the expectation is that the impact of the 2nd surge of the COVID-19 pandemic, which began during the month, will be more evident during November and December.

Cancer care

Following a reduction during the first surge, red flag referrals exceeded 2019 levels in September and October. The increased number of referrals, reduced access to radiology and service staffing issues has meant continued delays in the breast service. In October 14-day performance was 19% and the longest wait was 43 days. The 31-day performance was 95% and 62-day performance was 52%, with lower GI achieving 21% this year to date.

Executive Summary

HSC Northern Health and Social Care Trust October 2020

Unscheduled care

In October there was a reduction in Emergency department attendances due to the 2nd Surge of COVID-19 and the introduction of lockdown restrictions, although there was less of a reduction in ambulance arrivals and attendances by the over-75s.

The 30-minute ambulance turnaround time indicator introduced in last month's report has now been replaced with a 60-minute indicator. Board members will note a deterioration in performance on the Antrim site in recent months which corresponds with an increase in 12-hour breaches, indicating significant pressure on the unscheduled care system.

Despite the reduction in ED attendances the number of non-elective admissions has remained steady while over-75 admissions have risen on both sites, an indicator of increasing acuity.

Mental health and learning disability

After levelling off in June to August the number of Dementia patients waiting more than 9 weeks rose in October to 231.

The projections in the phase 3 plan for the number of mental health and learning disability new and review contacts have been exceeded by the service in October. There were 8,933 contacts projected and the services delivered 12,661.

Executive Summary

HSC Northern Health and Social Care Trust

October 2020

Children's Services

The number of children having to wait more than 9 weeks to access child and adolescent mental health services continues to reduce with only 3 patients in this category at the end of October.

Community Care

By September there were 895 direct payments to service users. This is an increase over quarter 1 but short of the 1,002 target. Feedback from service users indicate that the community care client group find the process of employment and financial accountability difficult.

There has been an increase in the second quarter of 2020/21 in the number of carers assessments offered. There were 1,423 assessments offered compared to 1,296 in quarter one, however this is a reduction from the 1,751 assessments offered in the second quarter of 2019/20.

The number of Community based short break hours has been impacted by social distancing, service users shielding and self-isolating.

In October the number of day care attendances was 3,567, which was 217 above the number projected in the phase 3 rebuild plan.

HCAIs

In October the Trust exceeded its 2020/21 cumulative target for MRSA episodes by 2. All other HCAI indicators have been met for year to date.

Performance Summary Dashboard (i)

HSC Northern Health and Social Care Trust

Section	Indicator	Perf.	Ass/var	Section	Indicator	Perf.	Ass/var
Elective Care	OP 9-week waits	17%		Cancer care	14-day breast	19%	
	OP 52-week waits	23,778	i 😓 🕹		31-day	95%	
	OP Cancellations	661			62-day	52%	F and
	IPDC 13-week waits	16%		Unscheduled care	Triage to treatment	ANT 80% CAU 92%	
	IPDC 52-week waits	2,987			4-hour performance	ANT 60% CAU 69%	F of the second
	Diagnostic 9-week	51%			12-hour waits	ANT 665 CAU 306	
	Diagnostic 26-week	4,507	E 🔂		Complex discharges	ANT 87% CAU 75%	
	DRTT (urgent)	84%	F		Non-complex discharges	ANT 89% CAU 89%	
	Diagnostic Endoscopy 9-week	20%			Stroke Thrombolysis	ANT 12% CAU 23%	
	Diagnostic Endoscopy 26-week	3,456		Mental Health and learning disability	Adult 9-week waits	9	
	AHP 13-week wait	5,900			Adult 7-day discharges	98%	

Performance Summary Dashboard (ii)



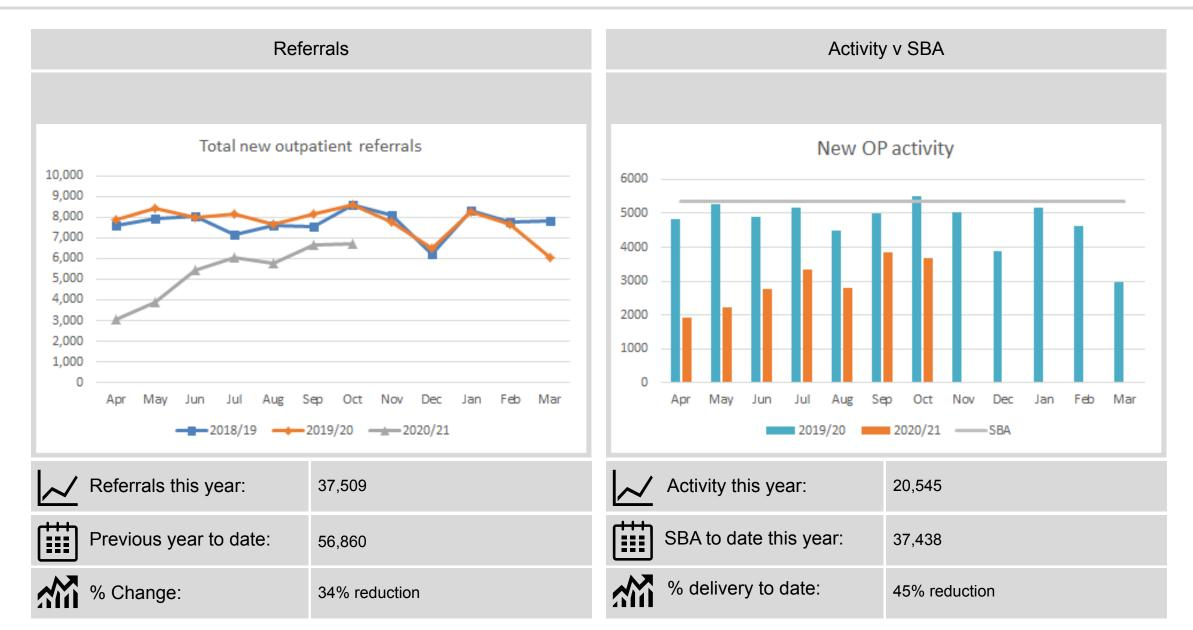
Section	Indicator	Perf.	Ass/var
Mental Health and learning disability	Adult 28-day discharges	1	
	Dementia 9-week waits	231	
	Psychological therapies 13-week	132	
	Learning disability 7- day discharges	0	
	Learning disability 28-day discharges	0	
Children's services	CAHMS 9-week waits	3	
HCAIs	CDiff	18	
	MRSA	6	
	Gram -ve	40	
Service User Experience	Complaints replied to within 20 days	61% (Sept)	
Workforce	Absence rate	6.78% (Sept)	

con Key:	
Assurance	

Assurance			Variation				
?		F	S)				
Randomly achieves target	Consistently (P)assing the target	Consistently (F)alling short of the target	Common cause	Special cause of concerning variation	Special cause of improving variation		

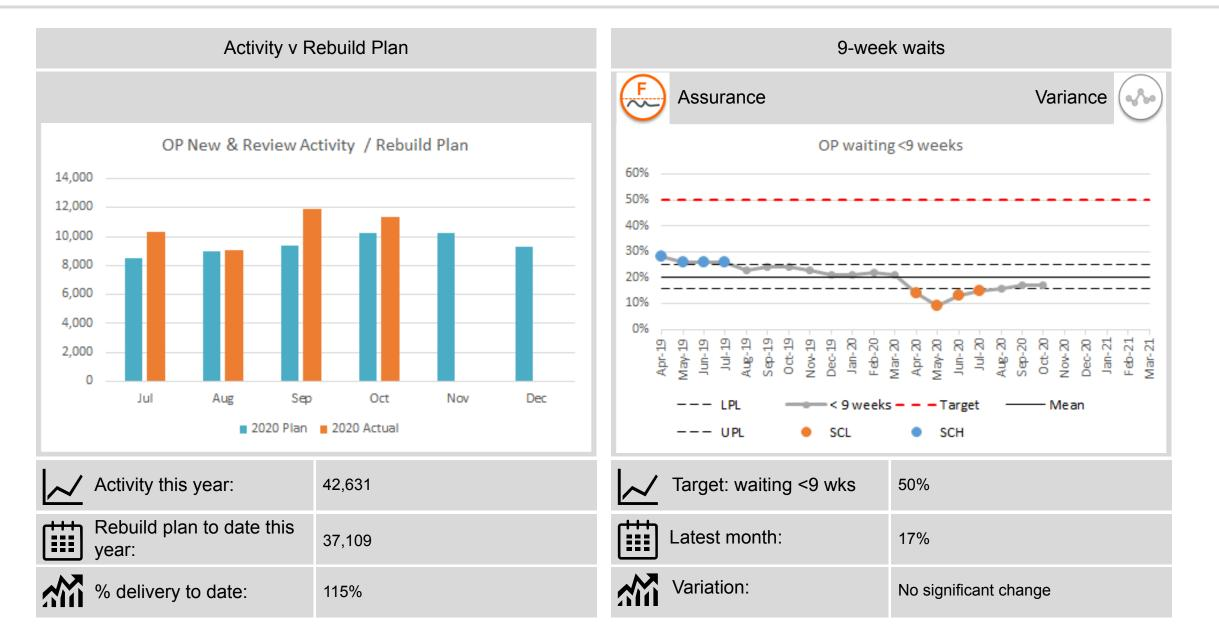
Elective Care Outpatients

HSC Northern Health and Social Care Trust



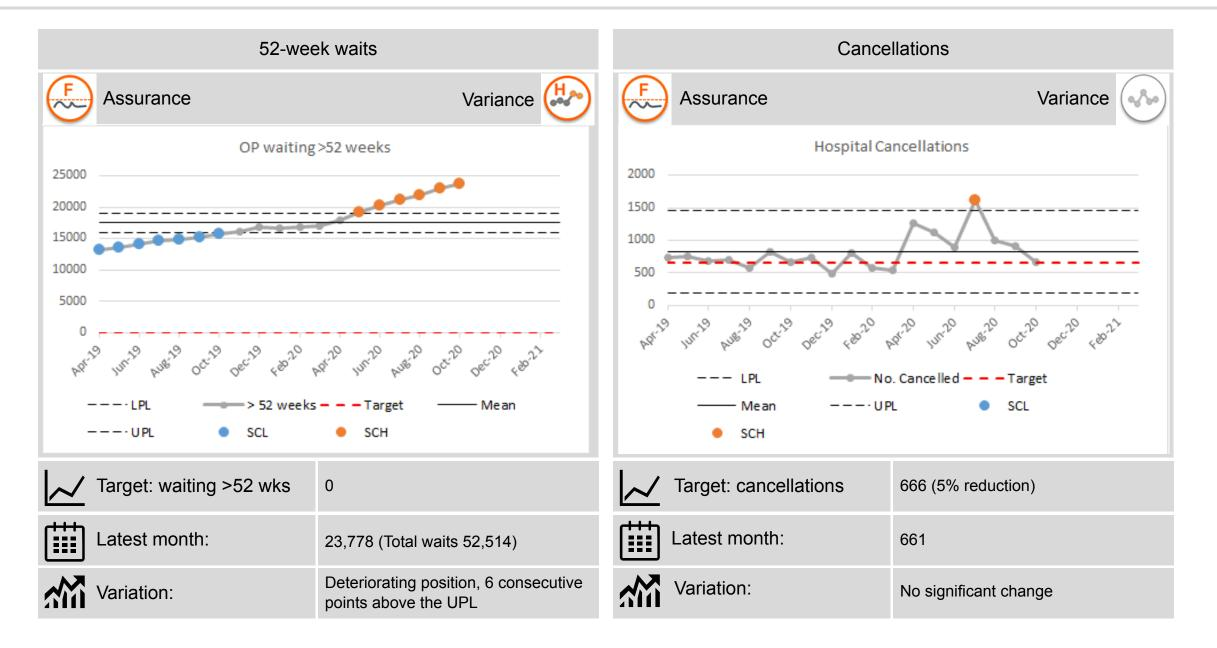
Elective Care Outpatients

HSC Northern Health and Social Care Trust



Elective Care Outpatients

HSC Northern Health and Social Care Trust



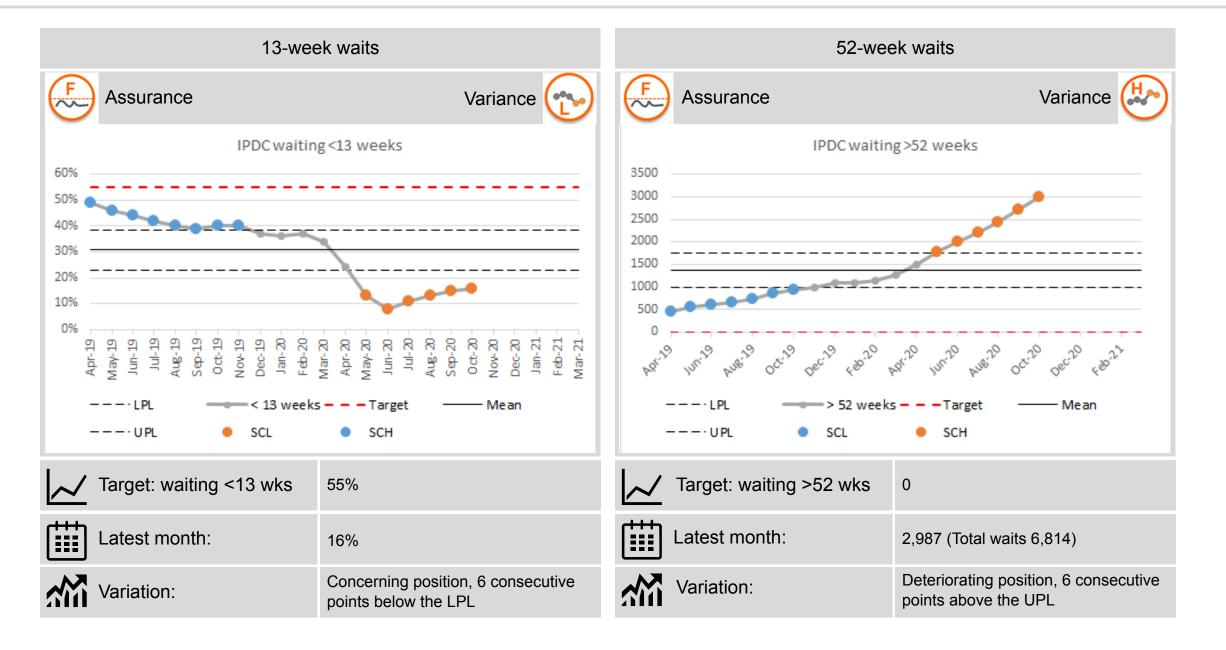
Elective Care Inpatients and Daycases

HSC Northern Health and Social Care Trust



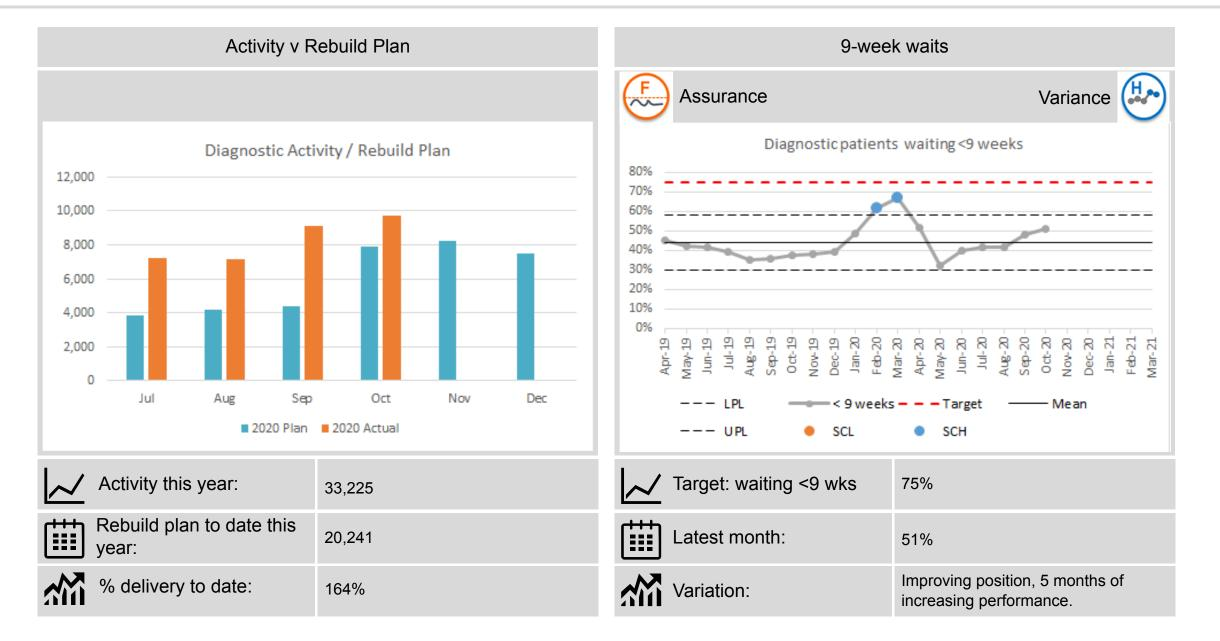
Elective Care Inpatients and Daycases

HSC Northern Health and Social Care Trust



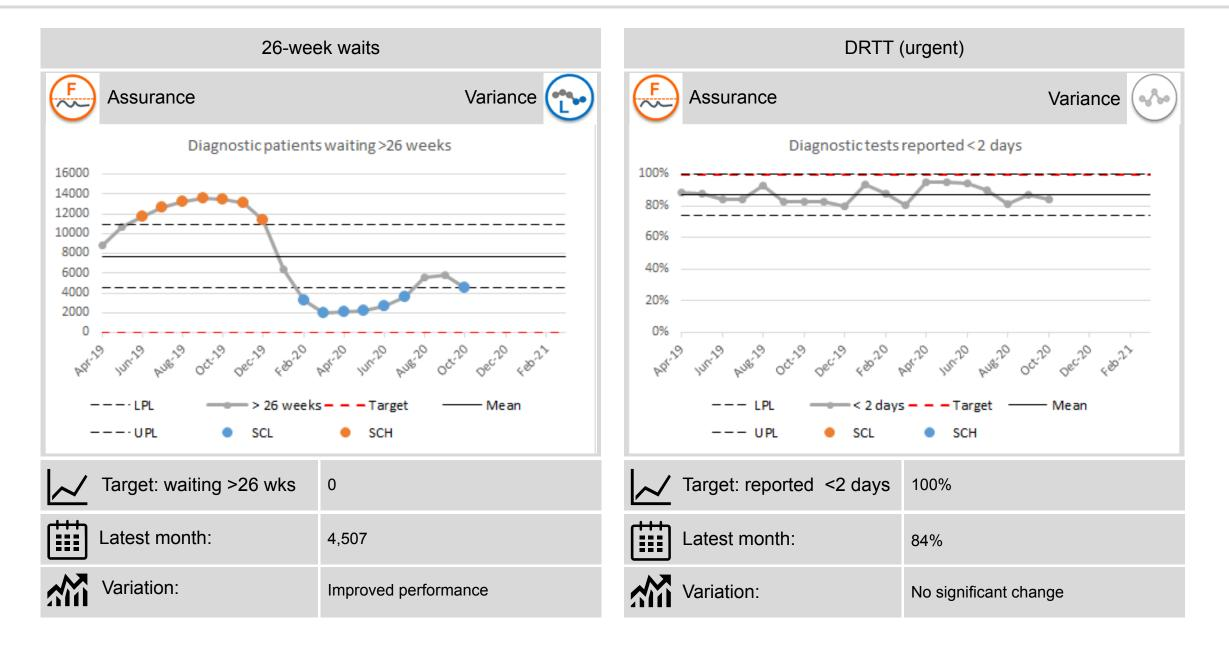
Elective Care Diagnostics

HSC Northern Health and Social Care Trust



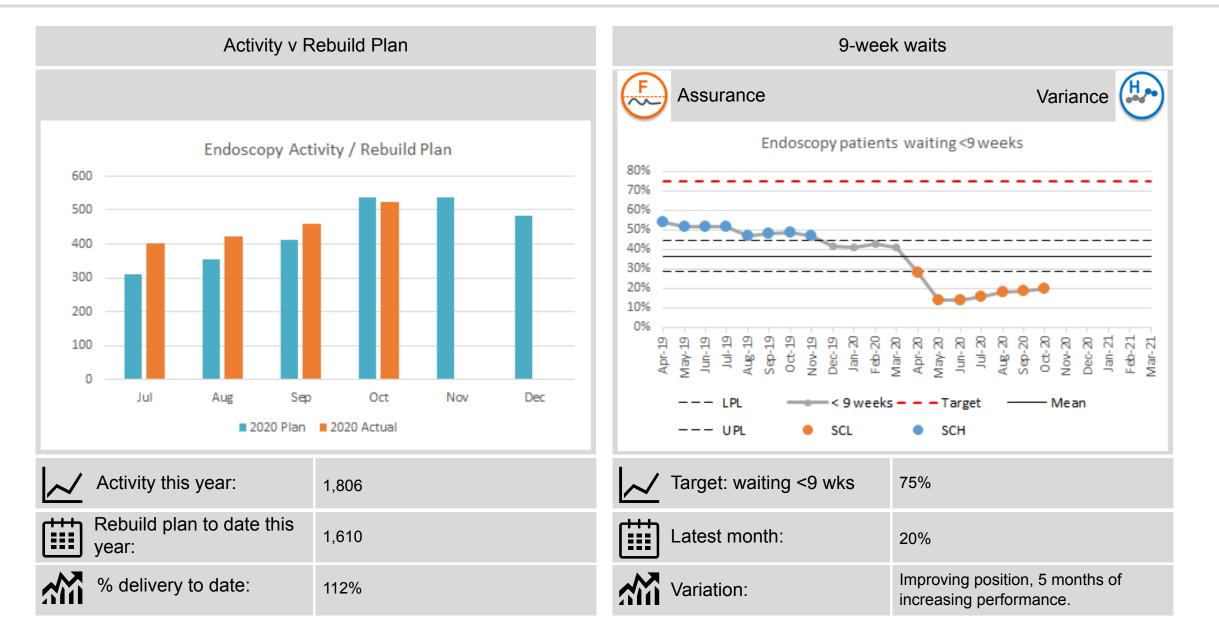
Elective Care Diagnostics

HSC Northern Health and Social Care Trust



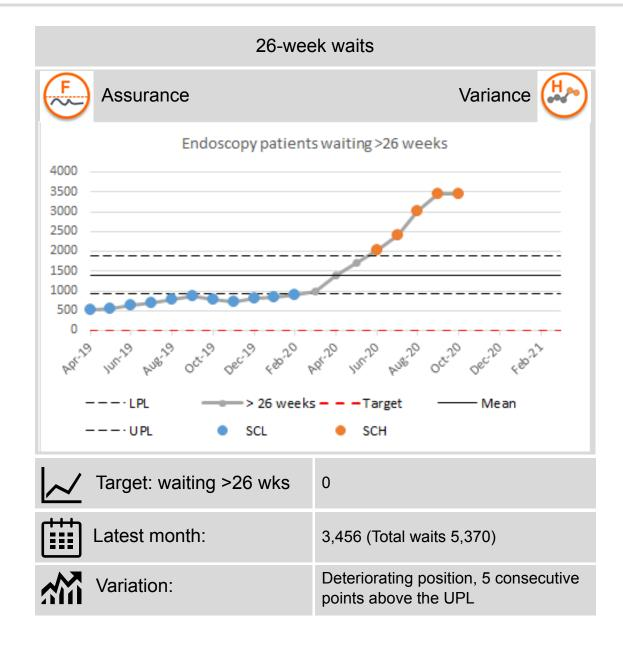
Elective Care Diagnostics - Endoscopy

HSC Northern Health and Social Care Trust



Elective Care Diagnostics - Endoscopy





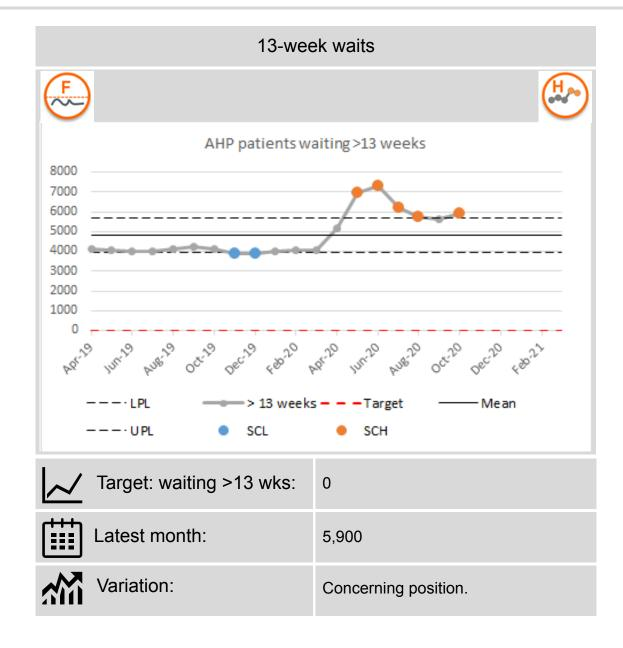
Elective Care AHPs

HSC Northern Health and Social Care Trust



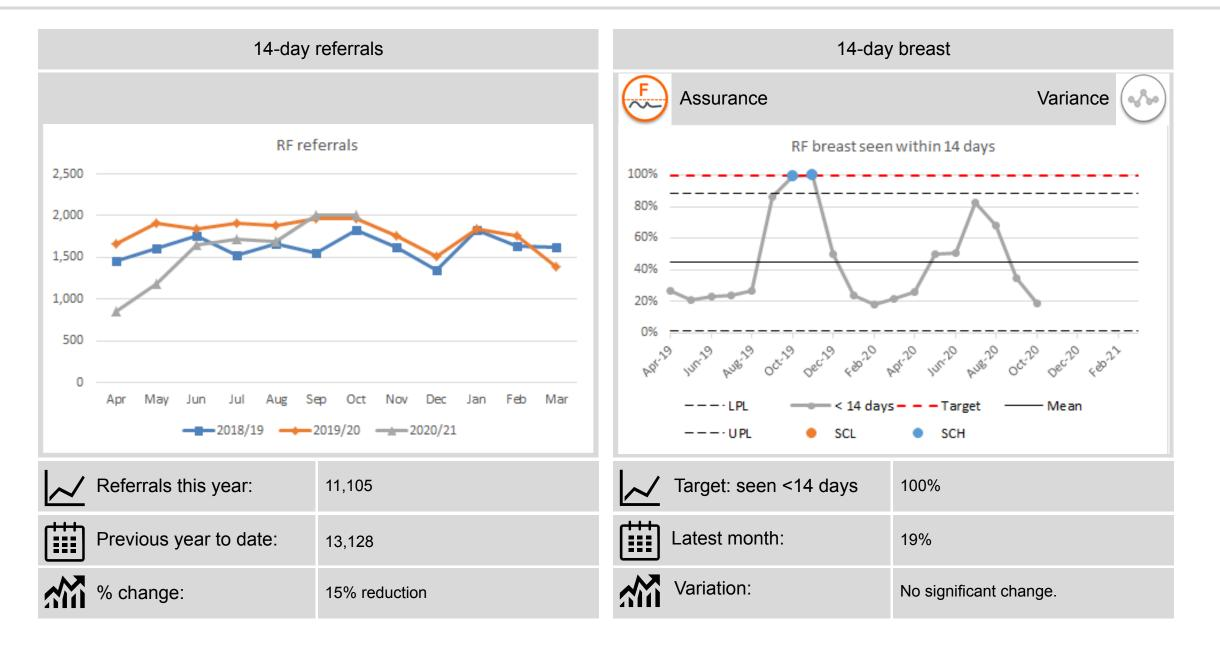
Elective Care AHPs





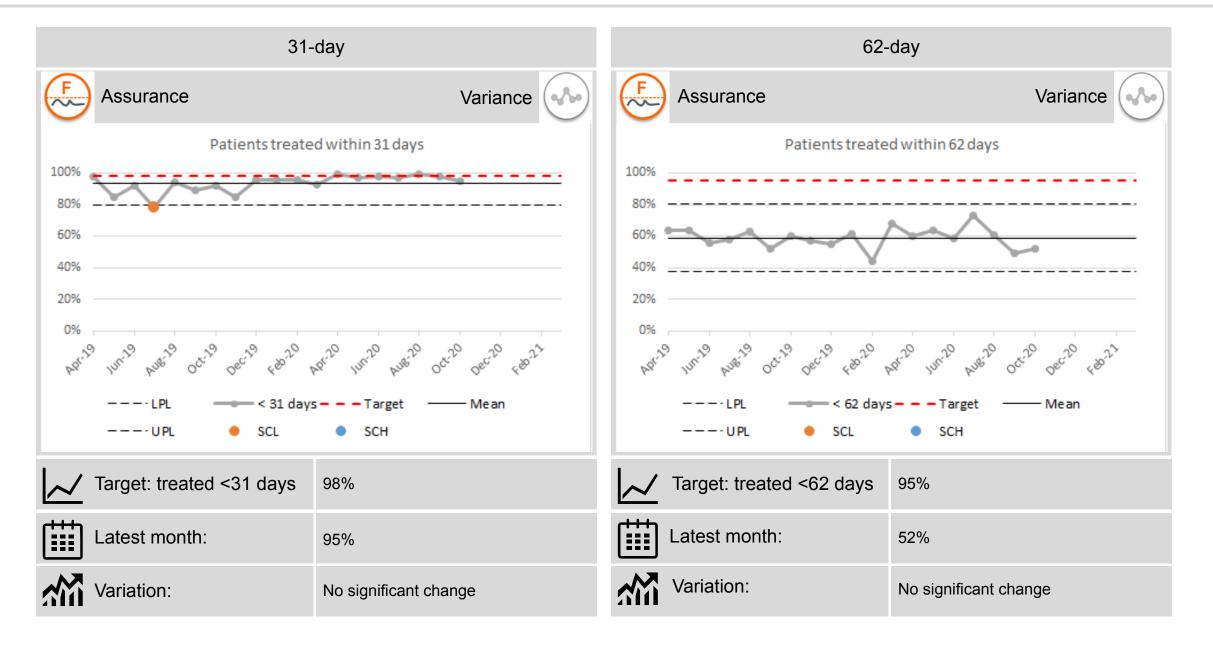
Cancer Care 14-day

HSC Northern Health and Social Care Trust



Cancer care 31-day and 62-day

HSC Northern Health and Social Care Trust



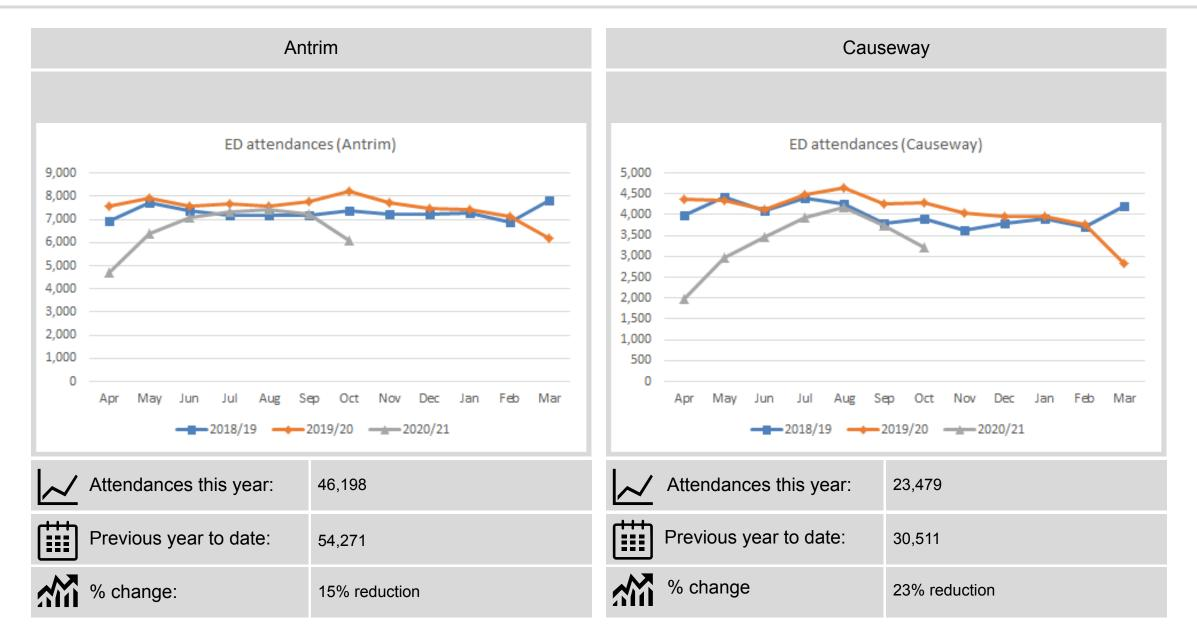
Cancer care 62-day by tumour site



62-day					Ca	ancer Service	s Reset (Pha	ise 3)
		Year to da	ite			% Dorf	ormance	
Tumour site	Total	< 62 days	% 62 days	Г				
Breast	93.0	79.0	85%			October	October	Variar
Gynae	24.5	16.0	65%		Target	Plan	Actual	Varia
Haematological	21.5	16.5	77%	Γ				
Head/Neck	4.5	1.5	33%		14 day	60%	19%	-419
Lower Gastrointestinal	56.0	11.5	21%					
Lung	20.0	9.5	48%		31 day	90%	95%	5%
Other	4.0	0.5	13%		,			
Skin	95.5	57.0	60%		62 day	55%	52%	-3%
Upper Gastrointestinal	21.0	11.5	55%	L	02 00)	0070	02/0	
Total	340.0	203.0	60%					
✓ Target: treated <62 days	95%							
Latest month:	60%							
Variation:	No signific	ant change						

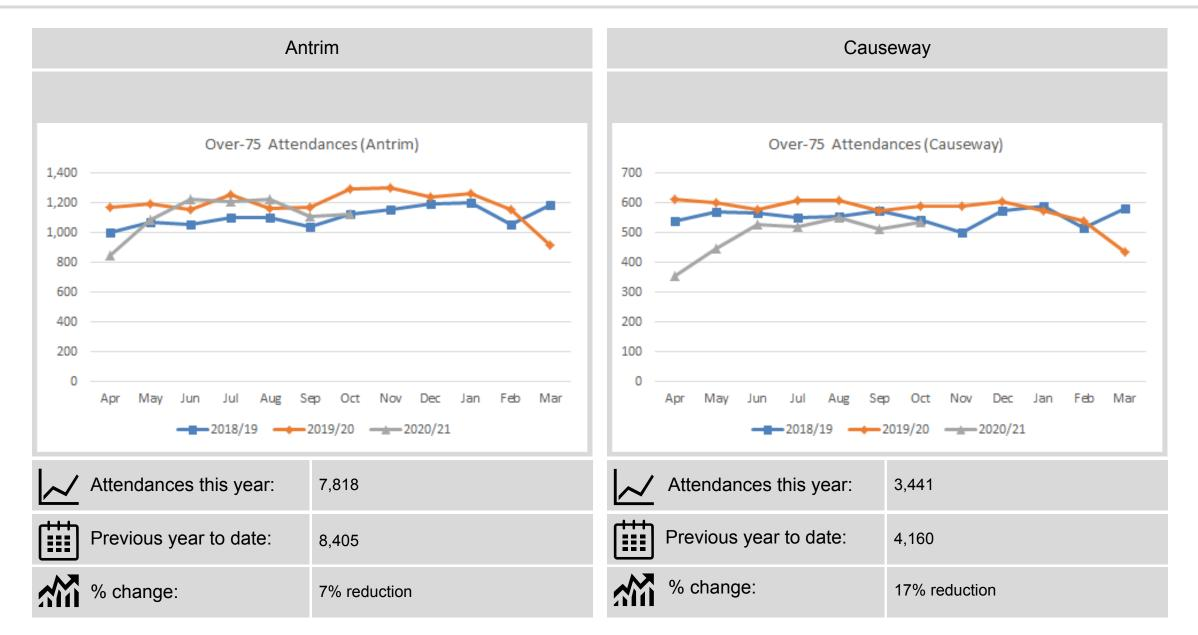
ED attendances





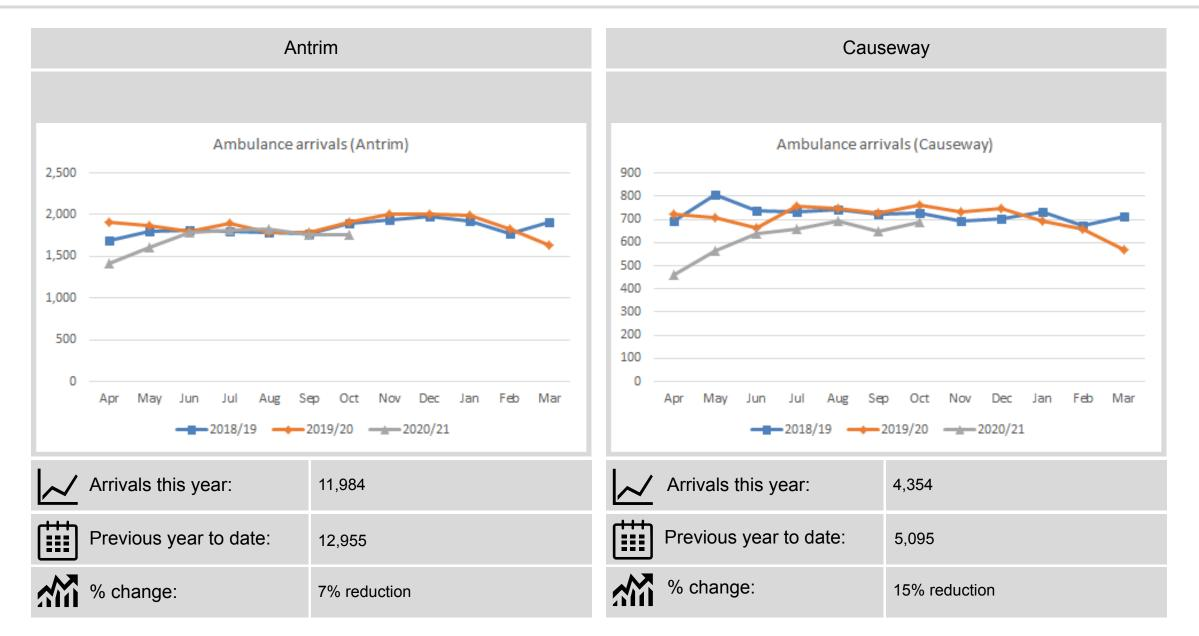
Over-75 attendances





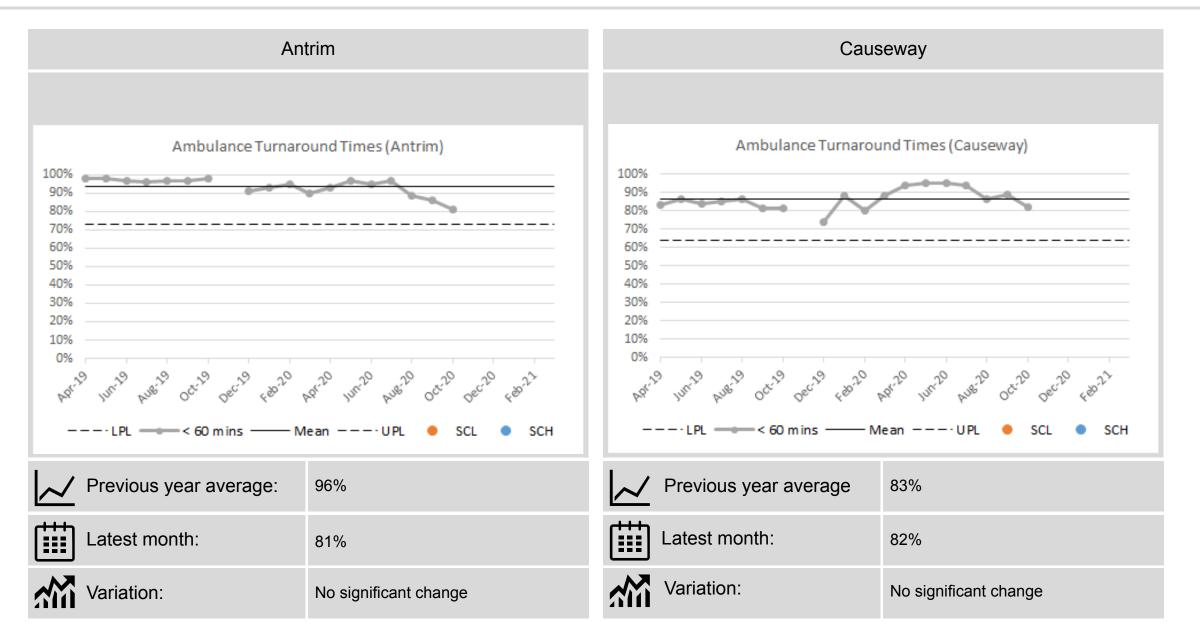
Ambulance arrivals





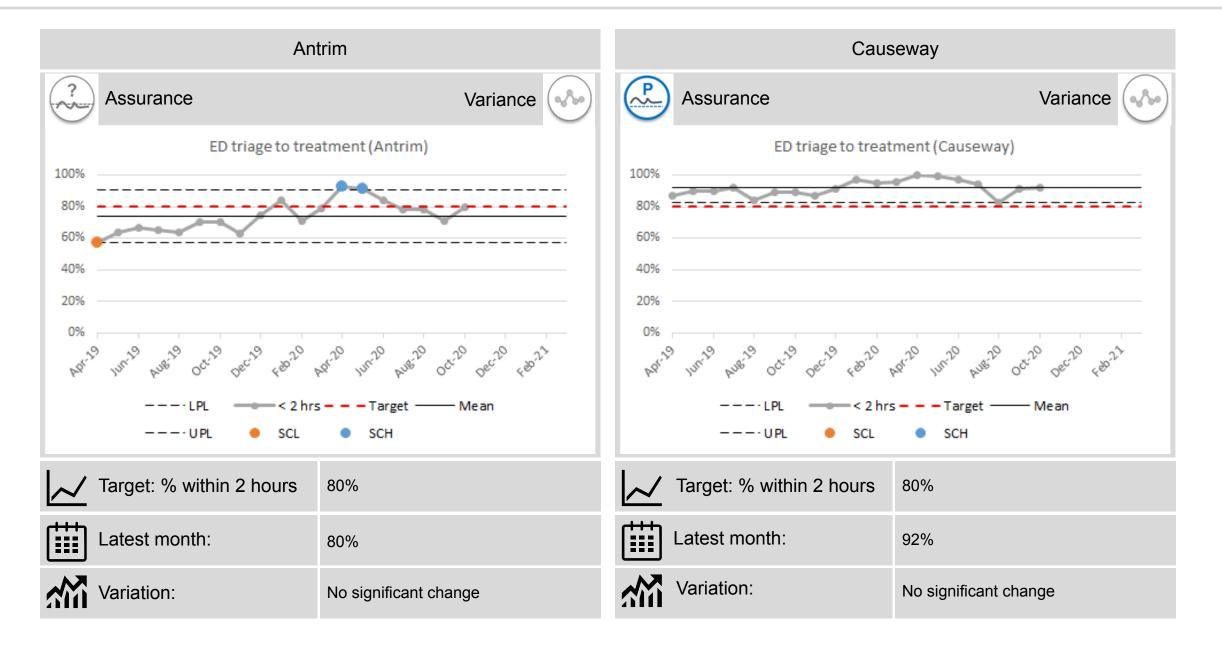
Ambulance turnaround within 60 minutes





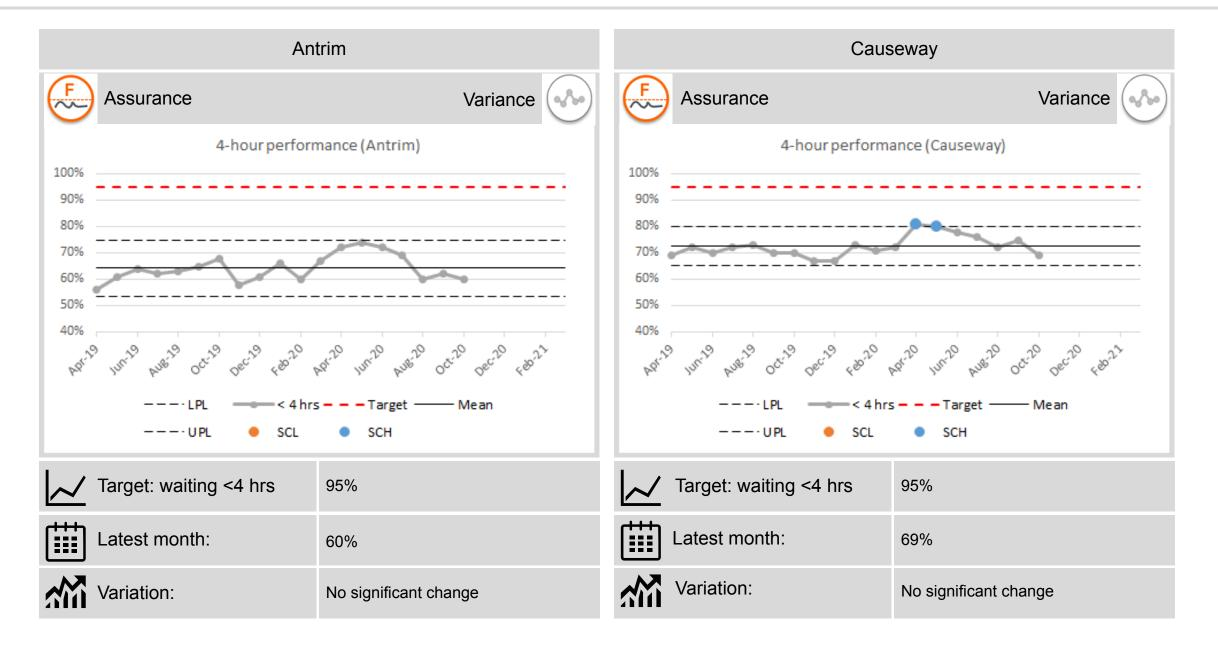
Triage to treatment

HSC Northern Health and Social Care Trust



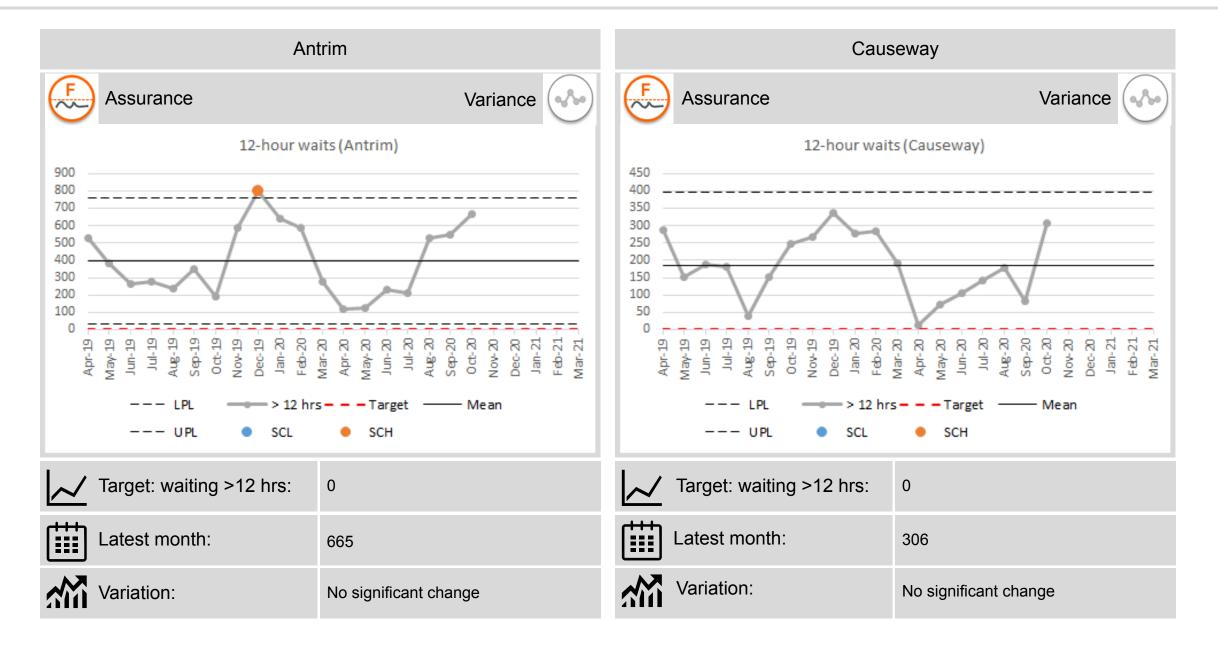
4-hour performance





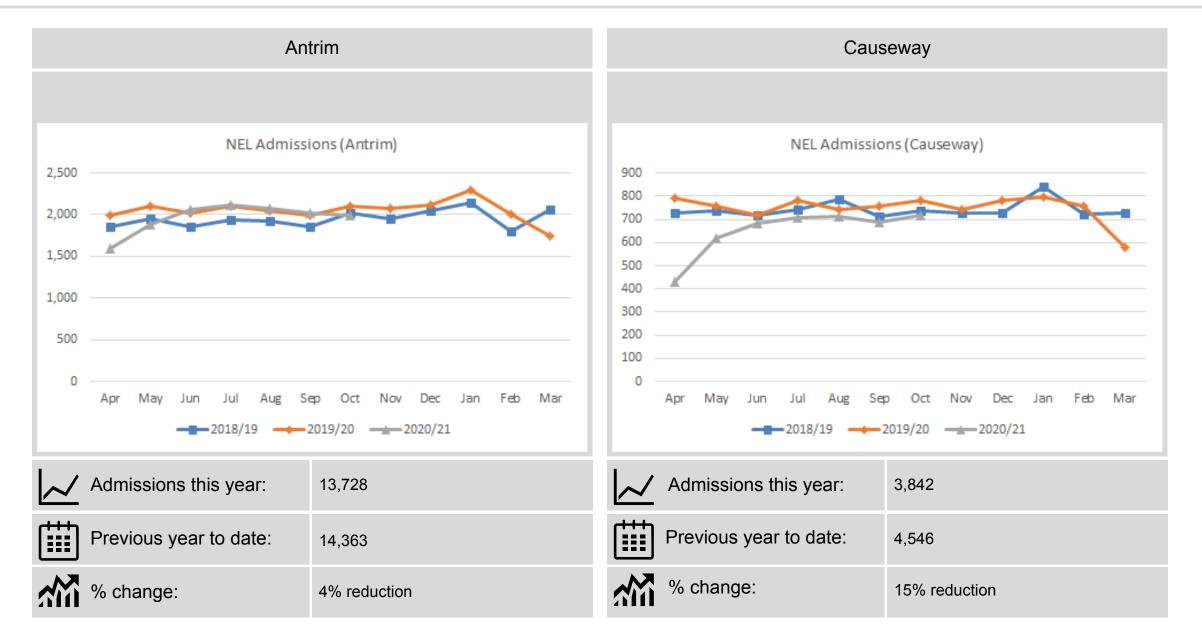
12-hour performance





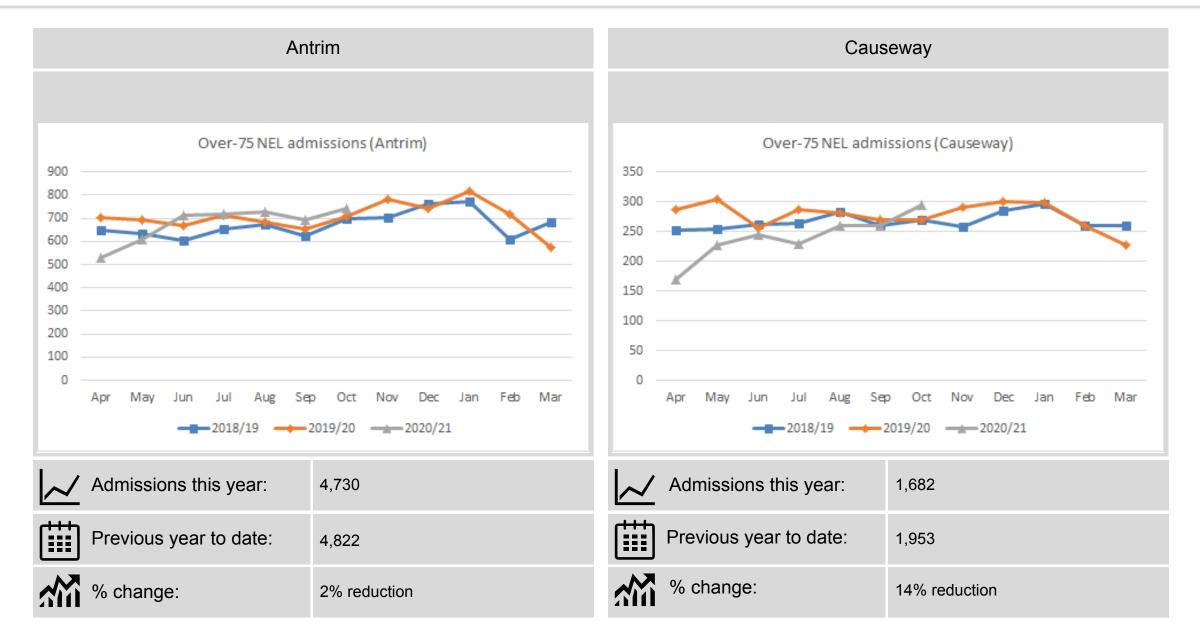
Non-elective admissions





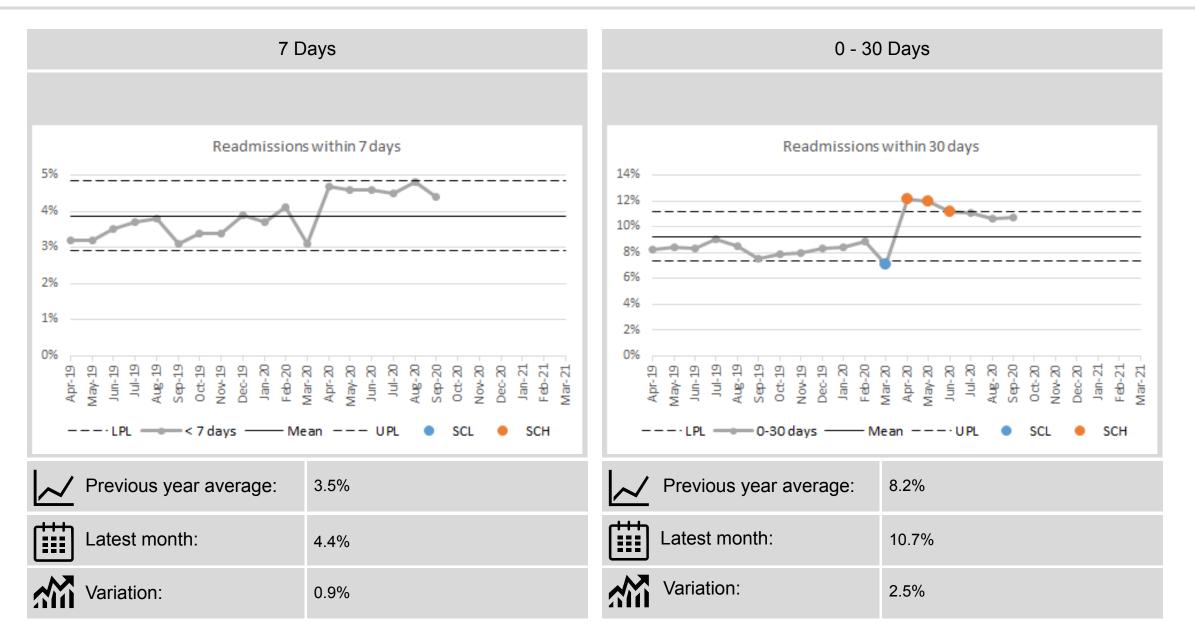
Over-75 admissions





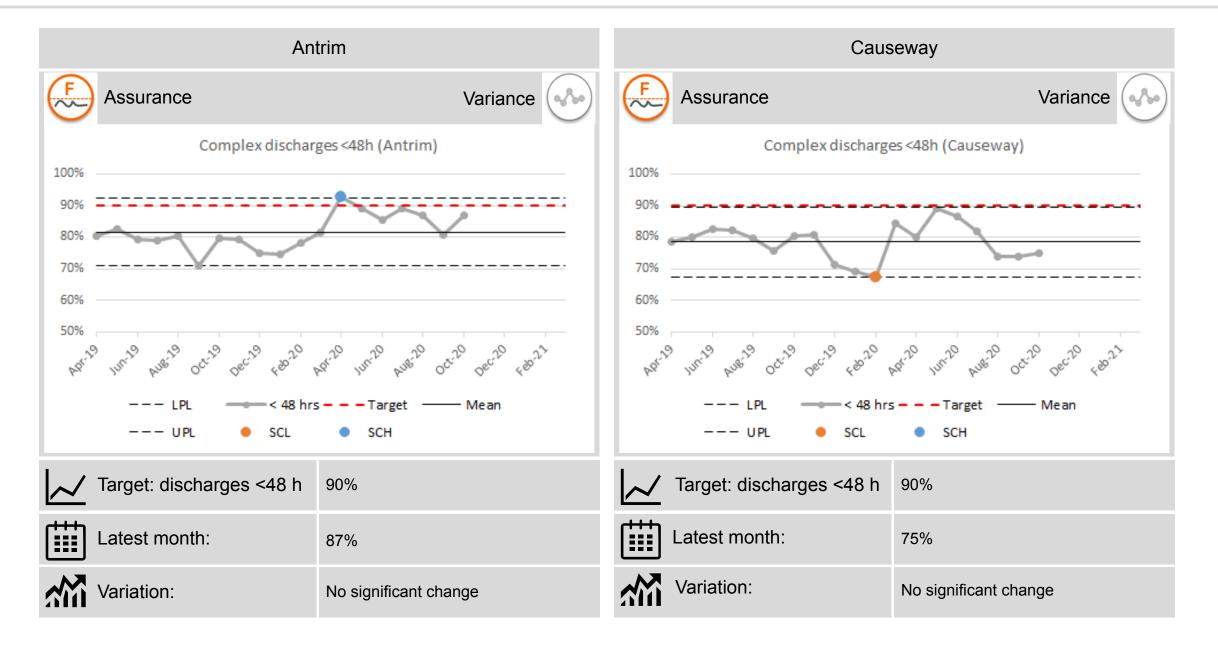
Emergency Readmissions





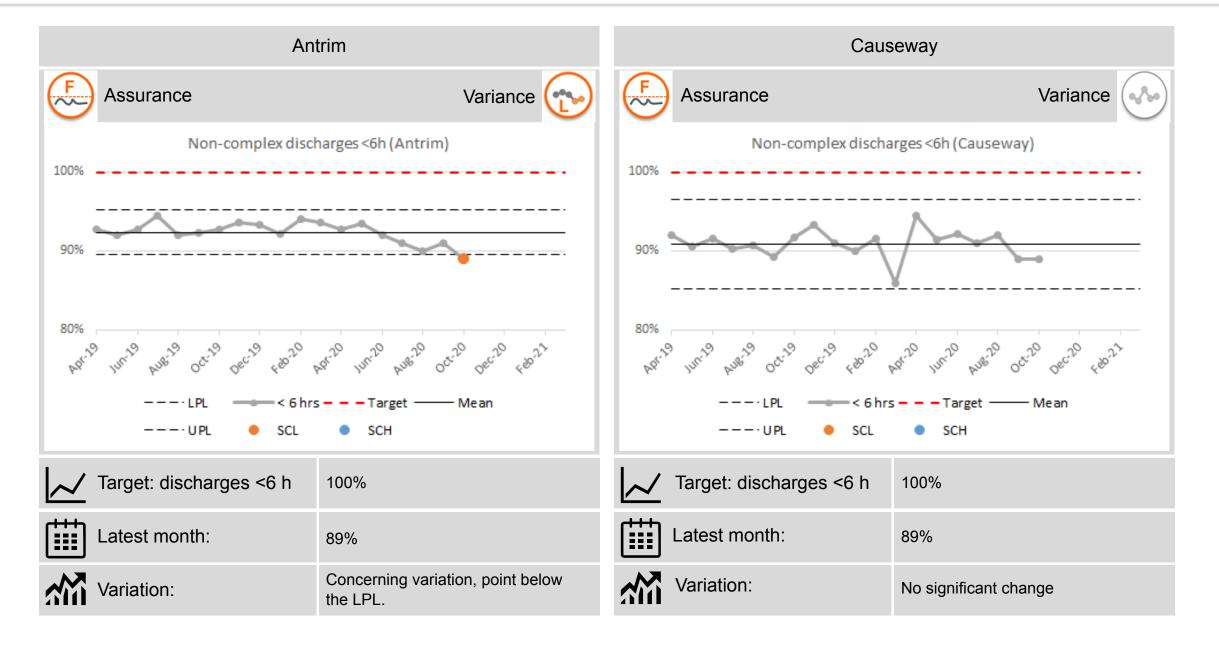
Complex discharges





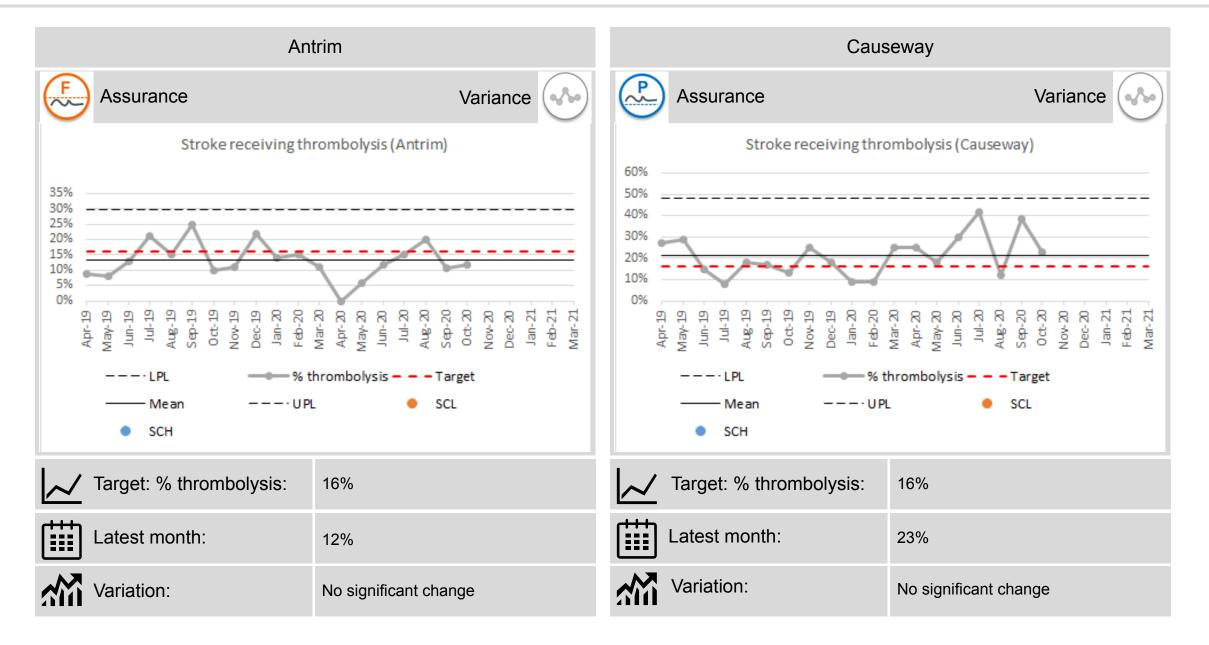
Non-complex discharges

HSC Northern Health and Social Care Trust



Stroke - Thrombolysis

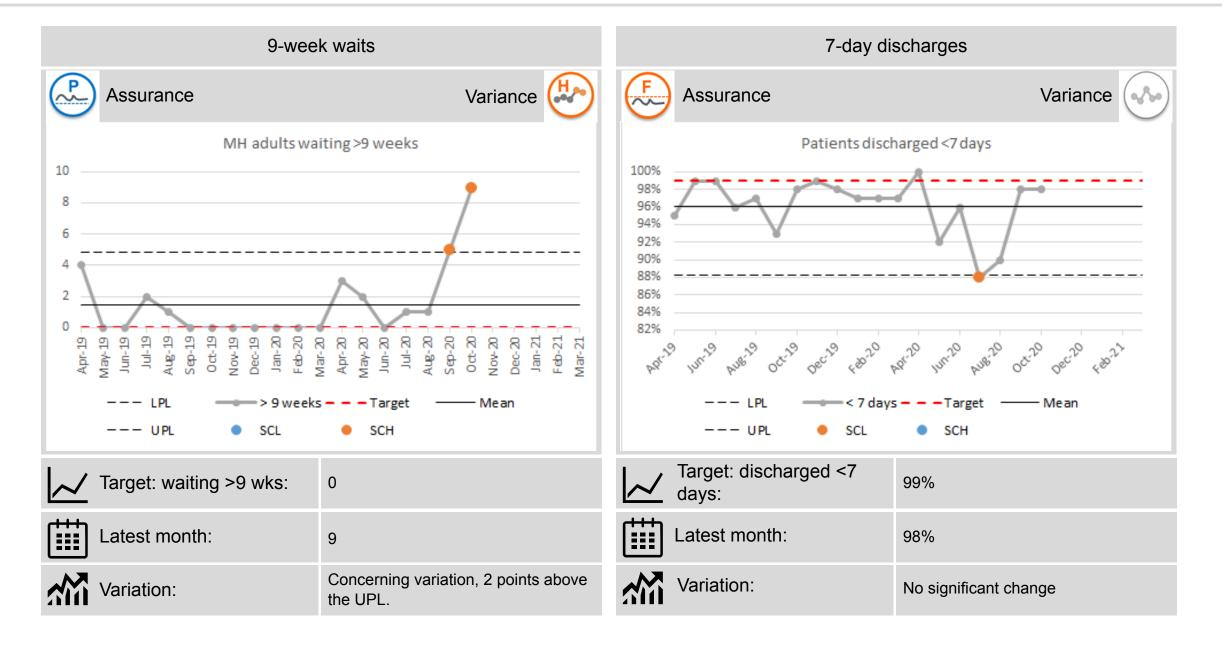
HSC Northern Health and Social Care Trust



Mental health and learning disability

Adult mental health services

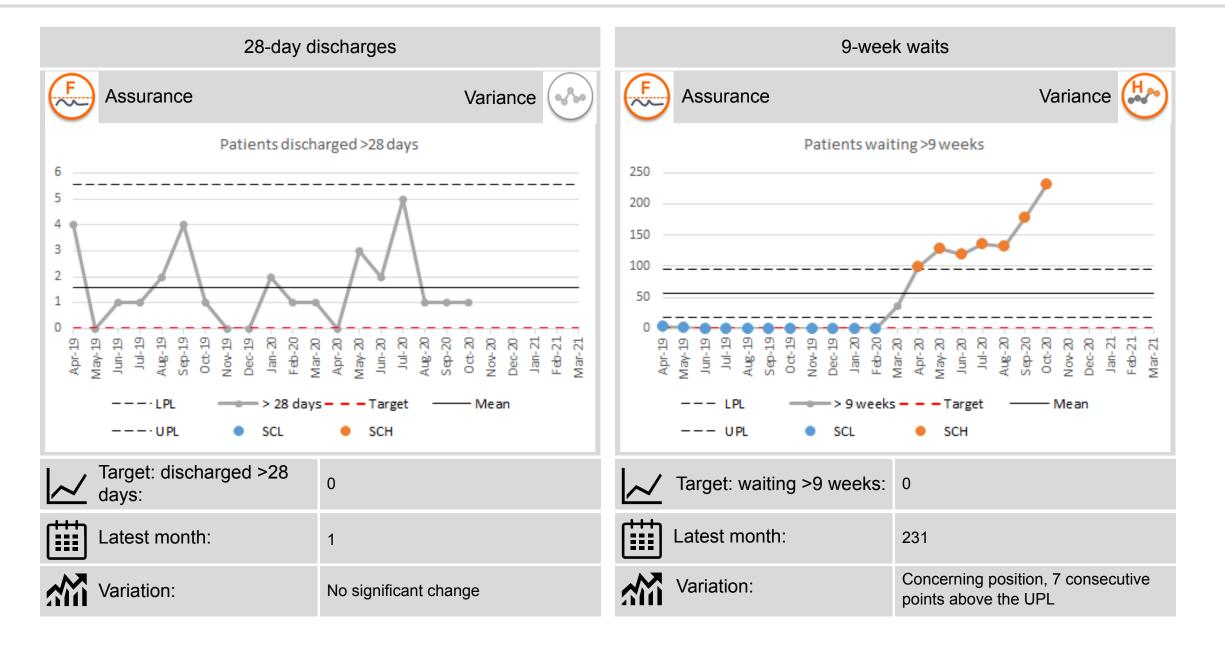




Mental health and learning disability Dementia

Adult mental health services

Northern Health HSC. and Social Care Trust



Mental health and learning disability Psychological therapies Learning disability



13-wee	k waits	7-day d	lischarges
Assurance	Variance	Assurance	Variance
Patients waitin	ng>13 weeks	Patients disc	charged >7 days
140 120 100 80 60 40 20			
0		Apr-19 May-19 Jun-19 Aug-19 Aug-19 Oct-19 Dec-19 Jan-20 Feb-20	Mar-20 Apr-20 Jun-20 Jul-20 Sep-20 Oct-20 Dec-20 Dec-21 Feb-21 Feb-21
UPL • SCL	SCH	LPL > 7 days N	lean — — — UPL 🔹 SCL 😐 SCH
Target: waiting >13 weeks:	0	Target: waiting <7 days:	99%
Latest month:	132	Latest month:	0
Variation:	No significant change	Variation:	No significant change

Mental health and learning disability

Learning disability

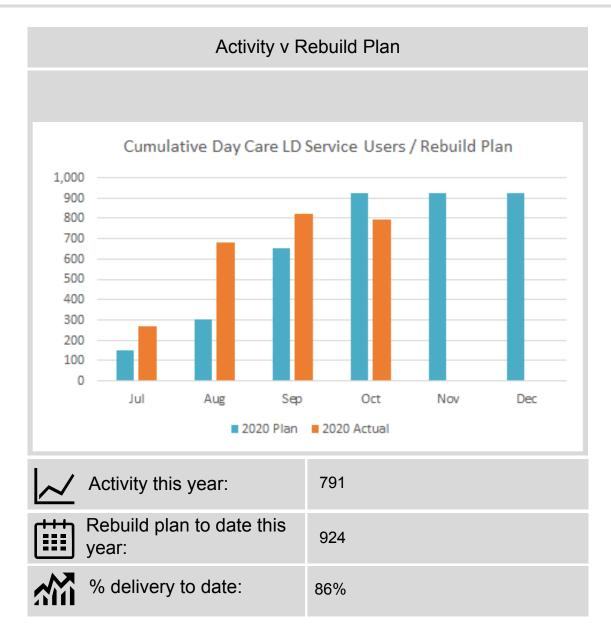




Mental health and learning disability

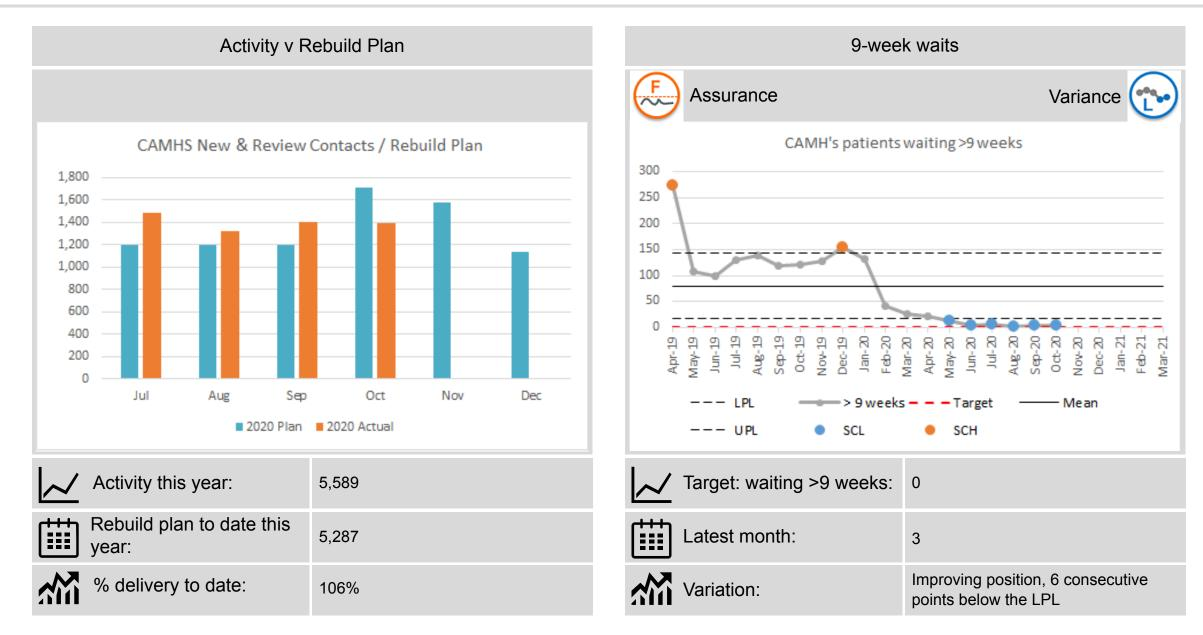
Learning disability - Day Care





Children's services CAMHS

HSC Northern Health and Social Care Trust



Children's services

Placement change

Adoption



85% with no pla	cement change	90% within 3	90% within 3 years				
	Sep 18		16/17	17/18	18/19		
% children in care for 12 months or longer with no placement change 82%		% children adopted from care within 3 years of last entering care	60%	40%	37%		
Information source – DoH Annual OC2 S October 2019.	urvey to Sept 18. Figures published 3 rd	Information source – DoH Annual AD1 to Marc October 2019	ch 19. Figure	s published :	3rd		
	0.50/	Target: % adopted < 3					
Target: % no placement change:	85%	Target: % adopted < 3 years:	6				
 Target: % no placement change: Latest: 	85%	years: 90%					

Community Services

Direct payments

Carers' assessments





Community Services

Short breaks

Day Care

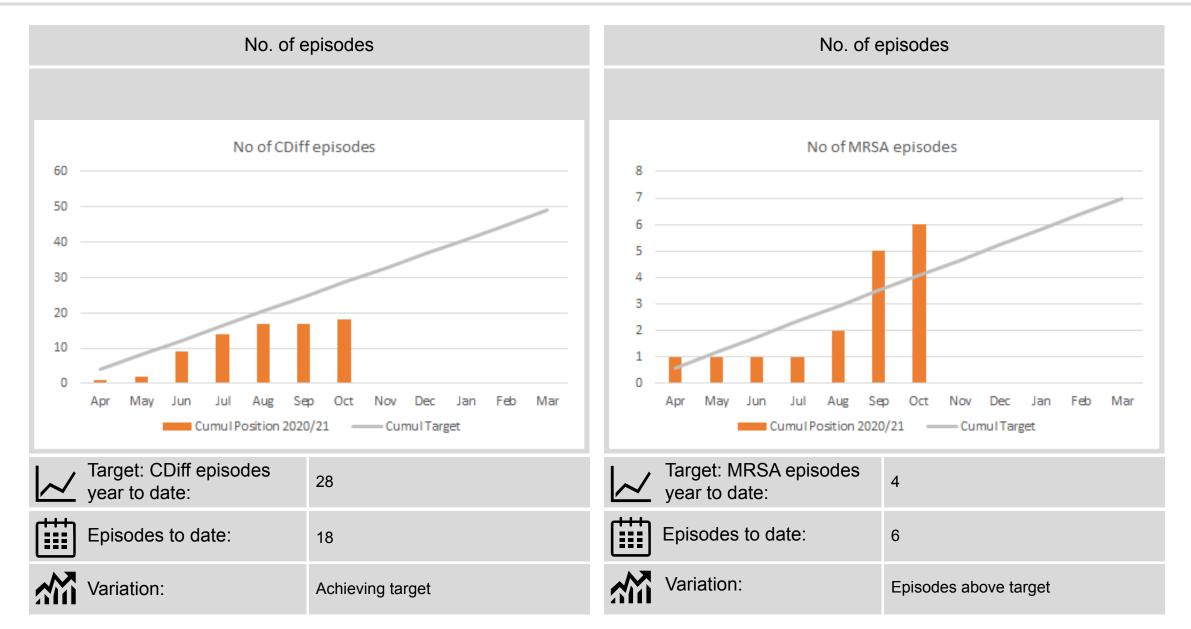
HSC Northern Health and Social Care Trust



HCAIs CDiff

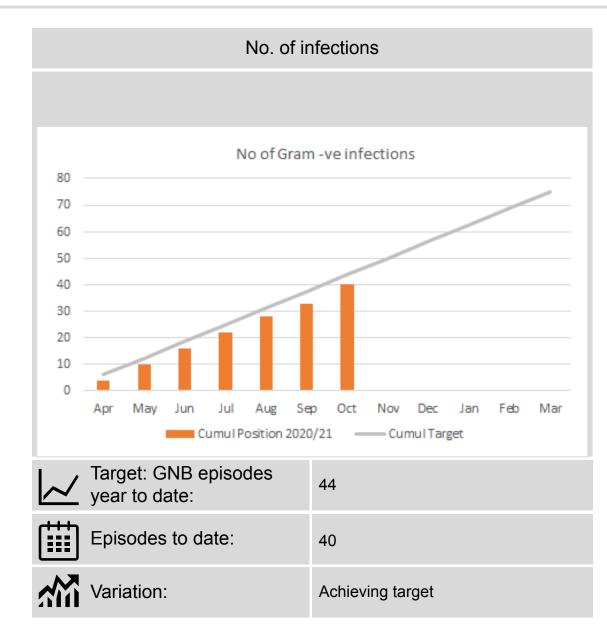


MRSA



HCAIs Gram -ve

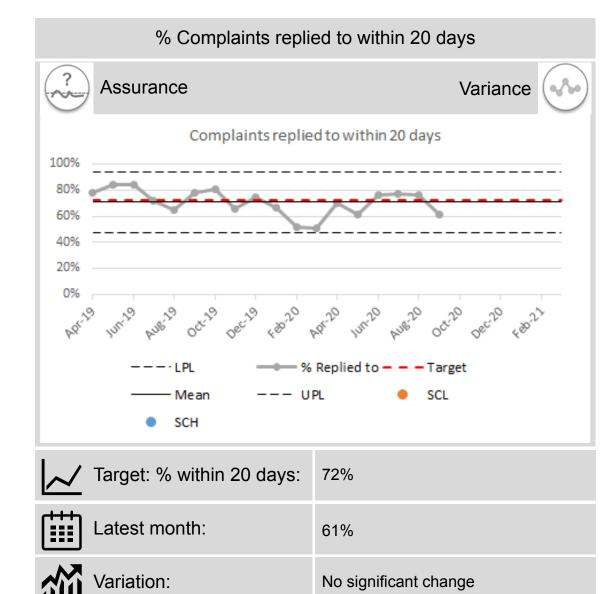




Service User Experience

Complaints





Workforce Absence



