

#### **TRUST BOARD PERFORMANCE REPORT 2021/22**

Prepared and issued by Performance and Information Services

7<sup>th</sup> October 2021



CONTENTS	<u>Page</u>		Page
Context	2	COMMUNITY SERVICES	
ACUTE SERVICES		Adult Mental Health Services	5
		Psychological Therapies	5
Cancer Care	2	Dementia Services	5
Elective	3	Allied Health Professionals	5
Endoscopy	3	Domiciliary Care	6
Diagnostics	4	Childrens Services	6
Unscheduled Care	4	Development of the Elective Framework	7
		Regional Position	8
		COVID-19 Key Data	9
		Rebuild Phase 5 Comparison	10-12



Context	Acute Services
The Phase 7 plan was been submitted on 15 <sup>th</sup> September 2021 this is an integrated Service Delivery and Resilience/Surge Plan in line with DoH/ HSCB requirements. Plans are due to be presented at RMB on the 29 <sup>th</sup>	Cancer Care
September 2021. As usual the plan includes projected activity, which covers the period October to December 2021. The ability to deliver the projected activity is dependent on the level of surge and winter pressures demand, as well as the workforce availability.	The number of red flag referrals received for all suspect cancer tumour sites during August 2021 was 7% higher when compared to August 2019. The increase in red flag referrals is particularly evident in lung [32%], urology [22%], gynae [15%] and skin [11%] suspect cancer tumour sites.
During August 2021 most service areas continued to incrementally increase their levels of service delivery in comparison to pre-pandemic levels. Some areas showed a reduction on the July 2021 postion due to impact of current Surge 4.	During August 2021, the number of patients seen/treated within the cancer pathways when compared to August 2019 was 76% for breast 14 day pathway, 96% for 31 day pathway and 101% for 62 day pathway.
In particular, COVID-19 has brought service challenges in the management of hospital services for outpatients, inpatients and daycases, primarily due to a reduction in the overall elective capacity. Reasons for the reduction are reduced staff availability, social distancing requirements, Infection Prevention Control precautions for AGP, redeployment of medical staff to COVID areas and redeployment of nursing staff to fill short term gaps in other services and support local and regional surge plans.	<b>14-Day Breast Pathway</b> 187 patients were seen in August 21, 89% within 14 days of referral and 20 patients waited over 14 days. The service is showing an improvement in performance, and from 1-26 September 21, 94% of patients had been seen within 14 days of referral. The service have undertaken additional clincs which contributed to the improving position.
As a consequence the waiting time for the first consultant outpatient appointment has increased as well as the number of patients on review lists who are exceeding their clinically indicated review times. Whilst there was a	<b>31 Day Pathway</b> During August 2021, of the 118 patients treated, 97% received their first definitive treatment within 31 days of a decision to treat and 4 patients waited over 31 days.
reduction in the referral rate from primary care early in pandemic, numbers of	62 day Pathway
referrals have grown, and across all specialties these are at 84% of pre- pandemic levels. In some specialties referrals have increased above this e.g. gastroenterology and breast, impacting on the ability to see and assess red	During August 2021, of the 65.5 treated, 52% received their first definitive treatment within 62 days of referral and 31.5 (36 patients) waited pver 62 days.
flag outpatients in a timely way, and therefore cancer access is now directly impacted. Inpatient Day Case capacity has been significantly impacted, and the total inpatient and day case waiting list has grown again this month, particularly in the numbers waiting more than 52 weeks.	The 62 day pathway continues to be challenged by the reduced outpatient capacity, and the limited access to surgery and endoscopy capacity at this time, as wel as the ongoing challenges with oncology resource and capacity for tracking.
Whilst available staff capacity is deployed to Unscheduled Care and COVID- 19 demand, the delivery of Elective services will continue to remain challenging. Disruption due to COVID-19 is likely to continue into winter and will impact on the Trust's service delivery plans during this period.	



Elective Care			Inpatients and Daycases
The Trust has approval to proceed with th submitted to the value of £12.5m. The orthopaedic Independent Sector plan has the outcome of a further funding bid subm the WLI projection since last months repor <b>WLI 2021/22</b> The Trust's WLI plan for 2021/22 (estimate	e element relating not been fully ap itted by HSCB, wh t.	to the regional proved pending	During August 2021, the Trust delivered 81% (50%IP and 90%DC) of the level of activity that was delivered during August 2019 indicating good progress to attaining the pre-pandemic level of delivery in DayCase services, and a continuing significant reduction in Inpatient elective activity. At the end of August 2021 the total inpatient & day case waiting list has grown to 22,843 patients, reflecting a 13% (2,567) increase from April 2020, and 56% of these patients are now waiting over 52 weeks compared to 36% at the end of April 2020.
	Allocation £000's	Activity	During August 2021, Phase 6 Service Delivery Plans, the Trust under-delivered against plan with 284 Inpatient treatments against a predicted 469 and over-delivered
In-House Plan	2000 3		against plan for Day Cases, with 1,735 delivered against a predicted 1,431. This is
New Outpatients	1,093	6,794	due to services being scaled back to respond to the Regional CCANI surge plan and
Review Outpatients	347	1,304	the increasing number of staff self-isolating.
Inpatients	447	186	
DayCase	125	548	Outpatients
Echoes	112	2,168	During August 2021, the Trust delivered 80% (71% New & 84% Review) of the level
Total In-House Delivery planned	2,124	11,000	of activity that was delivered during August 2019.
Independent Sector Plan			
NWIH Inpatients – General			As referrals have started to increase, the Trust received 84% of the consultant led
Surgery/Orthopaedics	1,266	185	referrals compared to August 2019, indicating a recovering picture of demand. During
NWIH DC – Oral Surgery / General			April – August 2021 red flag referrals continue to increase each month, there is a slight
Surgery /Orthopaedics / ENT	1,560	519	increase in urgent referrals and routine referrals remain lower than for this period in
Galway Clinic – Orthopaedics	1,635	130	2019.
Sports Injury Clinic Dublin –			
Orthopaedics	2,445	TBC	At the end of August 2021 the Outpatients waiting list has grown to 53,809, reflecting
Total Independent Sector Delivery			a 31% (12,629 patients) increase from April 2020. 49% of these patients are now
Plan	6,906	844	waiting over 52 weeks compared to 36% at the end of April 2020.
Other specialties			
Diagnostics (IH&IS)	1,624	20,755	During August 2021, the Trust fully achieved its delivery plan, delivering 4,067 new
Endoscopy	550	626	outpatients seen against a predicted 4,055 (100%), and 9,821 review outpatients were
AHPs/Psychological	<b>a a i</b>		delivered against a predicted 10,395 (84%). The underachievement in reviews lay
Therapies/Dementia	901	8,191	with a reduced level of virtual activity.
Total Other specialties Delivery Plan	3,075	29,572	
Overall Total	12,105	41,416	



Endoscopy	Unscheduled Care
During August 2021 the Trust delivered 643 endoscopies against a predicted 550, exceeding the plan in-month.	The number of patients attending ED at Altnagelvin and SWAH has decreased during August 21 compared to the previous month. The 4 hour and 12 hour performance remains challenging with both ED and wider hospital flow continuing to be affected by the maintenance of COVID-19 pathways in our hospitals, and a steady number of
The Trust delivered 97% of the level of activity that was delivered during August 2019. Predictions are based on an anticipated case mix, actual activity delivered during August 2021 consisted of more diagnostic procedures with a higher throughput.	COVID-19 patients in our hospitals to manage, alongside unscheduled demand for inpatient beds which was managed by the service within largely the same bed complement as in previous years in Altnagelvin hospital, and within fewer beds in SWAH.
Despite this, the total endoscopy waiting list has grown to 5,224 patients, reflecting a 39% increase from April 2020. 50% of these patients are now waiting over 52 weeks compared to 6% at the end of April 2020.	Altnagelvin Hospital: ED attendances decreased slightly by 2% on July 2021 attendances. 40% of patients were treated and admitted or discharged within 4 hours and 771 patients waited over 12 hours. The conversion of ED attendances to admission was 18% of the total patients are in ED, there was a minimal increase of 0.25% in Adult Upperbeduled
<b>Diagnostics</b> During August 2021, Phase 6 Service Delivery Plans, the Trust delivered	patients seen in ED, there was a minimal increase of 0.25% in Adult Unscheduled admissions and the overall average length of stay decreased by 0.38 days when compared to July 2021.
6,919 diagnostic imaging tests for 5 modalities against a predicted 7,121, underdelivering against a number of modalities. This service is delivering 90% of the activity that was delivered during August 2019.	87% of Complex Discharges were discharged within 48 hours, and 9 patients waited over 7 days.
The Trust also under-delivered against its plan for echos, with 563 Echos against a predicted 605 and is currently at 73% of the activity that was delivered during August 2019.	<b>South West Acute Hospital:</b> ED attendances decreased by 8% when compared to July 2021 attendances. 52% of patients were treated and admitted or discharged within 4 hours and 396 patients waited over 12 hours. The conversion of ED attendances to admission was 18% of the total patients seen in ED, there was a 8% decrease in Adult Unscheduled admissions and the overall average length of stay decreased by 0.94 days when compared to July 2021.
	73% of Complex Discharges were discharged within 48 hours and 7 waited over 7 days and the delay in complex discharge from SWAH continues to be very challenging, impacting the general availability of mediacl beds for unscheduled flow.



Community Services	Dementia Services
Adult Mental Health Service capacity continues to be impacted by workforce issues, and at the end of August 2021, access to this service area declined sharply, with 160 people now waiting more than 9 weeks, largely due to the underdelivery of the Phase 6 plan, and the mix of referrals being seen.	Access to this service has declined with 356 people waiting more than 9 weeks at the end of August 2021, a 6% increase compared to the previous month, with a continued level of new referrals received by this service. The level of urgent priority referrals received during August 2021 has increased to 22% compared to 6% in August 2019. Overall the total new referrals received during August 2021 reflects <b>109%</b> of the demand level in August 2019.
The level of emergency and/or urgent priority referrals received during August 2021 has increased to 44% (42% Urgent and 2% Emergency) compared to 38% (37% Urgent and 1% Emergency) in August 2019. Overall total new referrals received during August reflects <b>87%</b> of the level in August 2019. During August 2021, Phase 6 Service Delivery Plans, the Trust delivered 368	During August 2021, Phase 6 Service Delivery Plans, the Trust delivered its plan fully, with 44 new appointments against a predicted 42 <b>(105%)</b> , and 427 review appointments against a predicted 410 <b>(104%)</b> . Additional new and review appointments, approved within the Waiting List Initiative (WLI) plan, are due to commence at the end of September 2021.
new appointments against a predicted 424 (87%) and 3,865 review appointments against a predicted 4,050 (95%).	The Trust delivered <b>109%</b> (147% New and 106% Review) of the level of activity delivered during August 2019.
In overall terms this service is now seeing <b>96%</b> (80% New and 98% Review) of the level of patient activity which it saw in August 2019.	Allied Health Professional (AHP) Services
<b>Psychological Therapies</b> At the end of August 2021, there were 1,377 people waiting over 13 weeks for an assessment; a 4% increase from the previous month. Although the total number of referrals received reduced the level of urgent priority referrals has continued with 17 received during August (14%). The significnt challenges in this service have been escalated to the HSCB, however no significnt progress has as yet been made on developing revised service models at a regional level.	AHP specialities continue to be impacted by workforce issues, particularly sick leave. At the end of August 2021, access to this service has again deteriorated with the total number waiting over 13 weeks increasing sharply by 12% to 4,674. The total number of patients on the waiting list has only increased marginally (1%) at the end of August reflecting a reduction in referrals accepted during the month. Overall AHP new referrals accepted in August 2021 remain below pre-pandemic levels and reflects <b>85%</b> of new referrals accepted in August 2019, however, Occupational Therapy <b>(122%)</b> are experiencing higher levels of new demand in August 2021.
During August 2021, Phase 6 Service Delivery Plans, the Service under- delivered, with 110 new appointments against a predicted 185 (59%) and 950 review outpatients against a predicted 1,120 (85%), primarily due to continuing workforce issues. The Service is operating broadly at pre- pandemic levels at 103% (92% New and 104% Review) of the level of activity delivered during August 2019, and remains impacted by workforce challenges with a number of vacant positions; recruitment is progressing.	During August 2021, Phase 6 Service Delivery Plans, the Trust under-delivered against its plan, with 2,802 new appointments against a predicted 3,126 (90%) and 11,703 review appointments against a predicted 13,229 (88%). The Trust is delivering 89% (86% New and 89% Review) of the level of activity delivered during August 2019.



<ul> <li>Domiciliary Care During August 2021, Phase 6 Service Delivery Plans the Trust delivered: 33,860 Statutory hours against a predicted 34,325 (99%) and 116,364 Independent hours against a predicted 132,000 (88%). The impact of COVID and non-COVID absence is presenting increasing challenges to Independent Domiciliary Care providers across the Trust. The Trust Homecare/Brokerage service continue to work with providers and service managers to minimise any associated service disruption. The Trust remains largely at the pre-pandemic activity levels with 101% of the Statutory Hours delivered and 98% of the Independent Hours delivered during August 2019. </li> <li>Child &amp; Adolescent Mental Health Service</li> <li>Staffing within this service remains at critical levels due to a combination of staff self-isolating and high levels of staff sickness absence. At the end of August 2021, access to this service area has again deteriorated with 375 children/young people now waiting more than 9 weeks to be seen. Although the overall total of referrals received during August 2021 remained static, 42% of these referrals were emergency and/or urgent priority (31% Urgent and 11% Emergency). New referrals received during August 2021 reflects 113% of the level of demand in August 2019. During August 2021, Phase 6 Service Delivery Plans, the Trust delivered 65 new appointments against a predicted 63 (103%) and 453 review appointments against a predicted 63 (103%) and 453 review appointments against a predicted 63 (125% New &amp; 81% Review) of the level of activity delivered during August 2019.</li></ul>	<ul> <li>where recruitment is progressing. During August 2021, Phase 6 Service Delivery Plans the Trust under-delivered against its plan, with 75 new appointments against a predicted 90 (83%) and 205 review appointments against a predicted 280 (73%). Overall the Trust delivered 97% of the level of new and review activity that was delivered during August 2019.</li> <li>Childrens Autism Service         <ul> <li>Access to a Diagnostic Assessment at the end of August 2021 has deteroriated with 1,023 children/young people now waiting more than 13 weeks. The total number waiting has increased a further 3% during the month as the service continues to experience a growth in new demand. New Diagnostic referrals received in August 2021 reflect 116% of those received in August 2019.</li> <li>During August 2021, Phase 6 Service Delivery Plans the service over-delivered against its plan, with 24 New Diagnostic appointments against a predicted 15 (160%) and delivered 200% of the level of assessment activity that was delivered during August 2019. The additional assessments undertaken during August 2021 was achieved with input from the Independent Sector.</li> </ul> </li></ul>
---	---



#### **Elective Care Framework**

The Department of Health continues to lead the work to prepare for delivery of the elective framework. A primary area of focus is currently is the prioritisation of elective surgical capacity with independent sector providers through a regional group which includes senior clinicians and managers from each Trust. Surge planning is also taking into consideration how time-critical surgery can be maintained across the region, particularly where that requires access to ICU beds.

The movement towards elective surgery "hubs" which enable green pathways for patients requiring surgery continues to be a key ambition within the plan, and recent announcments have referred to the potential for Musgrave Park hospital and Omagh hospital to be well placed as elective hubs. This is highly dependent on the ability to attract additional workforce to deliver additional capacity, and a workforce appeal will be progressed for this.

The Trust has continued as part of its Waiting List Initiative to plan for regional orthopaedics activity to be delivered by an Independent Provider in the South West Acute Hospital. Preparations are well advanced and it is likely that contracts can be signed in the coming weeks, subject to the required approvals.

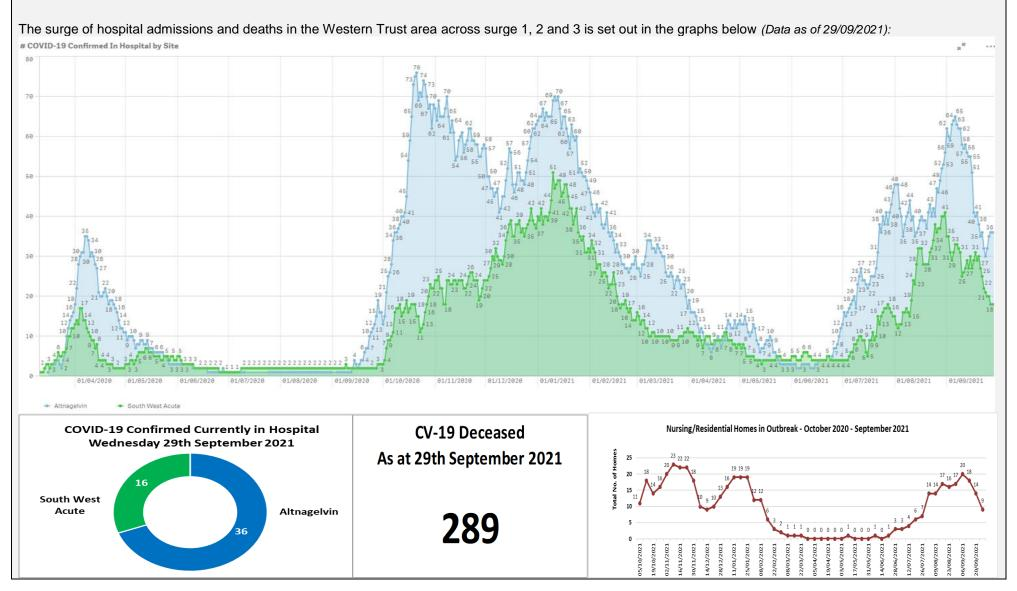


#### Regional Information on Trust Performance – July 2021

				Trust			Regional	
S	Service Area	Belfast	Ifast Northern South Eastern		Southern Western		Position	
Emorgonov Doportmont	% seen within 4 hours	50%	59%	63%	56%	53%	56%	
Emergency Department	(number waited >12 hours)	(1,577)	(1,210)	(1,086)	(1,512)	(1,127)	(6,512)	
Outpatients	% waiting <9 weeks	18%	17%	16%	16%	18%	17%	
Outpatients	(number waiting >9 weeks)	(88,477)	(48,180)	(67,611)	(51,684)	(43,206)	(299,158)	
Inpatient /	% waiting <13 weeks	15%	20%	28%	16%	20%	18%	
Day Case	(number waiting >13 weeks)	(37,060)	(11,077)	(8,318)	(17,152)	(18,308)	(91,915)	
Diamagina	% waiting <9 weeks	44%	63%	67%	33%	71%	51%	
Diagnostics	(number waiting >9 weeks)	(16,855)	(8,389)	(5,524)	(21,983)	(3,473)	(56,224)	
Cancer 14 days	% Urgent breast cancer referrals seen within 14 days	100%	100%	55%	31%	100%	77%	
Cancer 31 days	% patients diagnosed beginning treatment within 31 days	91%	81%	97%	86%	98%	92%	
Cancer 62 days	% patients with urgent referral beginning treatment within 62 days	53%	48%	46%	55%	63%	54%	
Child and Adolescent Mental Health Services	Number waiting >9 weeks	201	164		48	295	708	
Adult Mental Health Services	Number waiting >9 weeks	276	3	29	1,003	122	1,433	
Dementia Services	Number waiting >9 weeks	18	301	887	223	335	1,764	
Psychological Therapy Services	Number waiting >13 weeks	1,180	173	1,068	287	1,323	4,031	
Allied Health Professionals	Number waiting >13 weeks	8,917	8,048	2,749	11,092	4,159	34,965	



#### COVID-19 Key data





				Aug	gust 2021		PHASE 6 Cumulative Position July - August 2021				
			August 2019 Activity / Performance	August 2021 Predictions	Actual Activity Delivered August 2021	% Activity Delivered during August 2021 in comparison to August 2019	July - August 2019 Activity / Performance	July - August 2021 Predictions	Actual Activity Delivered / Performance July - August 2021	% Activity Delivered during April - May 2021 in comparison to July - August 2019	
		Face to Face	5,013	2,918	2,902	68%	10,502	5,789	5,901	-	
	New	Virtual	7	525	532	0870	21	1,057	983	-	
	New	Additional Activity	689	612	633	92%	1,546	1,337	1,360		
		Total	5,709	4,055	4,067	71%	12,069	8,183	8,244	68%	
OUTPATIENTS		Face to Face	9,441	5,251	5,341	82%	20,007	10,453	10,727	-	
	Review	Virtual	90	2,848	2,474	0270	154	5,704	4,725	-	
	Review	Additional Activity	2,187	2,296	2,006	92%	4,387	4,664	3,686		
		Total	11,718	10,395	9,821	84%	24,548	20,821	19,138	78%	
	Overa	all Totals	17,427	14,450	13,888	80%	36,617	29,004	27,382	75%	
		Original Activity	460	369	200	43%	988	701	431	44%	
	Inpatients	Other Activity	111	100	84	76%	249	217	160	64%	
		Total	571	469	284	50%	1,237	918	591	48%	
INPATIENTS and		Original Activity	1,202	803	1,222	102%	2,521	1,494	2,378	94%	
DAY CASES	Daycases	Other Activity	722	628	513	71%	1,522	1,295	1,180	78%	
		Total	1,924	1,431	1,735	90%	4,043	2,789	3,558	88%	
	Т	otals	2,495	1,900	2,019	81%	5,280	3,707	4,149	79%	
	Endoscop	oy (4 scopes)	666	550	643	97%	1,503	1,050	1,188	79%	
		% performance	100%	55%	89.3%		100%	55%	95%		
	14 day Breast	Number of Patients	247		187	76%	491		432	88%	
		% performance	98%	95%	97%		99%	95%	97%		
CANCER SERVICES	31 day Pathway	Number of Patients	123		118	96%	279		233	84%	
Γ	C2 day Dathyray	% performance	62%	55%	52%		62%	55%	59%		
	62 day Pathway	Number of Patients	65.0		65.5	101%	135.5		136.5	101%	
	1	MRI	1,271	1,240	1,190	94%	2,601	2,460	2,405	92%	
	Card	iac MRI	26	26	23	88%	52	52	45	87%	
		СТ	2,681	2,685	2,840	106%	5,479	5,365	5,585	102%	
DIAGNOSTICS		diac CT	74	70	60	81%	147	140	118	80%	
_		ric Ultrasound	3,616	3,100	2,806	78%	7,357	6,200	5,872	80%	
-		NG Totals CHO	<b>7,668</b>	<b>7,121</b> 605	<b>6,919</b> 563	<b>90%</b> 73%	<b>15,636</b> 1,650	<b>14,217</b> 1,210	<b>14,025</b> 1,097	<b>90%</b> 66%	
-		STIC Totals	8,443	7,726	7,482	89%	17,286	15,427	15,122	87%	



				Au	gust 2021		PHASE 6 C	Cumulative Pos	sition July - A	ugust 2021
	1			August 2021 Predictions	Actual Activity Delivered August 2021	% Activity Delivered during August 2021 in comparison to August 2019	July - August 2019 Activity / Performance	July - August 2021 Predictions	Actual Activity Delivered / Performance July - August 2021	% Activity Delivered during April - May 2021 in comparison to July - August 2019
	Physiotherapy	New	1,488	1,375	1,142	77%	3,135	2,750	2,377	76%
	Filyslotherapy	Review	3,774	3,875	3,581	95%	8,107	7,750	7,129	88%
	т	otals	5,262	5,250	4,723	90%	11,242	10,500	9,506	85%
	Occupational	New	747	676	689	92%	1,669	1,351	1,353	81%
	Therapy	Review	2,715	2,795	2,208	81%	5,091	5,590	4,168	82%
	т	otals	3,462	3,471	2,897	84%	6,760	6,941	5,521	82%
	Dietetics	New	311	470	364	117%	621	940	726	117%
	2.0101.00	Review	1,048	1,300	1,112	106%	2,227	2,600	2,259	101%
ALLIED HEALTH	т	otals	1,359	1,770	1,476	109%	2,848	3,540	2,985	105%
PROFESSIONALS Elective /Scheduled	Orthoptics	New	223	82	114	51%	456	230	250	55%
Contacts		Review	643	483	431	67%	1,270	1,153	1,002	79%
		otals	866	565	545	63%	1,726	1,383	1,252	73%
	Speech & Language	New	216	183	281	130%	519	440	548	106%
	Therapy	Review	1,737	1,476	1,662	96%	3,799	3,228	3,500	92%
	Totals		1,953	1,659	1,943	99%	4,318	3,668	4,048	94%
	Podiatry	New	260	340	212	82%	608	680	414	68%
		Review	3,178	3,300	2,709	85%	6,659	6,600	5,168	78%
	т	otals	3,438	3,640	2,921	85%	7,267	7,280	5,582	77%
	AHP New &	Review Totals	16,340	16,355	14,505	89%	34,161	33,312	28,894	85%
	Adult Mental Health	New	459	424	368	80%	1,029	853	721	70%
	(Non Inpatient)	Review	3,939	4,050	3,865	98%	8,658	8,120	7,806	90%
	САМНЯ	New	52	63	65	125%	119	136	119	100%
	CAMINS	Review	556	630	453	81%	1,108	1,356	942	85%
	Psychological	New	120	185	110	92%	230	371	226	98%
	Therapies	Review	911	1,120	950	104%	1,820	2,246	2,162	119%
MENTAL HEALTH Contacts	Domontio	New	30	42	44	147%	76	88	72	95%
·	Dementia	Review	401	410	427	106%	907	810	933	103%
		New Diagnostic	12	15	24	200%	27	30	40	148%
	Autism Children's	New Intervention	20	45	47	235%	55	81	79	144%
		New Diagnostic	2	2	2	100%	13	4	7	54%
	Autism Adults New Intervention		5	3	3	60%	7	6	7	100%
	т	otals	6,507	6,989	6,358	98%	14,049	14,101	13,114	93%



		Au	gust 2021		PHASE 6 C	Cumulative Pos	sition July - A	ugust 2021			
			August 2019 Activity / Performance	August 2021 Predictions	Actual Activity Delivered August 2021	% Activity Delivered during August 2021 in comparison to August 2019	July - August 2019 Activity / Performance	July - August 2021 Predictions	Actual Activity Delivered / Performance July - August 2021	% Activity Delivered during April - May 2021 in comparison to July - August 2019	
DAY CARE AND DAY OPPORTUNITIES	Day Care	Number of Attendances	11,278	6,367	6,578	58%	22,263	12,651	13,811	62%	
		New	295	350	300	102%	658	700	602	91%	
MATERNITY/ OBSTETRICS	OUTPATIENTS	OUTPATIENTS	Review	1,095	1,110	1,164	106%	2,342	2,220	2,392	102%
		Totals	1,390	1,460	1,464	105%	3,000	2,920	2,994	100%	
		Hours Delivered (Stat)	33,641	34,325	33,860	101%	66,595	68,650	67,390	101%	
ADULT SOCIAL CARE	Domiciliary Care	Hours Delivered (Ind)	118,961	132,000	116,364	98%	237,226	264,000	225,610	95%	
COMMUNITY	District Nursing	Contacts	14,352	18,500	19,149	133%	30,470	37,000	38,079	125%	
NURSING	Health Visiting	Contacts	4,751	8,200	7,526	158%	10,064	16,400	15,664	156%	
		New	84	90	75	89%	153	188	148	97%	
Community F	<b>Community Paediatrics</b>		206	280	205	100%	373	590	424	114%	
		Total	290	370	280	97%	526	778	572	109%	
		New	237	191	156	66%	479	382	290	61%	
Communit	y Dental	Review	861	750	707	82%	1,753	1,500	1,358	77%	
		Total	1,098	941	863	79%	2,232	1,882	1,648	74%	

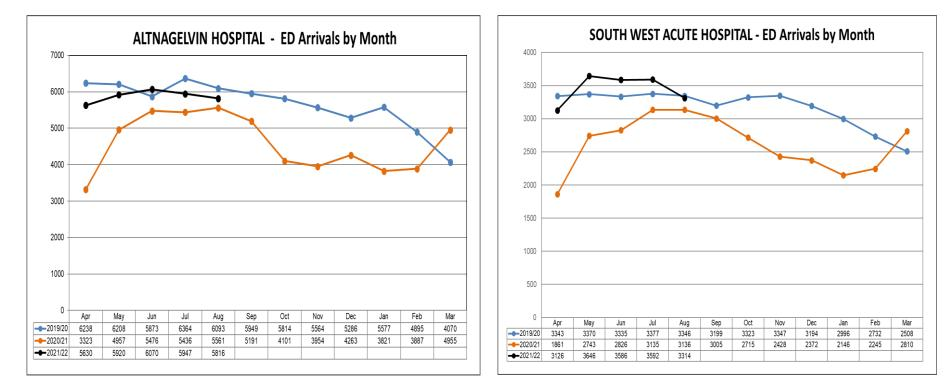


## **Unscheduled Care**

	Altnagelvin Hospital								Altnagelvin Hospital South West Acute Hospital									
	Eme	ergency [	Departme	nt		Inpatie	nts - Adults			Eme	ergency [	Departme	nt		Inpatie	nts - Adults		
						Non El	Complex [	Discharges	Manáh					N	Non El	Complex I	Discharges	
Month	Attends (Arrivals)	% 4hr	No >12 hours	Longest Wait	Non Elective Adms	Avg Length of	Number of Complex Discharges	Discharged	Month	Attends (Arrivals)	% 4hr	No >12 hours	Longest Wait	Non Elective Adms	Avg Length of Spell	Number of Complex Discharges	Discharged	
Aug 20	5,561	52%	502	37.8 hrs	1,120	6.57	234	90%	Aug 20	3,136	65%	227	60.8 hrs	560	8.06	111	82%	
Aug 21	5,816	40%	771	50.9 hrs	1,189	6.69	211	87%	Aug 21	3,314	52%	396	97.8 hrs	537	8.50	44	73%	
Variance	255 5%	-12%	269		69 6%	0.12	-23	-3%	Variance	178 6%	-13%	169		-23 -4%	0.44	-67	-9%	



#### **Unscheduled Care**



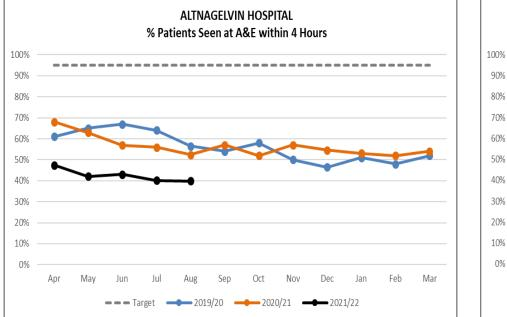
ED Arrivals August 2021:	5,816
Previous month July 2021:	5,947
% change on previous month:	2% decrease

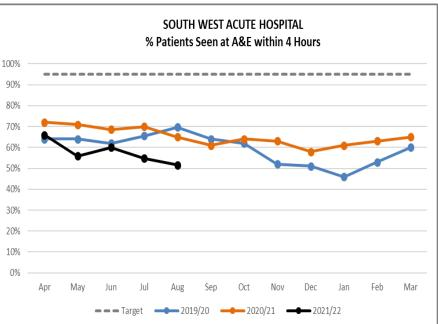
ED Arrivals August 2021:	3,314
Previous month July 2021:	3,592
% change on previous month:	8% decrease



## **Unscheduled Care**

#### %4 hour performance





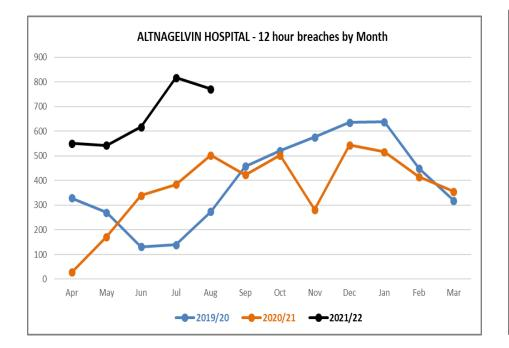
Target: Waiting <4 hours:	95%
% within 4 hours August 2021:	40%
Previous month July 2021:	40%
% change on previous month:	no change

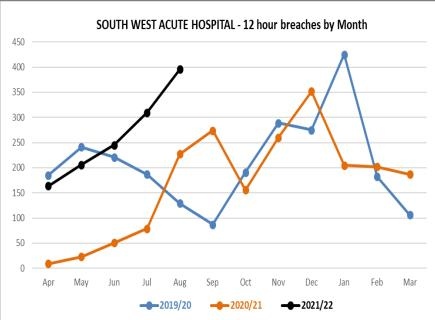
Target: Waiting <4 hours:	95%
% within 4 hours August 2021:	52%
Previous month July 2021:	55%
% change on previous month:	3% decrease



# **Unscheduled Care**

#### 12 hour performance





Target waiting >12 hours:	0
Waiting >12 hours August 2021:	771
Previous month July 2021:	817
Change on previous month:	46 decrease

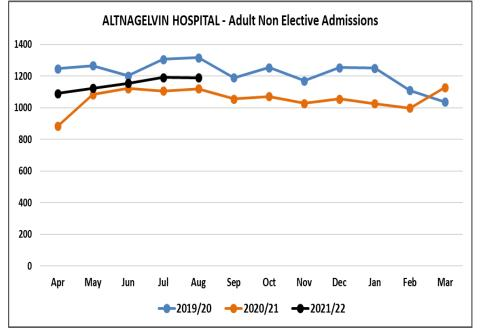
Target waiting >12 hours:	0
Waiting >12 hours August 2021:	396
Previous month July 2021:	310
Change on previous month:	86 increase



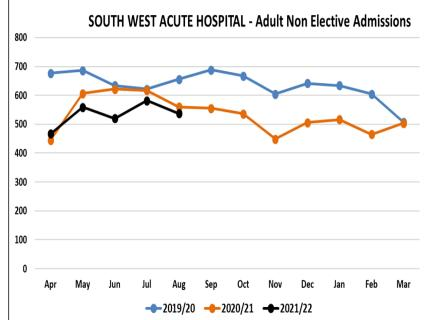
## **Unscheduled Care**

## August 2021

**Adult Non Elective Admissions** 



Admissions August 2021:	1,189
Previous month July 2021:	1,192
% change on previous month:	0.3% decrease

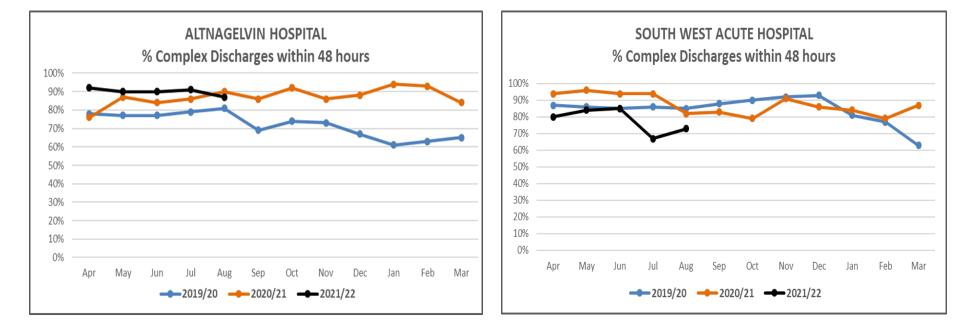


Admissions August 2021:	537
Previous month July 2021:	582
% change on previous month:	8% decrease



## **Unscheduled Care**

#### **Complex Discharges % within 48 Hours**



Target Discharges <48 hours:	90%
Complex Discharges <48 hours August 20	21: 87%
Previous month July 2021:	91%
Change from previous month:	4% decrease

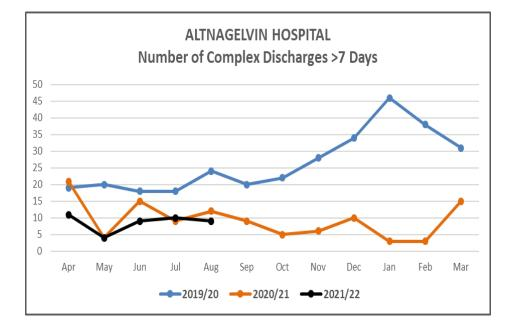
Target Discharges <48 hours:	90%	
Complex Discharges <48 hours August 202	21: 73%	
Previous month July 2021:	67%	
Change from previous month:	6% increase	

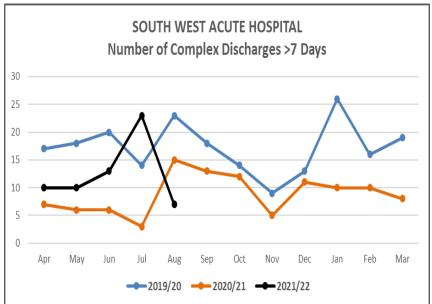


## **Unscheduled** Care

## August 2021

**Complex Discharges >7 Days** 





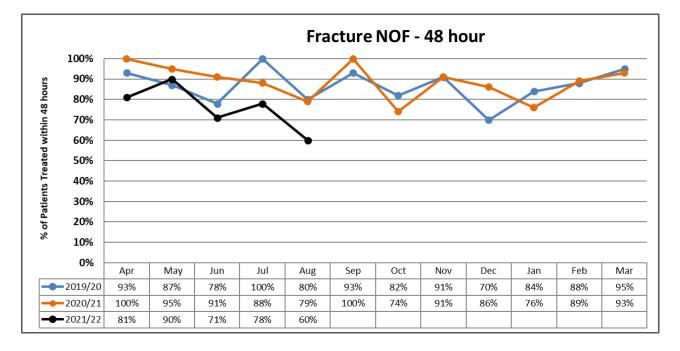
Target Discharges >7 days:	0
Complex Discharges >7 days August 2021:	9
Previous month July 2021:	10
Change from previous month:	1 decrease

Target Discharges >7 days:	0
Complex Discharges >7 days August 2021:	7
Previous month July 2021:	23
Change from previous month:	16 decrease



#### **Unscheduled Care**

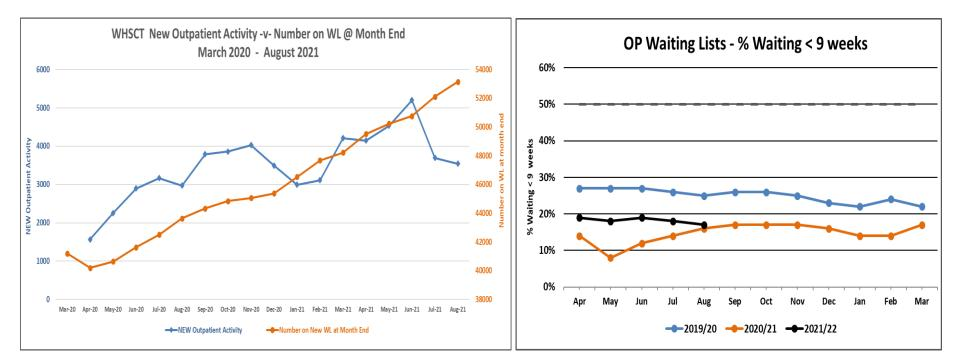
#### Fracture



Target % <48 hours:	95%
% operated on <48 hours August 2021:	60%
Previous month July 2021:	78%
Change from previous month:	18% decrease



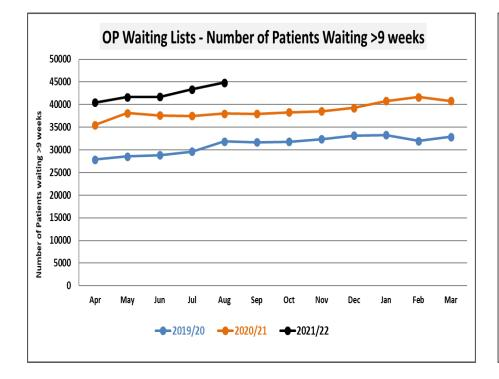
## **Elective Care**



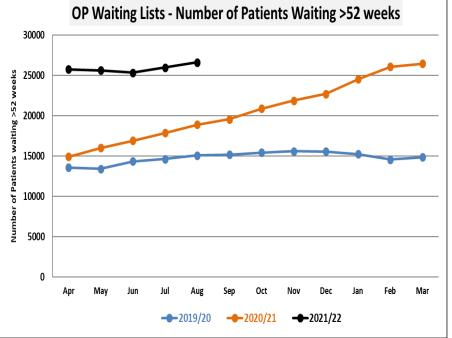
Target % waiting <9 weeks:	50%
Position at August 2021:	17%
Position at July 2021:	18%
Change from previous month:	1% decrease



# **Elective Care**



Target:	Waiting >9 weeks
Position at August 2021:	44,863
Position at July 2021:	43,355
% Change from previous month:	3% increase
August 2020:	38,009

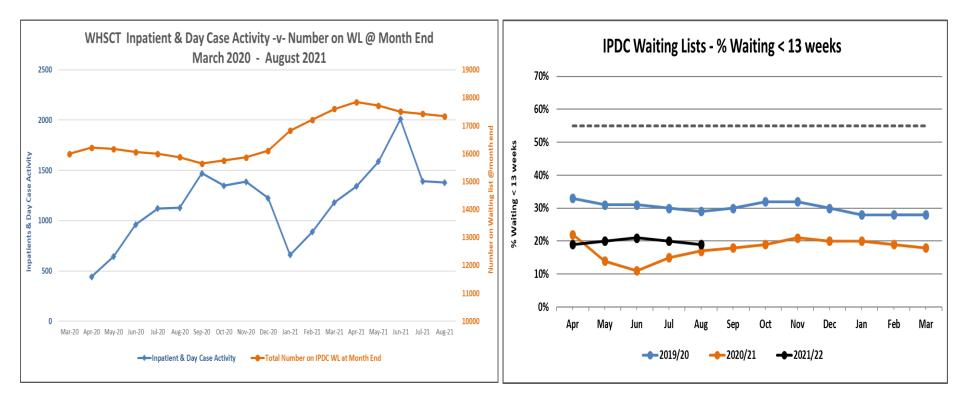


Target:	Waiting >52 weeks
Position at August 2021:	26,615
Position at July 2021:	25,971
% Change from previous month:	2% increase
August 2020:	18,906



#### **Elective Care**

**Inpatients and Day Cases** 

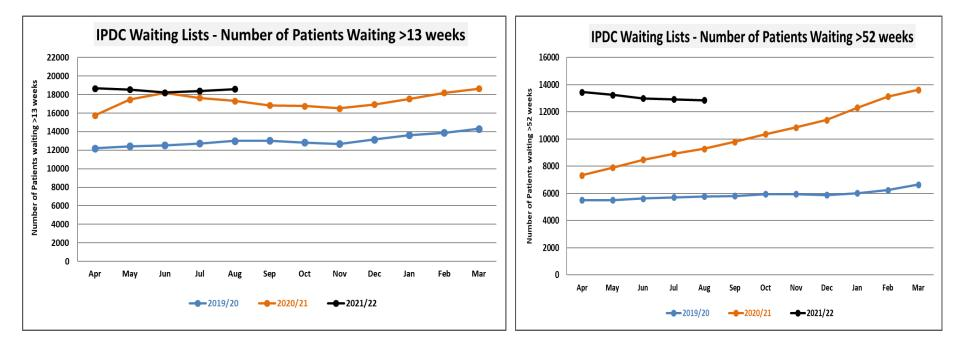


Target % waiting <13 weeks:	55%
Position at August 2021:	19%
Position at July 2021:	20%
% Change from previous month:	1% decrease



## **Elective Care**

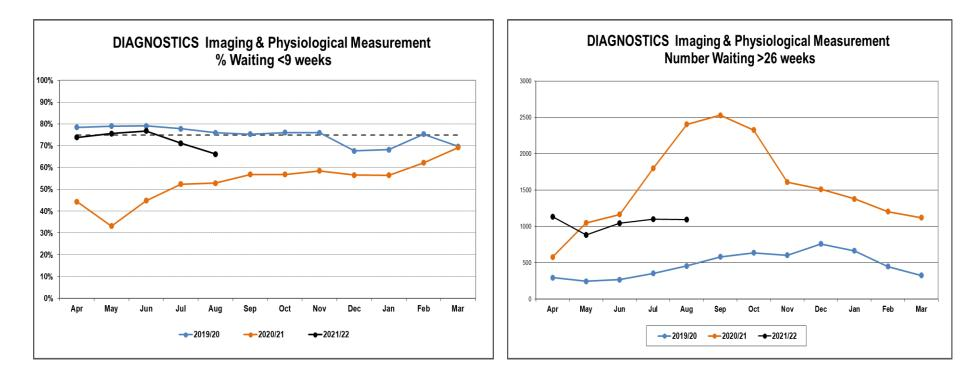
**Inpatients and Day Cases** 



Target: Position at August 2021: Position at July 2021: % Change from previous month:		Target: Position at August 2021: Position at July 2021: % Change from previous month:	
August 2020:	17,322	August 2020:	9,294



#### Diagnostics

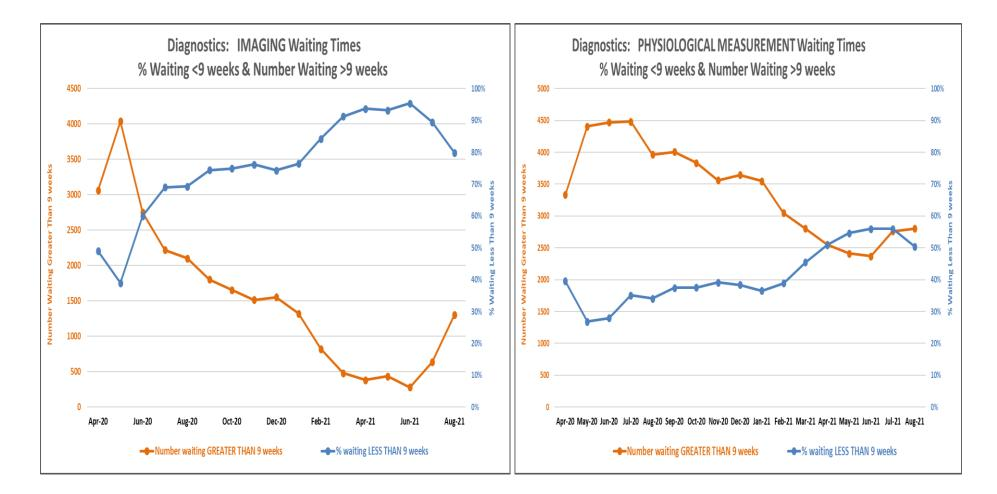


Target % waiting <9 weeks:	75%
Position at August 2021:	66%
Position at July 2021:	71%
Change from previous month:	5% decrease

Target waiting >26 weeks:	0
Position at August 2021:	1,093
Position at July 2021:	1,100
Change from previous month:	7 decrease



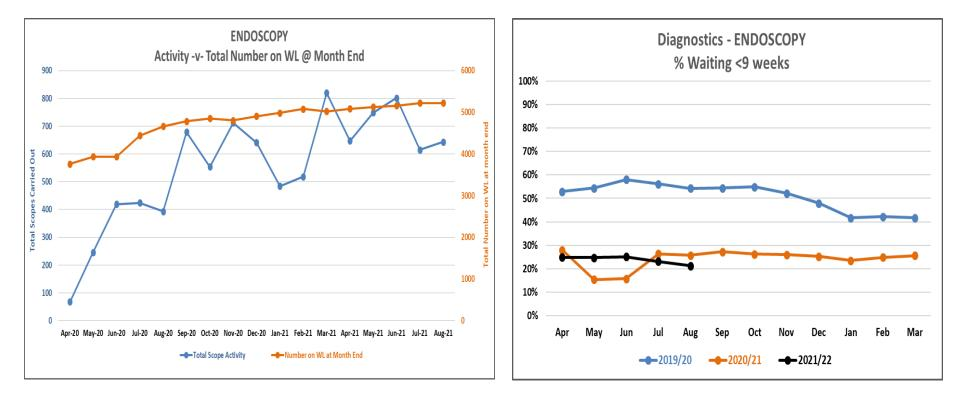
#### Diagnostics





### Diagnostics

Endoscopy

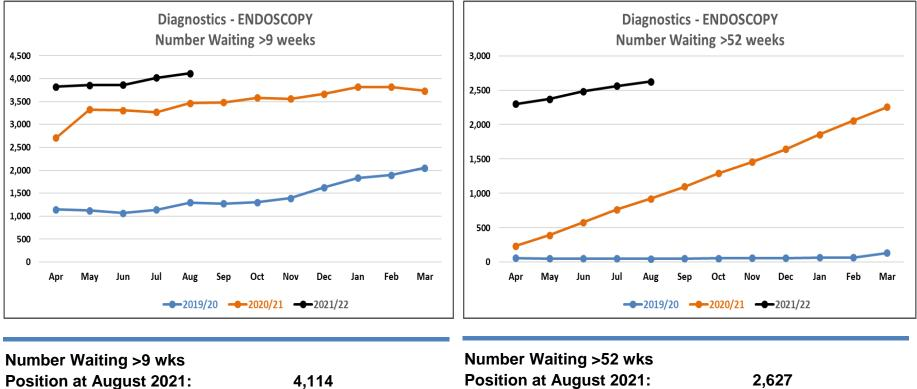


% waiting <9 weeks:</td>Position at August 2021:Position at July 2021:23%Change from previous month:2% decrease



## Diagnostics

Endoscopy



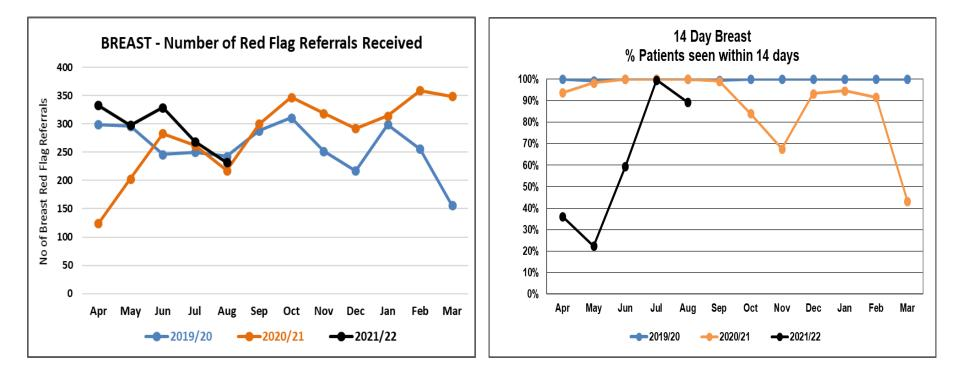
Position at July 2021:	4,017	Position at
Change from previous month:	97 increase	Change from

mber waiting >52 wks	
sition at August 2021:	2,627
sition at July 2021:	2,563
ange from previous month:	64 increase



## **Cancer Care**

14 Day - Breast



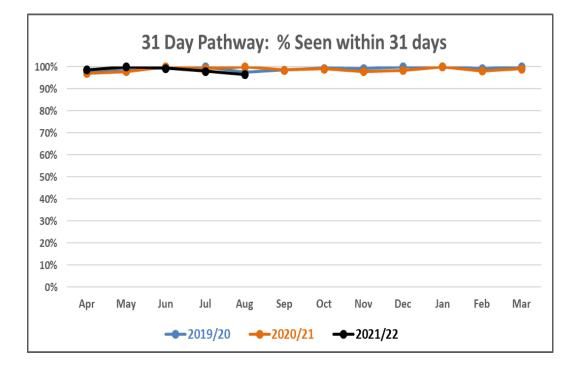
BREAST Red Flag Referrals	
Number received during August 2021:	232
Previous month July 2021:	269
Change from previous month:	37 reduction
August 2019:	243

Target % within 14 days:	100%
% within 14 days August 2021:	89%
Previous month July 2021:	99.6%
Change from previous month:	10% decrease



#### **Cancer Care**

**31 Day Pathway** 

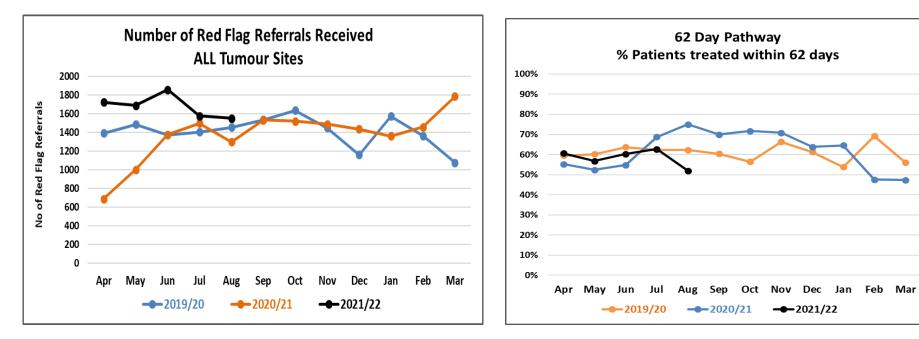


Target % within 31 days:	98%
% within 31 days August 2021:	97%
Previous month July 2021:	98%
Change from previous month:	1% decrease



#### **Cancer Care**

62 Day Pathway



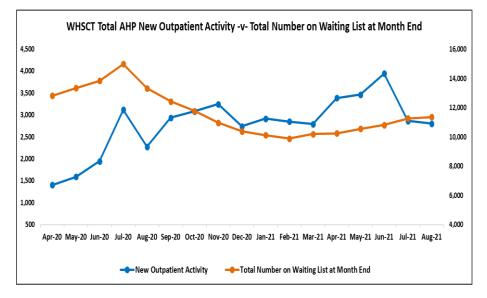
Red Flag Referrals – ALL Tumour Sites	
Number received during August 2021:	1,553
Previous month July 2021:	1,576
Change from previous month:	23 decrease
August 2019:	1,456

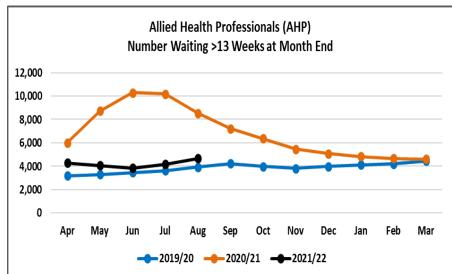
Target % within 62 days:	95%
% within 62 days August 2021:	52%
Previous month July 2021:	63%
Change from previous month:	11% decrease



## **Allied Health Professionals - Summary**

#### August 2021





Target:	Waiting >: 13 weeks
Position at August 21:	4,674
Previous Month July 21:	4,159
% change on previous month:	12% increase
August 2020:	8,519



# **Allied Health Professionals - Summary**

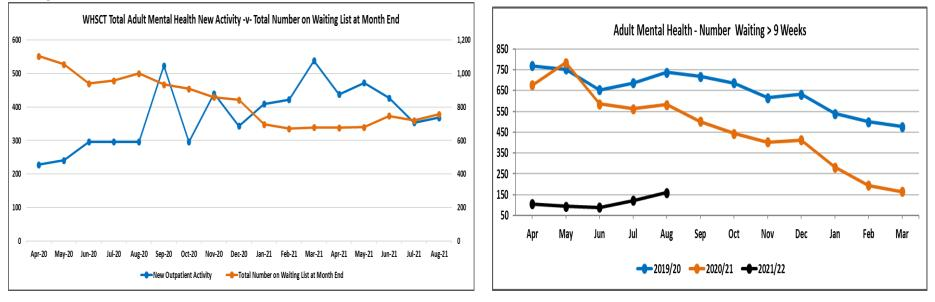
## August 2021

	2021/22			
AHP Profession	Jul-21	Aug-21	% change from previous month	Aug-20
Total Number on Waiting List at Month End	11,260	11,364	1% increase	13,334
Total Number Waiting >13 Weeks at Month End				
Dietetics	628	720	15% increase	688
Occupational Therapy	2,490	2,598	4% increase	2,088
Orthoptics	561	706	26% increase	563
Physiotherapy	97	145	49% increase	3,020
Podiatry	194	330	70% increase	1,603
Speech and Language Therapy	189	175	7% decrease	557
Total	4,159	4,674	12% increase	8,519

## **Mental Health Services**

### August 2021

#### **Adult Mental Health Service**

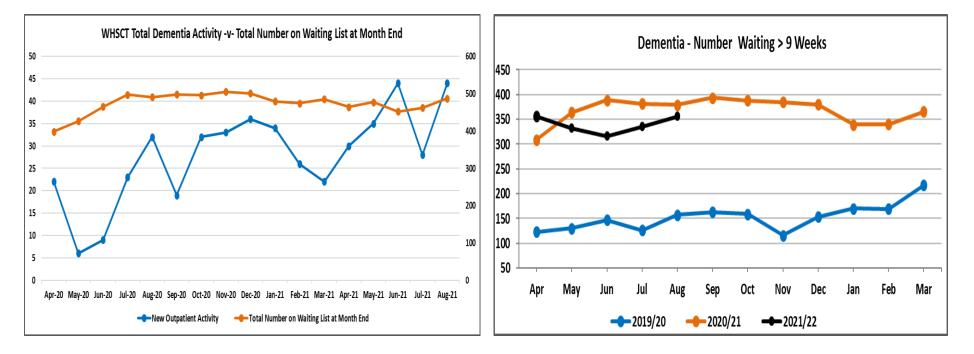


Target:	Waiting >: 9 weeks
Position at August 21:	160
Previous Month July 21:	122
% change on previous month:	31% increase
August 2020:	583



## **Mental Health Services**

Dementia Service Outpatients

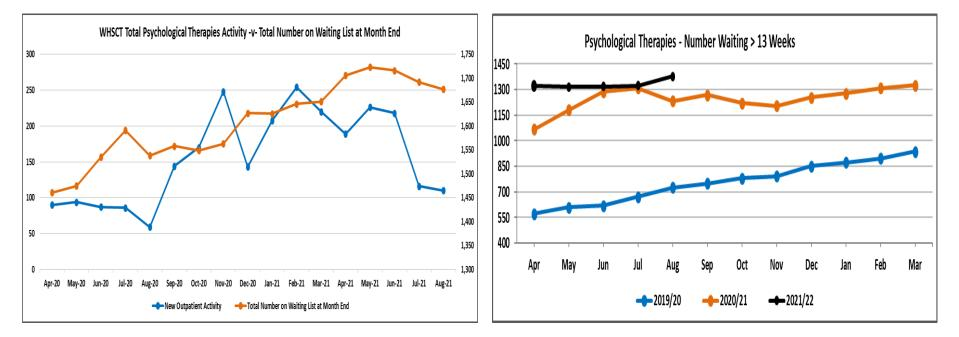


Target:	Waiting >: 9 weeks
Position at August 21:	356
Previous Month July 21:	335
% change on previous month:	6% increase
August 2020:	379



## Mental Health Services

**Psychological Therapies Service Outpatients** 

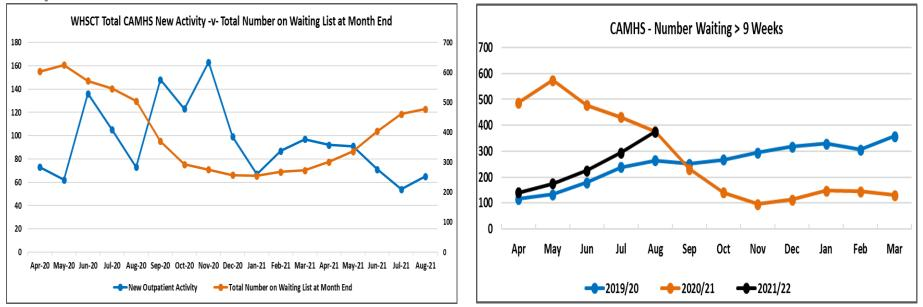


Target:	Waiting >: 13 weeks
Position at August 21:	1,377
Previous Month July 21:	1,323
% change on previous month:	4% increase
August 2020:	1,234

#### **Children's Services**

## August 2021

### Child and Adolescent Mental Health Service (CAMHS)

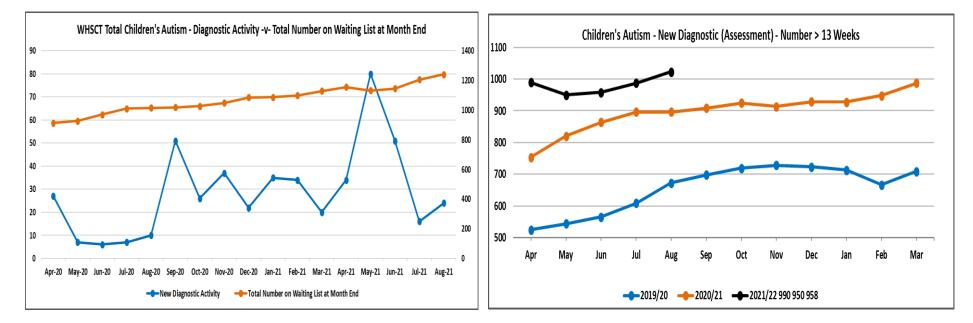


Target:	Waiting >: 9 weeks
Position at August 21:	375
Previous Month July 21:	295
% change on previous month:	27% increase
August 2020:	376



## **Children's Services**

#### **Children's Autism Service Outpatients**

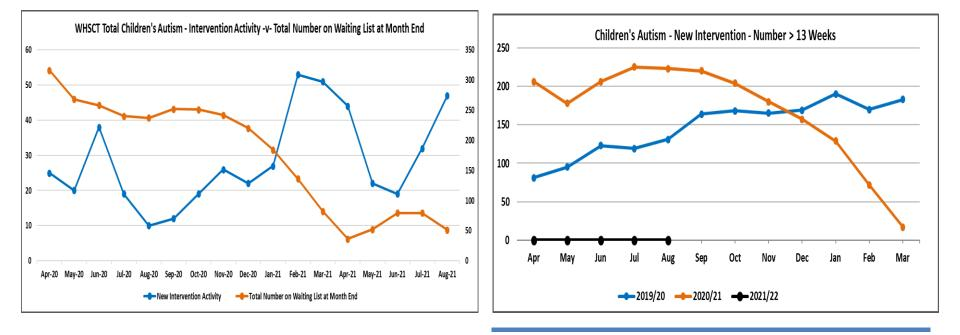


Target (Diagnostic):	Waiting >:13 weeks
Position August 21:	1,023
Previous Month July 21:	988
% change on previous month:	4% increase
August 2020:	896



## **Children's Services**

Children's Autism Service Outpatients



Target (Intervention):	Waiting >: 13 weeks
Position at August 21:	0
Previous Month July 21:	0
% change on previous month:	NA
August 2020:	223