

C. difficile surveillance

Quarterly report

April – June 2022

Key points

- CDI reports for hospital inpatients aged 65 years and over increased by 13% (from 60 to 68 episodes) during April June 2022 compared to January March 2022.
- CDI rate per 1,000 bed days increased by 17% during April June 2022 compared to January March 2022.
- CDI reports for community patients aged 65 years and over increased by 18% (from 44 to 52 episodes) during April June 2022 compared to January March 2022.
- Total CDI reports, for hospital inpatients and community patients combined, aged two years and over, increased by 14% during April June 2022 compared to January March 2022 (from 133 to 151 episodes).
- CDI reports for hospital inpatients aged 65 years and over increased by 13% between the 2020/21 and 2021/22 financial years.
- During April June 2022 the most prevalent ribotypes for CDI inpatients are 078 (16%), 020 (11%) and 193 (11%) (Table 1). The most predominate community ribotypes are 020 (13%), 014 (11%) and 078 (11%) (Table 2).

For further information or clarification on HCAI definitions, please refer to previous reports or contact <u>hcaini@hscni.net</u>

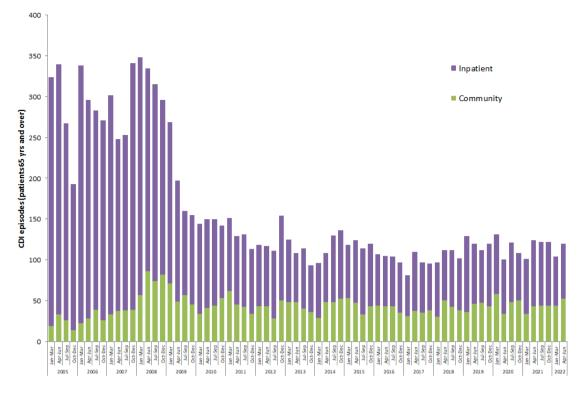
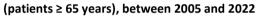


Figure 1: Total CDI episodes, inpatient and community, in Northern Ireland, by quarter



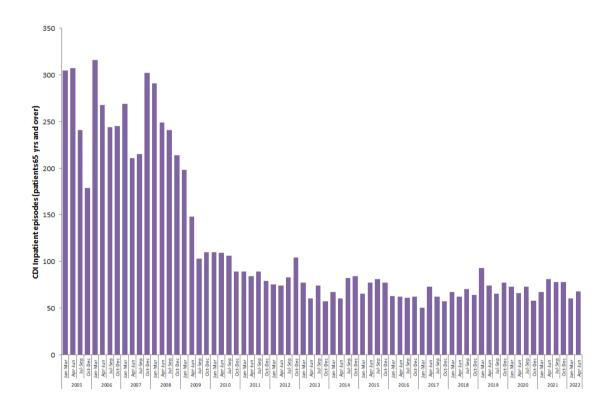


Figure 2a: Total CDI <u>inpatient</u> episodes in Northern Ireland, by quarter (patients ≥ 65 years), between 2005 and 2022

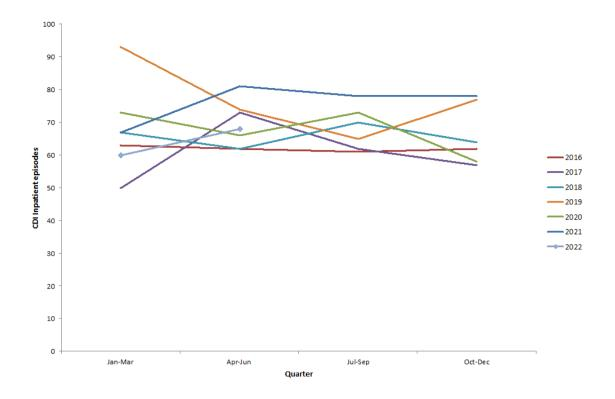


Figure 2b: Total CDI <u>inpatient</u> episodes in Northern Ireland, by quarter (patients ≥ 65 years), between 2016 and 2022

Statistical process control (SPC) charts

• SPC charts allow a distinction to be made between natural variation and 'special cause variation', where something unusual may be occurring. Trends in CDI rates since July 2005 are shown for each HSCT in appendix B.

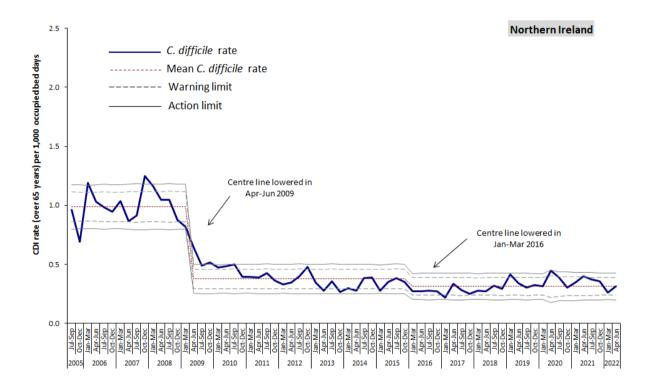


Figure 3: Statistical process control chart for quarterly *C. difficile* rates among <u>inpatients</u> in Northern Ireland aged 65 years and over (for HSCT level, see appendix B)

Results from the NI Ribotype Surveillance Programme

Table 1: A summary of *C. difficile* ribotypes in <u>Hospital Inpatients</u> aged 2 years and over, and the percentage of each against the overall total, in Northern Ireland during routine surveillance, July 2021 – June 2022.

	Jul - Se	p 2021	Oct - De	c 2021	Jan - Ma	ar 2022	Apr - Jun 2022		
Ribotype	Number	%	Number	%	Number	%	Number	%	
001	0	0.0	1	1.0	2	2.4	1	1.1	
002	11	10.7	9	8.7	8	9.6	8	9.0	
005	8	7.8	7	6.7	6	7.2	3	3.4	
011	2	1.9	2	1.9	2	2.4	1	1.1	
014	5	4.9	7	6.7	9	10.8	7	7.9	
015	8	7.8	6	5.8	3	3.6	5	5.6	
018	2	1.9	3	2.9	0	0.0	0	0.0	
020	5	4.9	9	8.7	8	9.6	10	11.2	
023	4	3.9	0	0.0	4	4.8	2	2.2	
078	20	19.4	16	15.4	12	14.5	14	15.7	
193	2	1.9	2	1.9	3	3.6	10	11.2	
Other	20	19.4	23	22.1	17	20.5	16	18.0	
Not groupable**	4	3.9	9	8.7	5	6.0	7	7.9	
lot on ribotype list	8	7.8	7	6.7	3	3.6	4	4.5	
Not isolated***	4	3.9	3	2.9	1	1.2	1	1.1	
Total	103		104		83		89		

Table 2: A summary of *C. difficile* ribotypes in <u>Community Patients</u> aged 2 years and over, and thepercentage of each against the overall total, in Northern Ireland during routine surveillance, July2021 – June 2022.

Ribotype	Jul - Se	p 2021	Oct - De	c 2021	Jan - Ma	ar 2022	Apr - Ju	n 2022
	Number	%	Number	%	Number	%	Number	%
001	1	1.6	0	0.0	0	0.0	1	1.6
002	4	6.5	12	20.3	10	20.0	6	9.7
005	3	4.8	7	11.9	7	14.0	3	4.8
011	1	1.6	1	1.7	0	0.0	4	6.5
014	3	4.8	4	6.8	5	10.0	7	11.3
015	4	6.5	1	1.7	4	8.0	4	6.5
018	1	1.6	3	5.1	1	2.0	1	1.6
020	6	9.7	4	6.8	3	6.0	8	12.9
023	1	1.6	0	0.0	1	2.0	2	3.2
078	12	19.4	5	8.5	6	12.0	7	11.3
193	0	0.0	1	1.7	1	2.0	6	9.7
Other	13	21.0	13	22.0	8	16.0	6	9.7
Not groupable**	5	8.1	3	5.1	1	2.0	2	3.2
lot on ribotype list	8	12.9	5	8.5	2	4.0	3	4.8
Not isolated***	0	0.0	0	0.0	1	2.0	2	3.2
Total	62		59		50		62	

* Figures are provisional

** 'Not groupable' ribotypes do not match existing profiles

*** 'Not isolated' indicates isolates that have no ribotype information supplied, with at least six

weeks since the date of the specimen.

Table 3: Descriptive data for *C. difficile* ribotypes 078, 020 and 193 in Northern Ireland <u>Hospital</u>Inpatients and Community Patients, April - June 2022.

	078 ((n = 21)	020 (I	n = 18)	193 (n = 16)		
Age							
range	67 - 96		56 - 94		28 - 89		
median	(35	(30	77		
Sex	n	%	n	%	n	%	
Female	14	66.7	11	61.1	8	50.0	
Male	7	33.3	7	38.9	8	50.0	
Trust							
Belfast	2	9.5	3	16.7	1	6.3	
Northern	6	28.6	4	22.2	3	18.8	
South Eastern	3	14.3	2	11.1	4	25.0	
Southern	4	19.0	5	27.8	6	37.5	
Western	6	28.6	4	22.2	2	12.5	
Source							
Inpatient	14	66.7	10	55.6	10	62.5	
Community*	7	33.3	8	44.4	6	37.5	

* Community specimens include those taken from Accident and Emergency, Outpatients, GPs, Hospice, Care Homes, Hospital Care at Home and Psychiatric facilities.

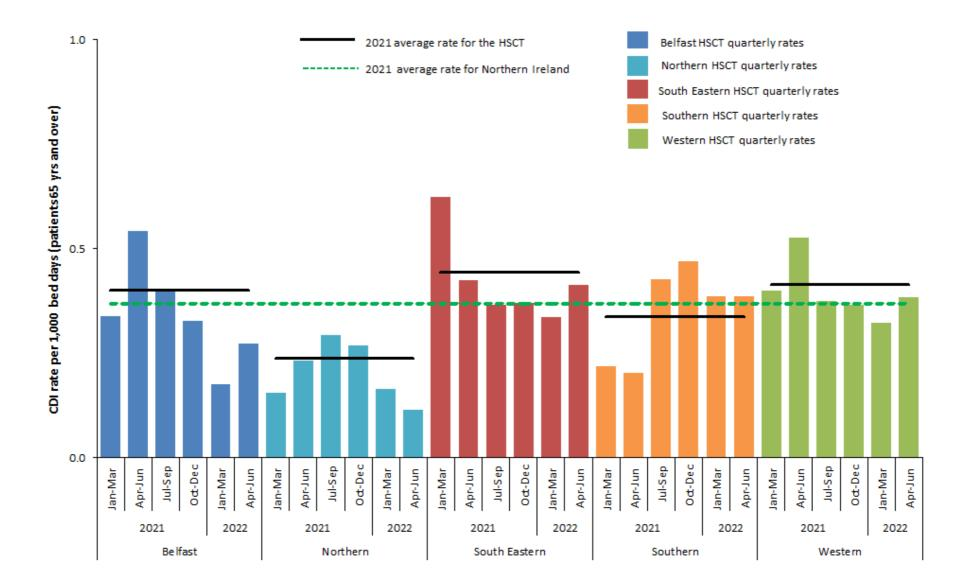


Figure 4: Quarterly rates of *C. difficile* among inpatients aged 65 years and over, by HSCT, January 2021 – June 2022, compared with annual Northern Ireland and HSCT rates for 2021

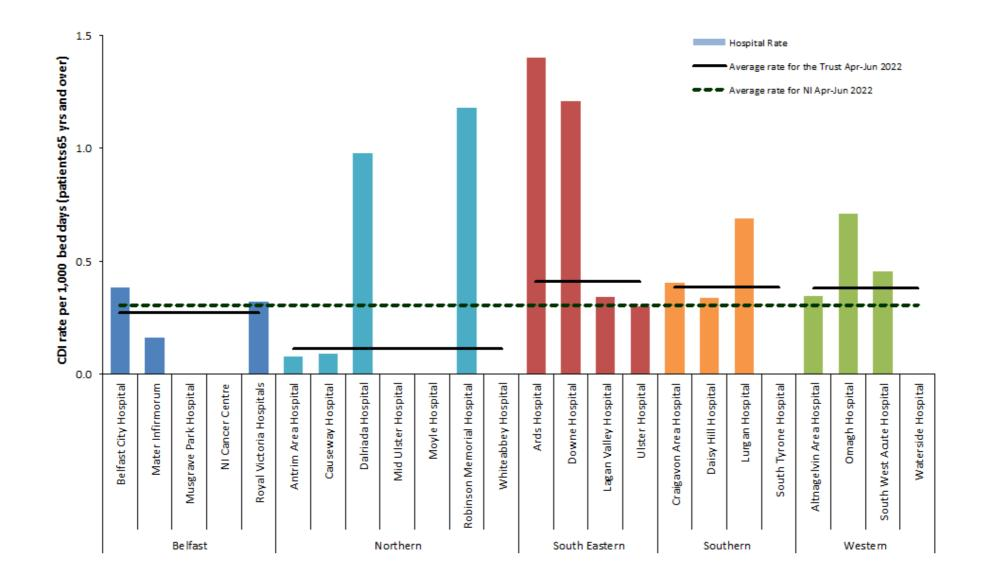


Figure 5: *C. difficile* rates during April - June 2022 Inpatients aged 65 years and over, by hospital, including HSCT rates and average rate for Northern Ireland (see appendix A, Table 4)

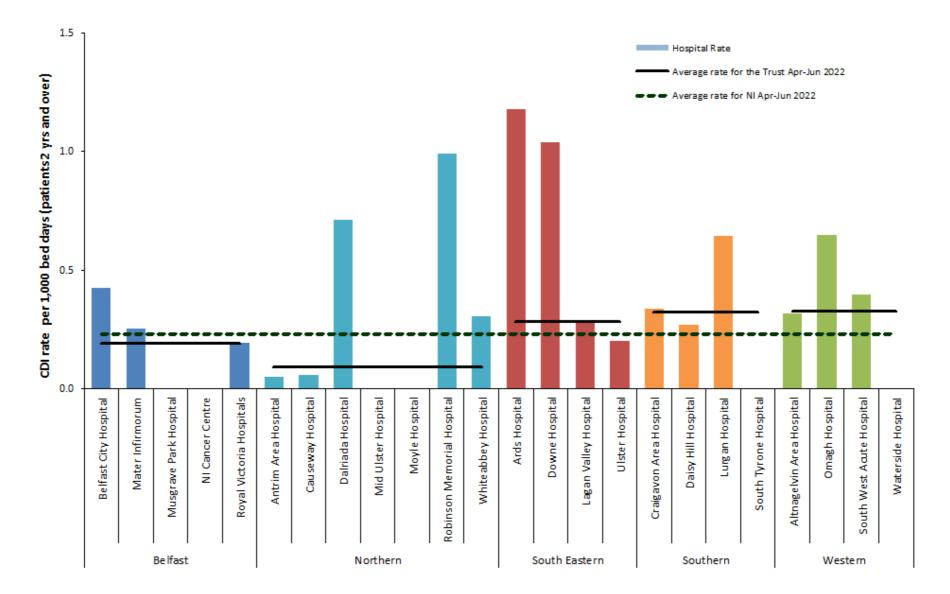


Figure 6: *C. difficile* rates April - June 2022 Inpatients aged two years and over, by hospital, including HSCT rates and average rate for Northern Ireland (see appendix A, Table 6)

Appendix A

Table 4: Quarterly rates of *C. difficile* in patients aged 65 years and over, by hospital, Jul 21 – Jun 22.

Hospital	Jul - Sep 2021	Oct - Dec 2021	Jan - Mar 2022	Apr - Jun 2022
Belfast City Hospital	0.254	1.058	0.230	0.385
Mater Infirmorum	0.492	0.176	0.084	0.163
Musgrave Park Hospital	0.113	0.101	0.101	0.000
NICCO	0.000	0.952	0.524	0.000
Royal Group of Hospitals	0.488	0.300	0.200	0.321
Belfast Health & Social Care Trust	0.400	0.326	0.175	0.272
Antrim Area Hornital	0.343	0.334	0.158	0.078
Antrim Area Hospital				
Causeway Hospital	0.383	0.298	0.294	0.093
Dalriada Hospital	0.000	0.000	0.000	0.979
Mid Ulster Hospital	0.000	0.000	0.000	0.000
Moyle Hospital	0.000	0.000	0.000	0.000
Robinson Memorial Hospital	0.000	0.000	0.000	1.181
Whiteabbey Hospital	0.000	0.000	0.000	0.000
Northern Health & Social Care Trust	0.292	0.266	0.162	0.114
A - 4 - 11 11 - 1	0 707	0.000	0.000	4 400
Ards Hospital	0.707	0.000	0.000	1.400
Downe Hospital	0.000	0.000	0.000	1.209
Lagan Valley Hospital	0.388	0.383	0.180	0.344
Ulster Hospital	0.383	0.422	0.411	0.302
South Eastern Health & Social Care Trust	0.365	0.370	0.334	0.412
Craigavon Area Hospital	0.410	0.541	0.408	0.404
Daisy Hill Hospital	0.583	0.669	0.448	0.339
Lurgan Hospital	0.478	0.000	0.000	0.688
South Tyrone Hospital	0.000	0.000	0.510	0.000
Southern Health & Social Care Trust	0.426	0.469	0.385	0.385
Altnagelvin Area Hospital	0.564	0.507	0.444	0.347
Omagh Hospital	0.000	0.359	0.345	0.711
South West Acute Hospital	0.178	0.162	0.246	0.455
Waterside Hospital	0.289	0.288	0.000	0.000
Western Health & Social Care Trust	0.374	0.365	0.321	0.382
NI TOTAL	0.373	0.354	0.264	0.308

Table 5: Quarterly *C. difficile* reports in patients aged 65 years and over, by HSCT, Jul 21 – Jun 22.

Trust	Jul - Sep 2021 Episodes	Oct - Dec 2021 Episodes	Jan - Mar 2022 Episodes	Apr - Jun 2022 Episodes
Belfast Health & Social Care Trust	23	20	11	15
Northern Health & Social Care Trust	12	11	7	5
South Eastern Health & Social Care Trust	14	15	14	18
Southern Health & Social Care Trust	16	18	15	15
Western Health & Social Care Trust	13	14	13	15
NI TOTAL	78	78	60	68
NI community TOTAL	44	44	44	52

Appendix A

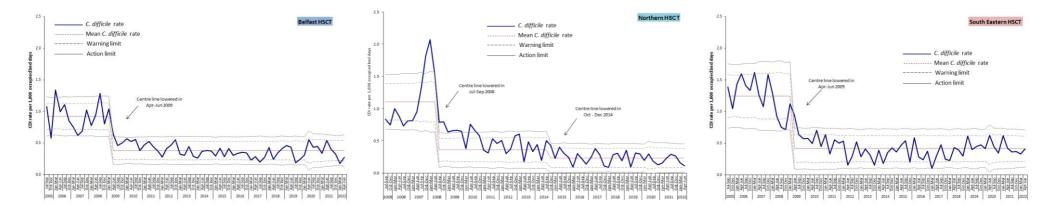
Hospital	Jul - Sep 2021	Oct - Dec 2021	Jan - Mar 2022	Apr - Jun 2022
Belfast City Hospital	0.190	0.857	0.385	0.425
Mater Infirmorum	0.441	0.133	0.135	0.254
Musgrave Park Hospital	0.074	0.067	0.068	0.000
NICCO	0.539	1.001	0.505	0.000
Royal Group of Hospitals	0.275	0.185	0.183	0.191
Belfast Health & Social Care Trust	0.272	0.250	0.191	0.191
Antrim Area Hospital	0.231	0.299	0.126	0.049
Causeway Hospital	0.394	0.173	0.177	0.056
Dalriada Hospital	0.000	0.000	0.000	0.711
Mid Ulster Hospital	0.000	0.000	0.000	0.000
Moyle Hospital	0.000	0.000	0.000	0.000
Robinson Memorial Hospital	0.000	0.000	0.000	0.992
Whiteabbey Hospital	0.000	0.000	0.000	0.306
Northern Health & Social Care Trust	0.247	0.226	0.123	0.090
Ards Hospital	0.654	0.000	0.000	1.180
Downe Hospital	0.000	0.000	0.000	1.038
Lagan Valley Hospital	0.289	0.290	0.144	0.279
Ulster Hospital	0.257	0.311	0.246	0.201
South Eastern Health & Social Care Trust	0.256	0.282	0.215	0.282
	0.000	0.055	0.007	0.000
Craigavon Area Hospital	0.338	0.355	0.337	0.336
Daisy Hill Hospital	0.452	0.496	0.316	0.270
Lurgan Hospital	0.455	0.000	0.000	0.646
South Tyrone Hospital	0.000	0.000	0.488	0.000
Southern Health & Social Care Trust	0.359	0.348	0.317	0.323
Altnagelvin Area Hospital	0.400	0.404	0.347	0.316
Omagh Hospital	0.000	0.335	0.333	0.649
South West Acute Hospital	0.233	0.225	0.173	0.395
Waterside Hospital	0.181	0.181	0.384	0.000
Western Health & Social Care Trust	0.311	0.328	0.384	0.329
Western nearth & Social Care Hust	0.311	0.320	0.235	0.325
NI TOTAL	0.286	0.280	0.222	0.233

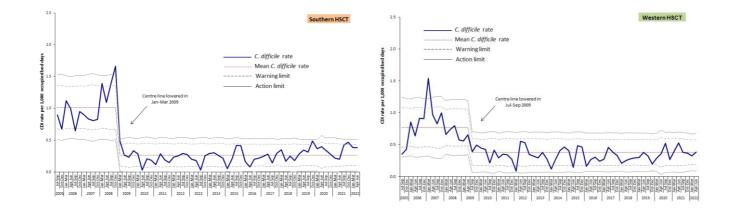
Table 7: Quarterly *C. difficile* reports in patients aged two years and over, by HSCT, Jul 21 – Jun 22.

Trust	Jul - Sep 2021 Episodes	Oct - Dec 2021 Episodes	Jan - Mar 2022 Episodes	Apr - Jun 2022 Episodes
Belfast Health & Social Care Trust	31	30	23	24
Northern Health & Social Care Trust	16	15	8	6
South Eastern Health & Social Care Trust	16	17	14	19
Southern Health & Social Care Trust	22	22	20	20
Western Health & Social Care Trust	18	20	18	20
NI TOTAL	103	104	83	89
NI community TOTAL	62	59	50	62

Appendix **B**

Trends in *C. difficile* rates in inpatients aged 65 years and over, by HSCT and quarter, 2005 – 2022





Appendix C

HSCT	2009/10	2010/11	2011/12	2012/13	2013/14	2014/15	2015/16	2016/17	2017/18	2018/19	2019/20	2020/21	2021/22
Belfast	163	147	117	124	90	103	102	90	83	98	80	80	84
Northern	102	103	75	73	56	54	43	39	37	48	39	27	39
South Eastern	98	80	72	50	50	53	70	39	50	67	68	68	60
Southern	37	17	28	33	25	27	40	27	39	32	57	37	56
Western	71	46	35	58	37	53	43	40	50	41	45	51	58
Northern Ireland	471	393	327	338	258	290	298	235	259	286	289	263	297

Table 8: C. difficile reports among inpatients in Northern Ireland aged 65 years and over, by financial year and HSCT