

Universal Credit: Northern Ireland

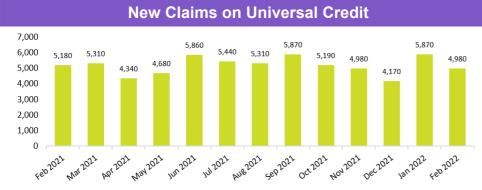


Data to February 2022

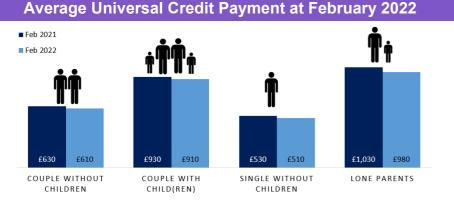
Quarterly

Experimental Statistics - Published: 25th May 2022

This summary contains experimental statistics on Universal Credit (UC) in Northern Ireland. Statistics have been produced at individual claimant and household level. Universal Credit is a payment to help support households that are out of work or on a low income. Eligibility for Universal Credit depends on a household's circumstances.



67,200 households made a claim to Universal Credit between February 2021 and February 2022 inclusive. Monthly claims increased substantially in March 2020 following the government measures introduced in response to the coronavirus pandemic, however, claims have since returned to pre-Covid levels.



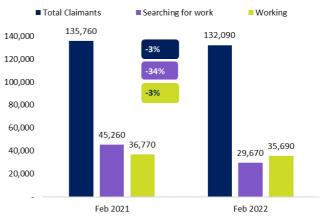
On average, the amount of Universal Credit paid to households increased to £730 in February 2022 from £720 in February 2021. However, decreases in average monthly payments can be seen between household types, this may be due to the removal of the temporary increase in the standard allowance that was put in place to help households during the Coronavirus pandemic.

Households on Universal Credit



Between February 2021 and February 2022 the number of households on Universal Credit reduced by 2% (from 118,180 to 115,430). The proportion of households receiving a payment increased from 90% to 92% over the same period.

Conditionality on Universal Credit



The number of claimants in the searching for work conditionality group decreased by 34% between February 2021 and February 2022 .

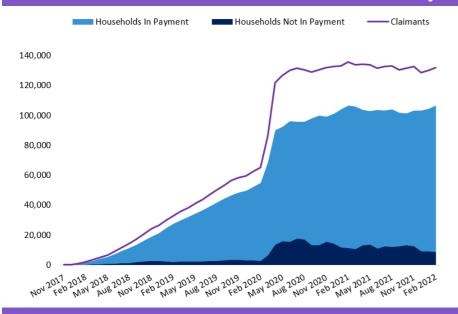
The number of claimants in the working with requirements and working with no requirements groups decreased by 3% between February 2021 and February 2022

Publication Overview

At a glance		What you need to know
	Page	This summary contains statistics on Universal Credit (UC) in Northern Ireland from its commencement on 27th September 2017 until the end of November 2021.
Households on Universal Credit	3	Universal Credit began rolling out on a phased geographical basis in Northern Ireland on 27th September 2017. Roll out for new claims in Northern Ireland completed on 5th December 2018.
Where Claimants Live	4	Universal Credit provides a single award per household based upon the circumstances of the household. Support for housing costs, children and childcare costs are integrated into Universal Credit via additional elements. It also provides additions for disabled people and carers. Universal Credit is available to people who are in work and on a low income, as well as to those who are out of work.
Conditionality	5	Universal Credit replaces six existing benefits and tax credits; Income-based Jobseekers Allowance, Income- related Employment and Support Allowance, Income Support, Working Tax Credit, Child Tax Credit and Housing Benefit.
Sanctions and Advances	6	Universal Credit payment arrangements differ between Great Britain and Northern Ireland. In Great Britain, Universal Credit is paid once per month directly to the claimant, including any housing allowances. Northern Ireland flexibilities are processes put in place to help the transition to Universal Credit in Northern Ireland. They include more frequent payments (twice per month) and the facility for payment of rent direct to the landlord. Payment can also be split between members of a household.
	_	Impact of Coronavirus
Additional Element Entitlements	7	The restrictions that were introduced throughout the economy and society as a result of the coronavirus (COVID- 19) pandemic led to a large increase in the number of claims for Universal Credit.
About these Statistics	8-9	This increase in claims for Universal Credit was not all necessarily due to unemployment. On 20th March 2020, the government announced a temporary increase of £1,040 to the Universal Credit standard allowance, increasing the amount of earnings a household could receive before their Universal Credit award is reduced to nil. This increase to the standard allowance was removed in October 2021.
		The self-employed who were temporarily without income due to the government's 'stay at home' restrictions, and people and households with COVID-19 or following the government requirements to isolate and not eligible for Statutory Sick Pay could also claim Universal Credit. Those furloughed and on a low income could also potentially qualify.
Issued by: Professional Services Unit <u>psu@communities-ni.gov.uk</u> Statistician: Claire McCann <u>claire.mccann@communities-ni.gov.uk</u>	Comments	Office: Further information; Published: 25th May 2022 @communities-ni.gov.uk Further Universal Credit information Published: 25th May 2022 ? Feedback is welcome: Universal Credit introduction Next edition: 31st August eland Universal Credit statistics feedback survey Universal Credit customer information 2022

Households on Universal Credit

Universal Credit Households and Claimants to February 2022



The number of households on Universal Credit had been rising steadily since it was rolled out in Northern Ireland. However, the number of households on Universal Credit almost doubled between February and July 2020 when the government introduced restrictions due to the Coronavirus pandemic.

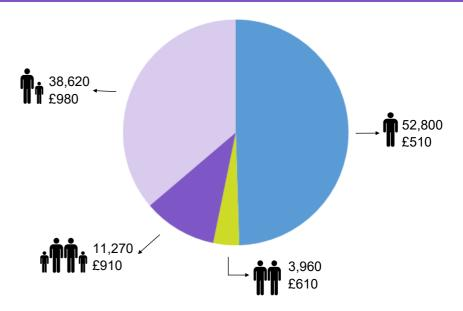
- As government restrictions eased, the increase in households on Universal Credit slowed, with 115,430 households on Universal Credit in February 2022.
- The number of claimants on Universal Credit has declined slightly over the last quarter, from 132,680 claimants in November 2021 to 132,090 claimants in February 2022.

The increase in the number of people on Universal Credit since March 2020 should be considered in the context of:

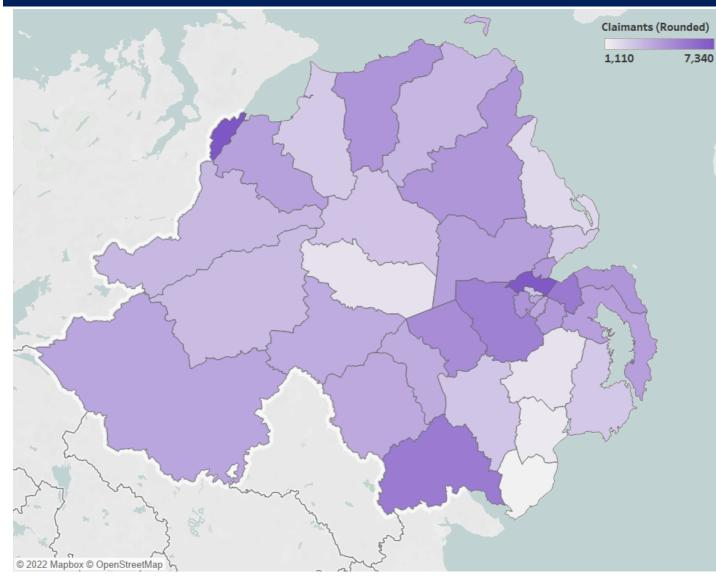
- · changes in income or employment status resulting from the coronavirus pandemic;
- changes announced to support people through the coronavirus pandemic, including a temporary £1,040 a year increase to the standard allowance and an increase to local housing allowance rates;
- a temporary policy change whereby nil payment awards were kept open for up to six assessment periods of nil payment, rather than being closed if claimant earnings reduce their award to nil.

Households in Payment and Average Award Amount at February 2022

- In February 2022, 50% (52,800) of Universal Credit payments were to single people without children, with lone parents accounting for 36% (38,620) of Universal Credit payments. 11% (11,270) of payments were to couples with children and 4% (3,960) to couples without children.
- During February 2022, the average amount (mean) of Universal Credit awarded to households in payment was £730 per month compared to £710 in November 2021.
- Average Universal Credit payments increased by £10 across all household types between November 2021 and February 2022.
- Households with children had higher average payments compared to other households as a result of entitlement to support for one or more children, and a higher proportion with entitlement to support for housing. Lone parents received on average £980, whilst couples with children received an average of £910 in February 2022.



Where Universal Credit Claimants Live - February 2022



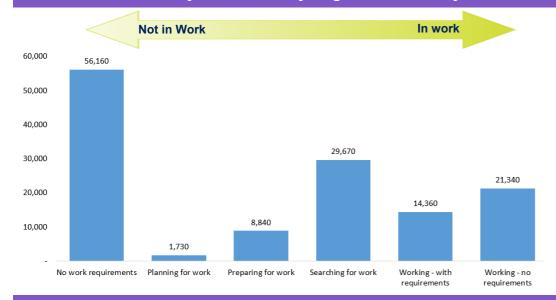
The darker areas of the map are areas with higher numbers of Universal Credit claimants, while the lighter areas are the areas with fewer Universal Credit claimants.

Additional geographical breakdowns are available within the supplementary tables that accompany this publication.

Andersonstown 4,640 Antrim 4,130 Armagh 3,760 Ballymena 4,520 Ballymoney 3,290 Ballynahinch 1,670 Banbridge 2,720 Bangor 4,550 Carrickfergus 2,540 Coleraine 4,570 Cookstown 1,670 Downpatrick 2,590 Dungannon 3,710 Enniskillen 3,900 Falls Road 3,970 Foyle 7,340 Holywood Road 5,700 Kilkeel 1,110 Knockbreda 4,400 Larne 2,010 Limavady 2,560 Lisburn 5,400 Lisnagelvin 4,070 Lurgan 4,900 Magherafelt 2,770 Newcastle 1,440 Newry 5,690 Newtownabbey 4,420 Newtownabbey 4,420 Newtownards 4,150 North Belfast 7,240	JBO	Total Claimants
Armagh 3,760 Ballymena 4,520 Ballymoney 3,290 Ballynahinch 1,670 Banbridge 2,720 Bangor 4,550 Carrickfergus 2,540 Coleraine 4,570 Cookstown 1,670 Downpatrick 2,590 Dungannon 3,710 Enniskillen 3,900 Falls Road 3,970 Foyle 7,340 Holywood Road 5,700 Kilkeel 1,110 Knockbreda 4,400 Larne 2,010 Lisburn 5,400 Lisburn 5,400 Lisburn 4,900 Magherafelt 2,770 Newcastle 1,440 Newry 5,690 Newtownabbey 4,420 Newtownards 4,150 North Belfast 7,240 Omagh 3,070 Portadown 3,670 Shankill 2,820	Andersonstown	4,640
Ballymena 4,520 Ballymoney 3,290 Ballynahinch 1,670 Banbridge 2,720 Bangor 4,550 Carrickfergus 2,540 Coleraine 4,570 Cookstown 1,670 Downpatrick 2,590 Dungannon 3,710 Enniskillen 3,900 Falls Road 3,970 Foyle 7,340 Holywood Road 5,700 Kilkeel 1,110 Knockbreda 4,400 Larne 2,010 Limavady 2,560 Lisburn 5,400 Lurgan 4,900 Magherafelt 2,770 Newcastle 1,440 Newry 5,690 Newtownabbey 4,420 Newtownabbey 4,420 Newtownards 4,150 North Belfast 7,240 Omagh 3,070 Portadown 3,670 Shantill	Antrim	4,130
Ballymoney 3,290 Ballynahinch 1,670 Banbridge 2,720 Bangor 4,550 Carrickfergus 2,540 Coleraine 4,570 Cookstown 1,670 Downpatrick 2,590 Dungannon 3,710 Enniskillen 3,900 Falls Road 3,970 Foyle 7,340 Holywood Road 5,700 Kilkeel 1,110 Knockbreda 4,400 Larne 2,010 Limavady 2,560 Lisburn 5,400 Lurgan 4,900 Magherafelt 2,770 Newcastle 1,440 Newry 5,690 Newtownabbey 4,420 Newtownards 4,150 North Belfast 7,240 Omagh 3,070 Portadown 3,670 Shantiell 2,820	Armagh	3,760
Ballynahinch 1,670 Banbridge 2,720 Bangor 4,550 Carrickfergus 2,540 Coleraine 4,570 Cookstown 1,670 Downpatrick 2,590 Dungannon 3,710 Enniskillen 3,900 Falls Road 3,970 Foyle 7,340 Holywood Road 5,700 Kilkeel 1,110 Knockbreda 4,400 Larne 2,010 Limavady 2,560 Lisburn 5,400 Lurgan 4,900 Magherafelt 2,770 Newcastle 1,440 Newry 5,690 Newtownabbey 4,420 Newtownards 4,150 North Belfast 7,240 Omagh 3,070 Portadown 3,670 Shaftesbury Sq 3,910 Shankill 2,820	Ballymena	4,520
Banbridge 2,720 Bangor 4,550 Carrickfergus 2,540 Coleraine 4,570 Cookstown 1,670 Downpatrick 2,590 Dungannon 3,710 Enniskillen 3,900 Falls Road 3,970 Foyle 7,340 Holywood Road 5,700 Kilkeel 1,110 Knockbreda 4,400 Larne 2,010 Lisburn 5,400 Lisburn 5,400 Lurgan 4,900 Magherafelt 2,770 Newcastle 1,440 Newry 5,690 Newtownards 4,150 North Belfast 7,240 Omagh 3,070 Portadown 3,670 Shaftesbury Sq 3,910 Shankill 2,820	Ballymoney	3,290
Bangor 4,550 Carrickfergus 2,540 Coleraine 4,570 Cookstown 1,670 Downpatrick 2,590 Dungannon 3,710 Enniskillen 3,900 Falls Road 3,970 Foyle 7,340 Holywood Road 5,700 Kilkeel 1,110 Knockbreda 4,400 Larne 2,010 Limavady 2,560 Lisburn 5,400 Lurgan 4,900 Magherafelt 2,770 Newcastle 1,440 Newry 5,690 Newtownabbey 4,420 Newtownards 4,150 North Belfast 7,240 Omagh 3,070 Portadown 3,670 Shaftesbury Sq 3,910 Shankill 2,820	Ballynahinch	1,670
Carrickfergus 2,540 Coleraine 4,570 Cookstown 1,670 Downpatrick 2,590 Dungannon 3,710 Enniskillen 3,900 Falls Road 3,970 Foyle 7,340 Holywood Road 5,700 Kilkeel 1,110 Knockbreda 4,400 Larne 2,010 Limavady 2,560 Lisburn 5,400 Lisnagelvin 4,070 Lurgan 4,900 Magherafelt 2,770 Newcastle 1,440 Newry 5,690 Newtownabbey 4,420 Newtownards 4,150 North Belfast 7,240 Omagh 3,070 Portadown 3,670 Shaftesbury Sq 3,910 Shankill 2,820	Banbridge	2,720
Coleraine 4,570 Cookstown 1,670 Downpatrick 2,590 Dungannon 3,710 Enniskillen 3,900 Falls Road 3,970 Foyle 7,340 Holywood Road 5,700 Kilkeel 1,110 Knockbreda 4,400 Larne 2,010 Limavady 2,560 Lisburn 5,400 Lirgan 4,900 Magherafelt 2,770 Newcastle 1,440 Newry 5,690 Newtownards 4,150 North Belfast 7,240 Omagh 3,070 Portadown 3,670 Shaftesbury Sq 3,910 Shankill 2,820	Bangor	4,550
Cookstown 1,670 Downpatrick 2,590 Dungannon 3,710 Enniskillen 3,900 Falls Road 3,970 Foyle 7,340 Holywood Road 5,700 Kilkeel 1,110 Knockbreda 4,400 Larne 2,010 Limavady 2,560 Lisburn 5,400 Lisnagelvin 4,070 Lurgan 4,900 Magherafelt 2,770 Newcastle 1,440 Newry 5,690 Newtownards 4,150 North Belfast 7,240 Omagh 3,070 Portadown 3,670 Shaftesbury Sq 3,910 Shankill 2,820	Carrickfergus	2,540
Downpatrick 2,590 Dungannon 3,710 Enniskillen 3,900 Falls Road 3,970 Foyle 7,340 Holywood Road 5,700 Kilkeel 1,110 Knockbreda 4,400 Larne 2,010 Limavady 2,560 Lisburn 5,400 Lurgan 4,900 Magherafelt 2,770 Newcastle 1,440 Newry 5,690 Newtownabbey 4,420 Newtownards 4,150 North Belfast 7,240 Omagh 3,070 Portadown 3,670 Shaftesbury Sq 3,910 Shankill 2,820	Coleraine	4,570
Dungannon 3,710 Enniskillen 3,900 Falls Road 3,970 Foyle 7,340 Holywood Road 5,700 Kilkeel 1,110 Knockbreda 4,400 Larne 2,010 Limavady 2,560 Lisburn 5,400 Lurgan 4,900 Magherafelt 2,770 Newcastle 1,440 Newry 5,690 Newtownabbey 4,420 Newtownards 4,150 North Belfast 7,240 Omagh 3,070 Portadown 3,670 Shaftesbury Sq 3,910 Shankill 2,820	Cookstown	1,670
Enniskillen 3,900 Falls Road 3,970 Foyle 7,340 Holywood Road 5,700 Kilkeel 1,110 Knockbreda 4,400 Larne 2,010 Limavady 2,560 Lisburn 5,400 Lurgan 4,900 Magherafelt 2,770 Newcastle 1,440 Newry 5,690 Newtownabbey 4,150 North Belfast 7,240 Omagh 3,070 Portadown 3,670 Shaftesbury Sq 3,910 Shankill 2,820	Downpatrick	2,590
Falls Road 3,970 Foyle 7,340 Holywood Road 5,700 Kilkeel 1,110 Knockbreda 4,400 Larne 2,010 Limavady 2,560 Lisburn 5,400 Lurgan 4,900 Magherafelt 2,770 Newcastle 1,440 Newry 5,690 Newtownabbey 4,420 Newtownards 4,150 North Belfast 7,240 Omagh 3,070 Portadown 3,670 Shankill 2,820	Dungannon	3,710
Foyle 7,340 Holywood Road 5,700 Kilkeel 1,110 Knockbreda 4,400 Larne 2,010 Limavady 2,560 Lisburn 5,400 Lisnagelvin 4,070 Lurgan 4,900 Magherafelt 2,770 Newcastle 1,440 Newry 5,690 Newtownabbey 4,420 Newtownards 4,150 North Belfast 7,240 Omagh 3,070 Portadown 3,670 Shaftesbury Sq 3,910 Shankill 2,820	Enniskillen	3,900
Holywood Road 5,700 Kilkeel 1,110 Knockbreda 4,400 Larne 2,010 Limavady 2,560 Lisburn 5,400 Lisnagelvin 4,070 Lurgan 4,900 Magherafelt 2,770 Newcastle 1,440 Newry 5,690 Newtownabbey 4,420 Newtownards 4,150 North Belfast 7,240 Omagh 3,070 Portadown 3,670 Shaftesbury Sq 3,910 Shankill 2,820	Falls Road	3,970
Kilkeel 1,110 Knockbreda 4,400 Larne 2,010 Limavady 2,560 Lisburn 5,400 Lisnagelvin 4,070 Lurgan 4,900 Magherafelt 2,770 Newcastle 1,440 Newry 5,690 Newtownabbey 4,420 Newtownards 4,150 North Belfast 7,240 Omagh 3,070 Portadown 3,670 Shaftesbury Sq 3,910 Shankill 2,820	Foyle	7,340
Knockbreda 4,400 Larne 2,010 Limavady 2,560 Lisburn 5,400 Lisnagelvin 4,070 Lurgan 4,900 Magherafelt 2,770 Newcastle 1,440 Newry 5,690 Newtownabbey 4,150 North Belfast 7,240 Omagh 3,070 Portadown 3,670 Shaftesbury Sq 3,910 Shankill 2,820	Holywood Road	5,700
Larne 2,010 Limavady 2,560 Lisburn 5,400 Lisnagelvin 4,070 Lurgan 4,900 Magherafelt 2,770 Newcastle 1,440 Newry 5,690 Newtownabbey 4,420 Newtownards 4,150 North Belfast 7,240 Omagh 3,070 Portadown 3,670 Shaftesbury Sq 3,910 Shankill 2,820	Kilkeel	1,110
Limavady 2,560 Lisburn 5,400 Lisnagelvin 4,070 Lurgan 4,900 Magherafelt 2,770 Newcastle 1,440 Newry 5,690 Newtownabbey 4,420 Newtownards 4,150 North Belfast 7,240 Omagh 3,070 Portadown 3,670 Shaftesbury Sq 3,910 Shankill 2,820	Knockbreda	4,400
Lisburn 5,400 Lisnagelvin 4,070 Lurgan 4,900 Magherafelt 2,770 Newcastle 1,440 Newry 5,690 Newtownabbey 4,420 Newtownards 4,150 North Belfast 7,240 Omagh 3,070 Portadown 3,670 Shaftesbury Sq 3,910 Shankill 2,820	Larne	2,010
Lisnagelvin 4,070 Lurgan 4,900 Magherafelt 2,770 Newcastle 1,440 Newry 5,690 Newtownabbey 4,420 Newtownards 4,150 North Belfast 7,240 Omagh 3,070 Portadown 3,670 Shaftesbury Sq 3,910 Shankill 2,820	Limavady	2,560
Lurgan 4,900 Magherafelt 2,770 Newcastle 1,440 Newry 5,690 Newtownabbey 4,420 Newtownards 4,150 North Belfast 7,240 Omagh 3,070 Portadown 3,670 Shaftesbury Sq 3,910 Shankill 2,820	Lisburn	5,400
Magherafelt2,770Newcastle1,440Newry5,690Newtownabbey4,420Newtownards4,150North Belfast7,240Omagh3,070Portadown3,670Shaftesbury Sq3,910Shankill2,820	Lisnagelvin	4,070
Newcastle1,440Newry5,690Newtownabbey4,420Newtownards4,150North Belfast7,240Omagh3,070Portadown3,670Shaftesbury Sq3,910Shankill2,820	Lurgan	4,900
Newry5,690Newtownabbey4,420Newtownards4,150North Belfast7,240Omagh3,070Portadown3,670Shaftesbury Sq3,910Shankill2,820	Magherafelt	2,770
Newtownabbey4,420Newtownards4,150North Belfast7,240Omagh3,070Portadown3,670Shaftesbury Sq3,910Shankill2,820	Newcastle	1,440
Newtownards4,150North Belfast7,240Omagh3,070Portadown3,670Shaftesbury Sq3,910Shankill2,820	Newry	5,690
North Belfast7,240Omagh3,070Portadown3,670Shaftesbury Sq3,910Shankill2,820	Newtownabbey	4,420
Omagh3,070Portadown3,670Shaftesbury Sq3,910Shankill2,820	Newtownards	4,150
Portadown3,670Shaftesbury Sq3,910Shankill2,820	North Belfast	7,240
Shaftesbury Sq3,910Shankill2,820	Omagh	3,070
Shankill 2,820	Portadown	3,670
-,	Shaftesbury Sq	3,910
Strabane 3,210	Shankill	2,820
	Strabane	3,210

Conditionality on Universal Credit

Claimants Numbers by Conditionality Regime to February 2022

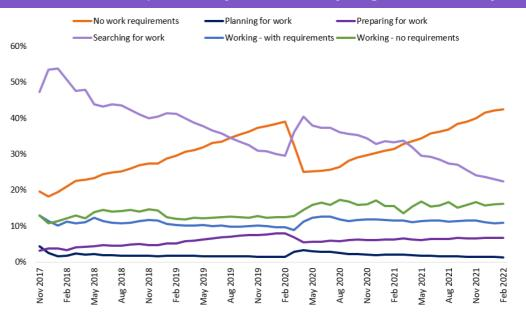


All claimants on Universal Credit are assigned to a conditionality group which determines what type of work-related activity they must carry out to retain eligibility for Universal Credit.

- In February 2022, 29,670 claimants were in the 'Searching for work' conditionality regime, a 7% decrease from November 2021 (31,910).
- 35,690 Universal Credit claimants were 'in work' in February 2022, a 4% decrease from November 2021 (37,280). This includes 14,360 who were working with conditionality requirements and 21,340 who were working with no conditionality requirements. Universal Credit claimants in other conditionality regimes may also be in work but are not included in this total.
- The number of claimants in the 'no work requirements' regime rose to 56,160 in February 2022, a 6% increase from November 2021 (52,950).

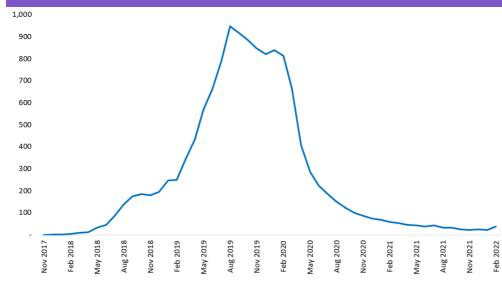
- The rise in claimants on Universal Credit as a result of the Coronavirus pandemic was not all due to a rise in unemployment. While the numbers searching for work increased, the numbers of claimants who were in work (working with or without requirements) also rose.
- Although the number of claimants 'searching for work' increased notably after February 2020, the proportion of claimants 'searching for work' returned to the early 2020 level of 30% by May 2021, and has since decreased further to 22% by February 2022.
- There was a pandemic-associated peak of claimant numbers in the 'searching for work' group in April 2020, which was also associated with a peak in the proportion of all claimants in this regime (41%) at that time.
- At February 2022, 27% of claimants were in work (with or without requirements).

Claimant Proportions by Conditionality Regime to February 2022



Sanctions and Advances under Universal Credit

Claimants with a reduction in benefit amount due to a sanction to February 2022



When making a claim to Universal Credit, claimants agree to meet certain work requirements, depending on their circumstances.

If work requirements are not met without good reason, claimants can be subject to a sanction, resulting in a reduction to the standard allowance portion of their Universal Credit award.

Legislative changes in response to the Coronavirus pandemic meant that work-search and work availability requirements were dis-applied between 30th March 2020 and 30th June 2020.

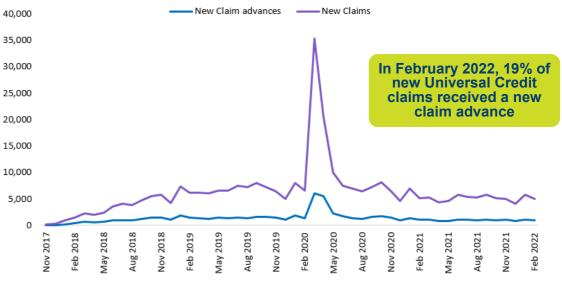
 In February 2022, 40 Universal Credit claimants had a deduction taken from their Universal Credit award due to a sanction.

Number of New Claims Advances to February 2022

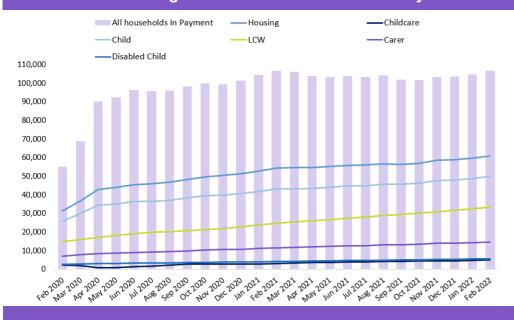
If a household on Universal Credit is in financial difficulty they can apply for a
range of financial supports including an advance payment. This is an early
payment of their Universal Credit, which will be paid back through a reduction in
future payments. (More information on the different reasons a household might
receive an advance can be found on page 9.)40,00035,000
30,000

The most common reason for a household to receive an advance is that they do not have enough money to live on until their first payment, which is usually made five weeks after the initial claim. These are known as 'New claim advances'.

• In February 2022, 970 households received a new claim advance, this is around 19% of all claims made that month.



Additional Element Entitlements for Households in Payment




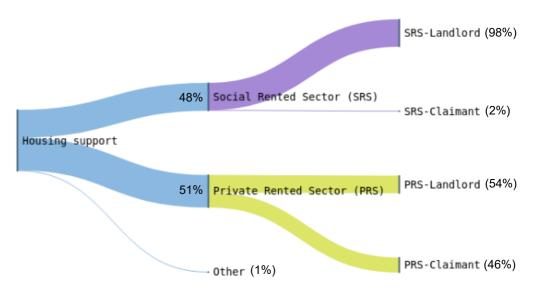
Households receiving additional elements to February 2022

- Between November 2021 and February 2022 support for housing costs (housing entitlement) has remained included in 57% of households receiving a payment.
- In Northern Ireland, support for housing costs is made by direct payment to landlord, by default, where renting. This policy position differs from Great Britain where direct payments are made to the claimant by default.
 - In February 2022, 48% (28,910) of households receiving a payment of Universal Credit with entitlement to support for housing were in the social rented sector, compared to 51% (31,070) in the private rented sector. The remaining households were categorised as 'other or unknown' for tenure. This includes households in owner-occupied accommodation receiving support for mortgage interest.
 - In February 2022, 98% of households entitled to support for housing costs in the social rented sector had these paid directly to a landlord, compared to 54% in the private rented sector.

Under Universal Credit, households can qualify for additional elements on top of their standard allowance, depending on their circumstances. (*More details on page 9*)

- The number of households claiming additional elements had been increasing gradually prior to the coronavirus pandemic as Universal Credit gradually replaced existing legacy benefits for new claims.
- In the first few months of the pandemic (March and April 2020), the number of households claiming additional elements increased notably as the number of claimants rose. This was particularly the case for housing and child elements.
- Between November 2021 and February 2022 the proportion of households claiming housing element remained at 57%; the proportion claiming the child element increased from 46% to 47%; the proportion claiming LCW increased from 30% to 31%; and the proportion claiming carers element increased from 13% to 14%.





About these statistics

These Experimental Statistics have been compiled using data from records of Universal Credit benefit claims held by the Department for Communities. The methodology used and definitions of the statistics may be updated within subsequent releases, along with information on the impact of any changes to the time series already released.

These statistics have been developed using guidelines set out by the UK Statistics Authority, and are new official statistics undergoing evaluation. They have, therefore been designated as Experimental Statistics. Users are invited to comment on the development and relevance of these statistics (<u>Northern Ireland Universal Credit statistics feedback survey</u>).

Figures contained within this publication have been rounded to the nearest ten. Percentages and totals shown are calculated using unrounded figures before rounding. Some totals therefore may not sum due to rounding. Supplementary tables accompanying this publication are available on the Department for Communities (DfC) <u>website</u>.

Report terminology

This report contains four measures:

Starts	Starts on Universal Credit follow an initial interview where eligibility for Universal Credit is confirmed and members of a household accept their Claimant Commitment	
Sidiis	Entitlement to Universal Credit must also have been calculated	
Claimants	Claimants on Universal Credit include all individual members of a household who have started and are still on Universal Credit at the end of the reported month. Some claimants will have their claim terminated either at the request of the individual or if their entitlement to Universal Credit ends	
Households	Households are counted as being on Universal Credit where a claimant or claimants within the household have been included within the count of claimants	
Advance T	ypes	
New claim	Received if the household is in financial need and does not have enough money to live on until their first Universal Credit payment	
Change of circumstances	Received if the household is already claiming Universal Credit, and the payment is increasing due to a change in circumstances, but the increase hasn't yet been received	
Budgeting	Received if the household is already receiving Universal Credit to help pay for emergency household costs or for help getting a job or staying in work	

If a claimant fails to meet the requirements of their Claimant Commitment without a good reason, they may be subject to a sanction, resulting in a reduction to their Universal Credit standard allowance for a set time. The amount deducted is calculated as a percentage of the standard allowance and is dependent on the claimant's current circumstances and conditionality regime. Additional elements are not subject to sanction reductions.

Sanction reasons fall into four levels, and sanction length depends on the sanction level and the number of previous failures within the year.

Lowest	Failure to attend to take part in a Work-Focused Interview. The sanction lasts until the claimant attends or takes part in one, or moves to either the 'Working-no requirements' or 'No Work Requirements' conditionality regimes.	
Low	Sanction lasts until the claimant does what they previously failed to do and were sanctioned for or because the requirement is no longer appropriate or an alternative compliance condition has been met; plus 7, 14 or 28 days for the first, second or third low-level sanction in any 12-month period.	
Medium	Sanction lasts 28 days for the first sanction in any 12-month period and 91 days for a second medium-level sanction.	
High	Sanction lasts for 91 days for the first sanction in any 12-month period and 182 days for a second high-level sanction. The sanction length will be less than this if the claimant was under 18 at the point of the sanctionable failure.	

About these statistics

Conditionality Regimes

Conditionality regime specifies the category a claimant is in at the end of any given month. Conditionality refers to those work-related activities an eligible adult will have to carry out in order to retain eligibility for Universal Credit. Each eligible adult will fall into one of six conditionality regimes based on their capacity and circumstances. Different members of a household may be subject to the same or different requirements. As circumstances change claimants can also transition between different levels of conditionality. Conditionality Regimes are detailed in the following table:

No work requirements	Not expected to work at present. Health or caring responsibility prevents claimant from working or preparing for work.
Planning for work	Expected to work in the future. Lone parent/lead carer of child aged 1. Claimant required to attend periodic interviews to plan for their return to work.
Preparing for work	Expected to start preparing for future even with limited capability for work at the present time or parent of a child aged 2. The claimant is expected to take reasonable steps to prepare for working including Work Focused Interview.
Searching for work	Not working, or with very low earnings. Claimant is required to take action to secure work - or more/better paid work. The Work Coach supports them to plan their work search and preparation activity.
Working - with requirements	In work but could earn more, or not working but has a partner with low earnings.
Working - no requirements	Individual or household earnings over the level at which conditionality applies. Required to inform Department for Communities of changes of circumstances, particularly if at risk of decreasing earnings or losing job.

Additional Elements on Universal Credit

In addition to the standard allowance, there are additional elements in Universal Credit that a household may qualify for based on their circumstances:

Child	A claimant will qualify for the child element if they are responsible for any children who they normally live with.	
Childcare costs	A household will qualify for this element if they are currently paying for registered childcare whilst working.	
Limited capability for work	A claimant will be eligible if they satisfy the Work Capability Assessment (WCA). There are two amounts depending on the outcome of the WCA and whether the claimant was in receipt of a work-related activity component of Employment and Support Allowance immediately before claiming Universal Credit.	
Disabled child	A claimant will qualify for every child or young person that is in receipt of DLA or PIP or is registered blind.	
Carer	A household will qualify for this element if they are caring for a severely disabled person for at least 35 hours a week.	
Housing	A claimant will qualify if they are tenant responsible for paying the rent which the housing costs element will assist with.	

Data Quality Statement

The statistics contained within the publication and supplementary tables are subject to retrospective revision in any future releases. This is to account for retrospective actions on the Universal Credit Full Service system (UCFS). The methodology, structure and format of the measures for gathering these statistics are still in development and are also in the process of being quality assured. As such this may also lead to a revision of the figures contained within. These revisions are performed in accordance with T3.9 of the UK Statistics Authority Code of Practice for Statistics. Revised figures within these tables may cover from October 2017 to November 2021.