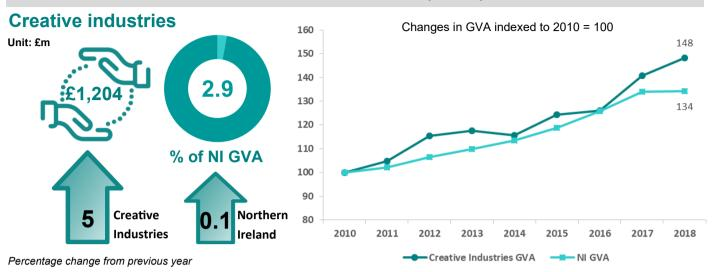


Creative Industries Economic Estimates

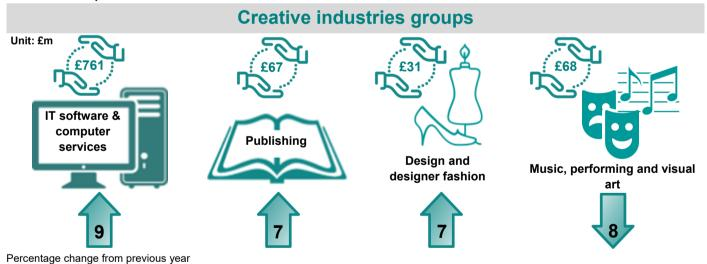


DCMS Sector Economic Estimates 2020

Gross Value Added (2018)



- Gross Value Added (GVA) for the creative industries was £1,204 million in 2018, representing 2.9% of Northern Ireland's total GVA.
- In absolute terms, GVA for the creative industries increased by 5% between 2017 and 2018 (£1,142 million to £1,204 million), compared to a 0.1% increase for total GVA. Overall, GVA for the creative industries has generally increased over the trend period from 2010 to 2018.



- Among the creative industries groups, IT software and computer services provided the greatest contribution to NI GVA (£761 million). This group also provided the largest annual average increase over 2010 2018 at 13% as well as the greatest increase in GVA compared with 2017 (9%).
- GVA for both Publishing and Design and designer fashion in 2017 and 2018 increased by 7%. Over the period 2010 to 2018, however, GVA for the former has decreased by 31%, with an annual average decrease of 5%.
- The largest decrease in GVA between 2017 and 2018 was in the Music, performing and visual art group (8%).

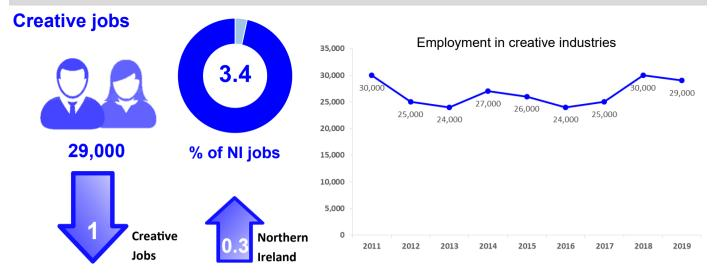
Businesses (2018)

Creative businesses



- In 2018, there were 3,200 creative businesses in Northern Ireland, accounting for 5.1% of all business units in Northern Ireland. The number of creative enterprises increased by 3% in 2018 compared with 2016.
- There were a total of around 63,100 businesses in Northern Ireland in 2018, an increase of 4% in 2016. The proportion of creative enterprises relative to all businesses in Northern Ireland remains steady at 5.1% from 2016 to 2018.

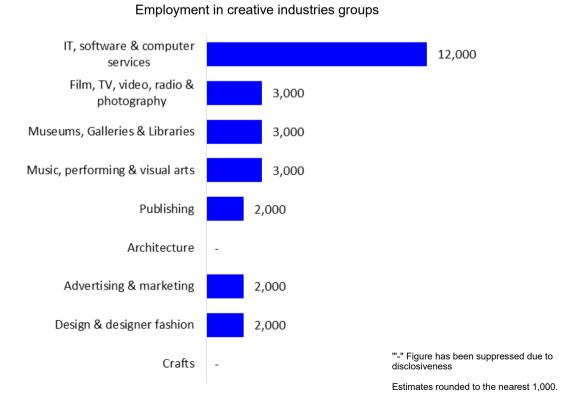
Employment (2019)



Percentage change from previous year

- In 2019, employment in the creative industries accounted for 29,000 jobs, representing 3.4% of total employment in Northern Ireland. This proportion of all jobs has remained steady at around 3% since 2012, with a peak of 4% in 2011 and 2018.
- The number of jobs in the creative industries decreased by less than 1% compared with 2018, while employment in Northern Ireland increased by 0.3%.

Creative industries groups



 Within the creative industries group, IT software and computer services provided the largest level of employment of around 12,000 jobs in 2019.

Definitions and technical notes

The Department for Communities (DfC) is the government lead on the creative industries in Northern Ireland. This publication covers gross value added (GVA) expressed in current prices (not taking into account inflation), jobs, and number of enterprises. The estimates in the publication are sourced from the Department for Digital, Culture, Media and Sport (DCMS) <u>Economic Estimates reports</u> published April 2020 and May 2020.

Sources:

- Gross Value Added (GVA) has been estimated for businesses within the Creative Industries using;
 approximate GVA (aGVA) from the Annual Business Survey (ABS) and Office for National Statistics (ONS) regional Gross Value Added balanced tables.
- Jobs/employment data are obtained from the Labour Force Survey (LFS) which forms part of the Annual Population Survey (APS).
- Data on the number of businesses is from the Annual Business Survey (ABS), available at the 4digit SIC 2007 code level.

Definitions:

Creative Industries - The creative industries are defined in the <u>2001 Creative Industries Mapping Document</u> as 'those industries which have their origin in individual creativity, skill and talent and which have a potential for wealth and job creation through the generation and exploitation of intellectual property'.

Based on this definition DCMS determined which occupation and industries should be considered creative. These were determined on the basis of creative intensity:

- 1. Through consultation a list of Creative Occupations were identified.
- 2. The proportion of creative jobs in each industry was calculated (the creative intensity).
- 3. Industries with creative intensity above a specified threshold are considered Creative Industries.

Gross Value Added (GVA) - GVA measures the contribution to the economy of each individual producer, industry or sector in the UK. It is used in the estimation of gross domestic product (GDP). The GVA estimates in this release have been produced to provide a ONS Regional GVA consistent estimate of GVA for Creative Industries Sectors.

Creative Businesses - A business is defined as any Reporting Unit held on the Inter Departmental Business Register (IDBR). A business is held on the IDBR if it is registered for Value Added Tax (VAT) with HM Revenue and Customs (HMRC); registered for a Pay As You Earn (PAYE) scheme with HMRC or an incorporated business registered at Companies House.

Creative Employment - Employment estimates are made up of all first and second jobs in each of the Creative Industries sectors. The jobs are included if it is in a Creative Industries sector, regardless of the occupation. For example, human resources in an advertising firm would be counted as being in the Creative Industries, despite the occupation not being creative.

The Standard Industrial Classification SIC 2007 - The Standard Industrial Classification is a means of classifying businesses according to the type of economic activity that they are engaged in.

Further information on the methodology can be found here - https://www.gov.uk/government/publications/dcms-sectors-economic-estimates-methodology