

# WEEKLY PUBLICATION OF THE LIVESTOCK AND MEAT COMMISSION

Saturday 13 July 2024

Issue No. 2829

# **DEADWEIGHT CATTLE TRADE**

## NI FACTORY BASE QUOTES FOR CATTLE

The state of the s					
(P/KG DW)	This Week 08/07/24	Next Week 15/07/24			
Prime					
U-3	454 - 462p	454 - 462p			
R-3	448 - 456p	448 - 456p			
0+3	442 - 450p	442 - 450p			
P+3	386 - 394p	386 - 394p			
Cows					
0+3	346 - 364p	346 - 368p			

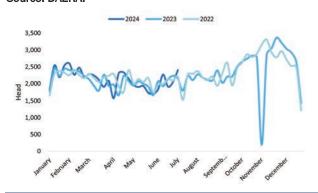
Cow quotes vary depending on weight and grade. Pricing policies vary from plant to plant. Producers are advised to check pricing policies before presenting cattle for slaughter.

# FQAS MART DATES JULY 2024

\*\*Please note date change for Kilrea Mart Clinic\*\*
Kilrea - Wednesday 17th July
Enniskillen - Thursday 18th July

LMC Farm Liaision Officer Terry White will be present at the locations outlined to assist FQAS members with scheme queries and offer advice. Terry is contactable on the FQAS Helpline: 028 9263 3024.

# Cow Throughput to date 2022-2024 Source: DAERA.



## REPORTED NI CATTLE PRICES - P/KG

W/E 06/07/24	Steers	Heifers	Young Bulls		
U3	483.1	484.3	475.1		
R3	476.4	477.4	471.7		
0+3	467.5	469.3	460.2		

\*Prices exclude AA, HER, WAG and Organic cattle

REPORTED COW PRICES NI - P/KG							
W/E		Weight	Bands				
06/07/24	<220kg	220-250kg	250-280kg	>280kg			
P1	240.8	260.6	276.5	293.1			
P2	261.9	293.0	310.5	331.8			
Р3	287.6	322.7	328.2	340.7			
03	264.0	334.5	347.8	356.8			
04	-	330.0	356.0	357.0			
R3	-	-	394.0	375.9			

#### **Deadweight Cattle Trade**

Base quotes for prime cattle have remained steady at 454-462p/kg, meanwhile base quotes for 0+3 cows increased mid-week to a range of 346-368p/kg, with similar quotes expected next week.

Last week prime cattle throughput remained steady with 6,375 head presented for slaughter. The number of cows processed locally increased by 358 head to a total of 2,402 head last week. There were fewer cattle imported for direct slaughter from ROI last week, with 119 prime cattle and 122 cows, a decline of 60 prime cattle and 32 cows from the week previous. Meanwhile, three prime animals and eight cows were exported for direct slaughter in ROI.

The deadweight prime cattle trade presented a mixed report in NI last week as the heifers and young bull categories reported an average decline of 1.7p/kg and 2.2p/kg respectively. However, the average R3 heifers and young bulls increased by 1p/kg and 3p/kg respectively. On the other hand, the average price paid for steers increased just over half a penny to 470.1p/kg and the average price paid for R3 steers increased 2.2p/kg to 479.5p/kg last week. The deadweight cow trade in NI continues its upwards trajectory with the average price paid for cows up 5.6p/kg to an average of 316.7p/kg. In R0I, the deadweight cattle trade weakened in both sterling and euro terms across the majority of grades last week. On average, the deadweight cattle trade in GB strengthened across the board last

# LAST WEEK'S DEADWEIGHT CATTLE PRICES (UK / ROI)

	V/E 07/24	Northern Ireland	Rep of Ireland	Scotland	Northern England	Midlands & Wales	Southern England	GB
	U3	482.7	447.5	487.2	493.7	486.4	491.5	489.5
	R3	479.5	440.1	486.8	489.2	483.7	483.4	485.4
Steers	R4	477.7	444.2	486.0	491.4	481.3	487.8	486.8
	03	467.4	431.3	473.6	477.6	469.3	467.2	471.3
	AVG	470.1	-	483.2	484.1	474.1	473.3	478.6
	U3	486.0	459.6	493.0	494.4	492.8	492.2	493.3
	R3	479.5	445.3	487.9	488.4	482.7	483.2	485.0
Heifers	R4	479.7	446.2	489.4	490.9	483.7	484.9	488.0
	03	467.8	437.5	468.5	474.1	466.4	464.4	467.9
	AVG	469.5	-	485.7	484.4	473.8	470.5	478.8
	U3	475.9	446.8	479.5	482.8	485.2	484.1	482.0
Young	R3	469.0	436.2	474.6	476.2	474.5	469.9	474.4
Bulls	03	452.2	420.1	445.0	447.1	450.6	466.4	450.3
	AVG	458.5	-	472.1	474.3	468.4	470.6	471.0
	e Cattle Reported	5,498	-	5,544	6,862	8,154	4,471	25,031
	03	355.3	371.0	386.4	390.8	387.1	389.8	388.9
	04	356.7	370.9	386.1	391.9	390.3	392.0	390.5
Cows	P2	317.6	344.8	350.9	351.8	343.6	345.7	346.4
	Р3	338.0	359.2	357.4	359.3	367.3	364.3	364.8
	AVG	316.7	-	382.2	368.2	358.7	349.8	361.6

Notes: (i) Prices are p/kg Sterling-ROI prices converted at 1 euro=84.70p Stg

(ii) Shading indicates a lower price than the previous week.

(iii) AVG is the average of all grades in the category, not just those listed

# LIVEWEIGHT CATTLE TRADE

# LATEST LIVEWEIGHT CATTLE MART PRICES N

DAILOT LIVEWEIGHT OATTLE WATER TRIOLOTAL								
W/E	1st QUALITY			2nd QUALITY				
06/07/24	From	То	Avg	From	То	Avg		
Finished Cattle (p/kg)	Finished Cattle (p/kg)							
Steers	270	313	283	225	269	247		
Friesians	221	243	232	210	219	214		
Heifers	260	290	274	200	259	230		
Beef Cows	225	275	245	130	224	175		
Dairy Cows	150	167	156	82	149	112		
Store Cattle (p/kg)								
Steers up to 400kg	350	434	370	250	349	285		
Steers 400kg - 500kg	350	434	370	250	349	285		
Steers over 500kg	255	285	270	200	254	225		
Heifers up to 450kg	255	285	270	200	254	225		
Heifers over 450kg	280	391	310	220	279	245		
Dropped Calves (£/head)								
Continental Bulls	425	795	500	280	420	345		
Continental Heifers	340	575	425	225	335	280		
Friesian Bulls	150	290	223	10	100	72		
Holstein Bulls	140	140	140	30	30	30		

#### DEADWEIGHT SHEEP TRADE

#### NI SHEEP BASE OUOTES

(P/Kg DW)	This Week 08/07/24	Next Week 15/07/24
R3 Lambs	580 - 590p	560 - 580p

### REPORTED NI SHEEP PRICES

(P/KG)	W/E 22/06/24	W/E 29/06/24	W/E 06/07/24		
D/W R3 Lambs	678.5	671.5	615.7		
D/W Lambs	676.0	669.1	612.3		
L/W Lambs	604.2	591.8	555.8		

# REGIONAL SHEEP PRICES (GB / ROI)

GB D/W Lambs	780.0	746.7	678.7
ROI D/W Lambs	696.3	679.9	650.9

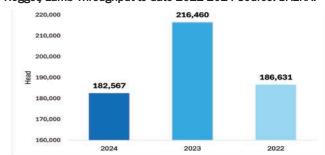
# **Deadweight Sheep Trade**

Base quotes for R3 grade lambs softened this week with base quotes for early next week expected to range from 560-580p/kg early next week with the plants paying up to 21kg, producers are reminded to use this as a starting point for negotiations as higher prices are available.

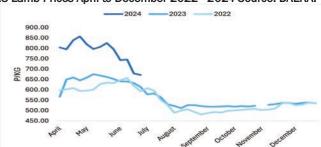
A total of 7,678 lambs were processed in NI plants last week, up 495 head from the week previous. Exports to ROI for direct slaughter are back 380 head on the week prior, with a total of 2,902 head of lambs transported to ROI for direct slaughter last week. Similarly, lamb exports to GB have weakened further with 350 lambs transported across the water for direct slaughter, a decline of 949 lambs from the week previous.

The deadweight lamb trade weakened last week in both NI and GB with reported declines of 56.8p/kg and 68p/kg respectively. The R3 lamb price in NI was back 55.8p/kg to an average paid price of 615.7p/kg, however this remains 37.7p/kg above the average price paid this week last year.

#### Hogget/Lamb Throughput to date 2022-2024 Source: DAERA.



R3 Lamb Prices April to December 2022 - 2024 Source: DAERA.



#### Information supplied by LMC / DAERA/ AHDB/ DAFM

LMC does not guarantee the accuracy or completeness of any third party information provided in this publication. LMC hereby disclaims any responsibility for error, omission or inaccuracy in the information, misinterpretation or any other loss, disappointment, negligence or damage caused by reliance on third party information.

Not for further publication or distribution without prior permission from LMC

#### **Contact LMC**

T: 028 9263 3000 E: bulletin@lmcni.com W: www.lmcni.com

#### Information

FQAS helpline: 028 9263 3024 Answerphone: 028 9263 3011