

# Antrim & Newtownabbey Council Area Profile

January 2016

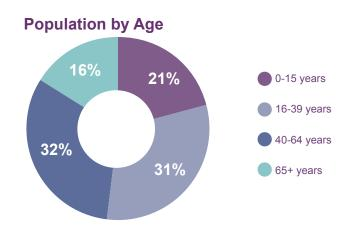
Sources: NISRA, Invest NI and Global Entrepreneurship Monitor

#### Population (2014)

Total
Population
139,966

8% of total

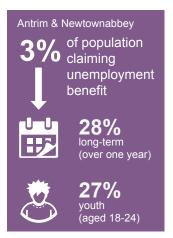
NI population

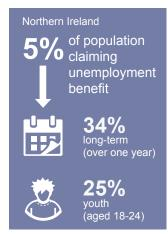


## Labour Market (2014)



Labour market is composed of Economically Inactive and Economically Active (latter includes those in employment AND those seeking work)





#### Jobs (2013)

55,079 employee jobs\*



\*These figures do not include the self-employed or agricultural labour

#### **Public/Private Sector Employment**



30%

Antrim & Newtownabbey

31% Northern

Ireland

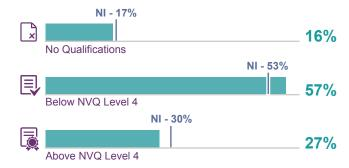


70%
Antrim &
Newtownabbey

69% Northern Ireland

# Earnings (2014) £21,823 Antrim & Newtownabbey £21,345 Northern Ireland Median gross annual earnings by place of work for full-time private sector employees

#### **Qualifications** (2014)



## **Business Base** (2014)

#### **Number of Registered Businesses**



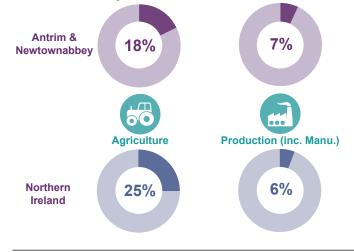
(This accounts for 5% of all the businesses in Northern Ireland)

#### **Businesses by Size**



Sub-totals based on rounded data

#### **Businesses by Sector**









# Entrepreneurship (2003-2014)



Based on the percentage of the population who have started or are in the process of starting a business

# Invest NI Support (2010-11 to 2014-15)

Support Provided by Invest NI

**Business Investment Secured** 

Total support = £78m

Total investment = £396m





Externally Owned Businesses

Locally Owned Businesses

#### **Tourism**

**Tourism Jobs (2013)** 

Total jobs in Antrim & Newtownabbey (8% of all jobs in Northern Ireland are within the tourist industry)



**Visitor Attractions (2014)** 



Antrim Castle Gardens was the most popular visitor attraction in 2014

Find out more about Tourism NI

investni.com

corporate information