

Newry, Mourne & Down Council Area Profile

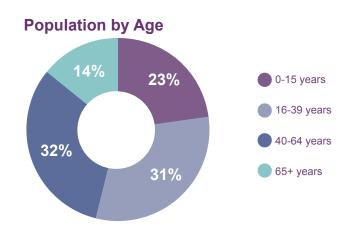
January 2016

Sources: NISRA, Invest NI and Global Entrepreneurship Monitor

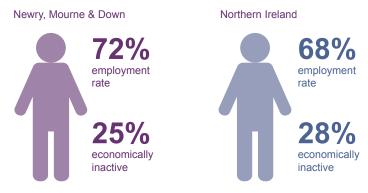
Population (2014)

Total **Population** 175,403 10% of total

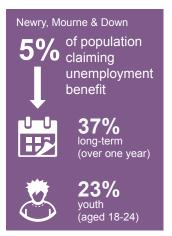
NI population

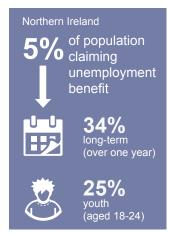


Labour Market (2014)



Labour market is composed of Economically Inactive and Economically Active (latter includes those in employment AND those seeking work)





Jobs (2013)

51,178 employee jobs*



*These figures do not include the self-employed or agricultural labour

Public/Private Sector Employment



28% Newry, Mourne : & Down

31% Northern Ireland

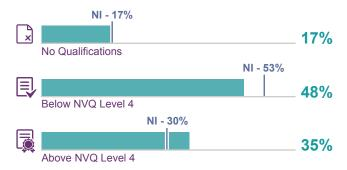


72%

69% Newry, Mourne Northern & Down Ireland

Earnings (2014) £20,000 Newry, Mourne & Down £21,345 Northern Ireland Median gross annual earnings by place of work for full-time private sector employees

Qualifications (2014)



Business Base (2014)

Number of Registered Businesses



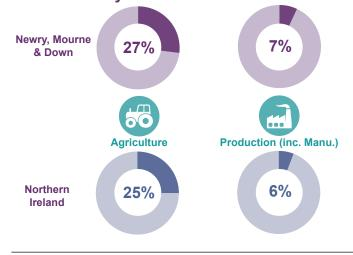
(This accounts for 11% of all the businesses in Northern Ireland)

Businesses by Size



Sub-totals based on rounded data *Counts under 5 have been supressed

Businesses by Sector









Entrepreneurship (2003-2014)



Based on the percentage of the population who have started or are in the process of starting a business

Invest NI Support (2010-11 to 2014-15)

Support Provided by Invest NI

Business Investment Secured

Total support = £32m

Total investment = £203m





Externally Owned BusinessesLocally Owned Businesses

Tourism

Tourism Jobs (2013)

Total jobs in Newry, Mourne & Down

9%

4,780 tourism jobs

(8% of all jobs in Northern Ireland are within the tourist industry)



Visitor Attractions (2014)



Murlough National Nature Reserve was the most popular visitor attraction in 2014

Find out more about Tourism NI

investni.com

corporate information