Fermanagh & Omagh Council Area Profile

June 2016

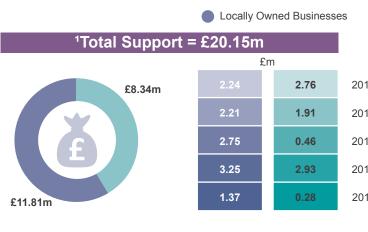
Sources: NISRA, Invest NI and Global Entrepreneurship Monitor

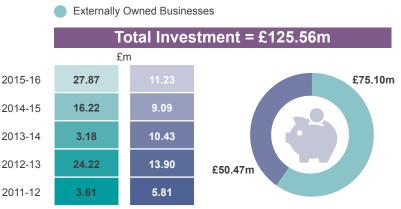
Invest NI Support (2011-12 to 2015-16)

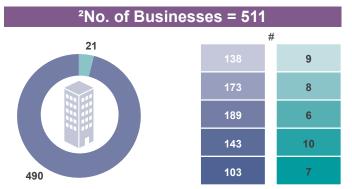
Invest


Northern

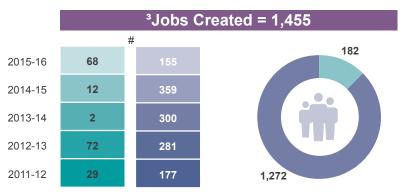
Ireland











Type of Support



Notes

1.Does not include £1.01m of support to External Delivery Organisations or universities, which contributes towards £1.31m of investment, as this benefits businesses across all of NI.

2. Totals may not add as a business can be supported in more than one year and can move from local to externally-owned during the 5 year period.

3.Jobs Promoted are jobs that businesses plan to create in coming years. Jobs Created are already in place. It is not possible to directly compare the two.



344

356

361

213

85

20

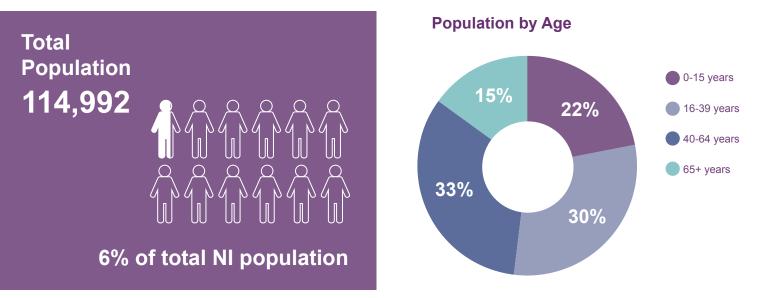
272

1,191

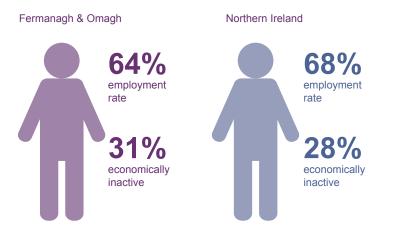
1,433

Statistical Context

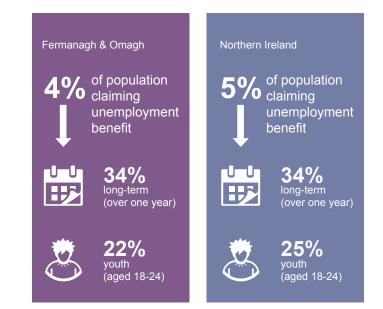
Population (2014)



Labour Market (2014)



Labour market is composed of Economically Inactive and Economically Active (latter includes those in employment AND those seeking work)



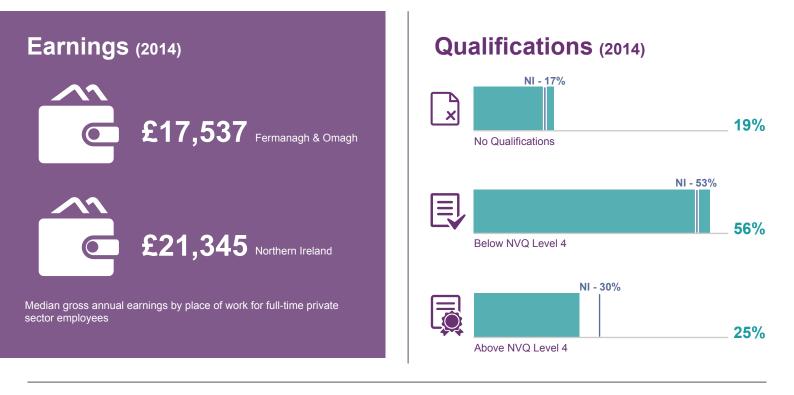
Jobs (2013)



*These figures do not include the self-employed or agricultural labour

Public/Private Sector Employment





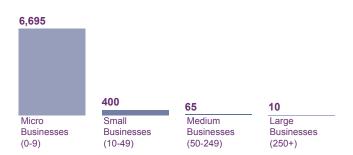
Business Base (2014)

Number of Registered Businesses

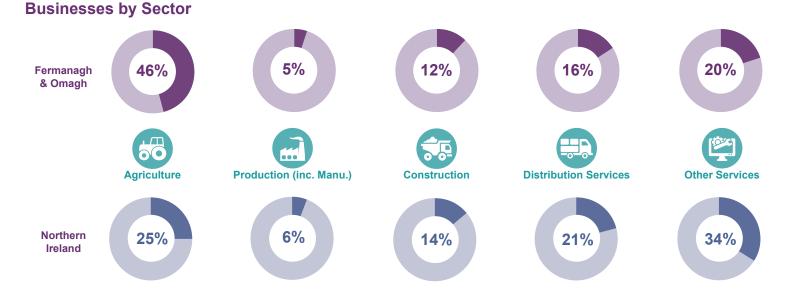


(This accounts for 11% of all the businesses in Northern Ireland)

Businesses by Size



Sub-totals based on rounded data

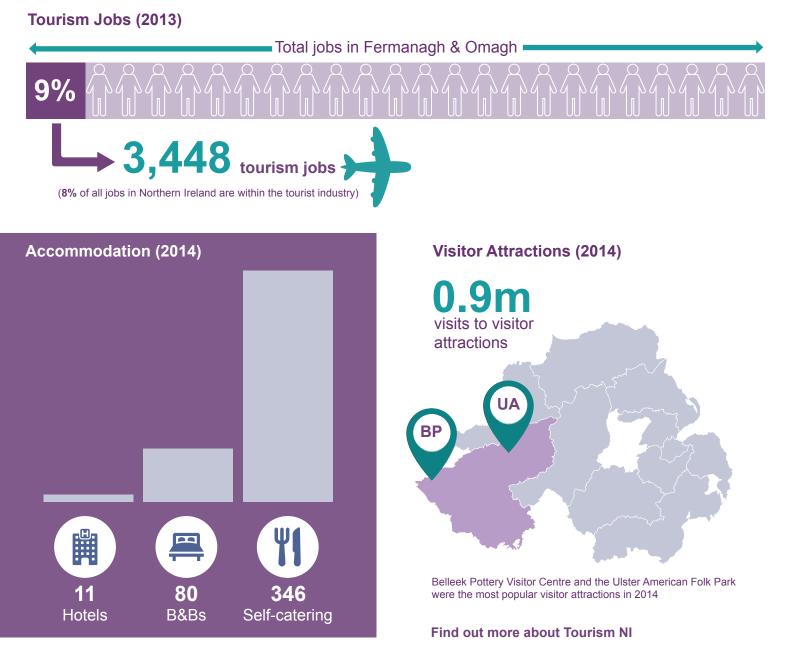


Entrepreneurship (2003-2014)



Based on the percentage of the population who have started or are in the process of starting a business

Tourism



investni.com

corporate information June 2016

6.6%