Invest Northern Ireland

Lisburn & Castlereagh **Council Area Profile**

June 2016

Sources: NISRA, Invest NI and Global Entrepreneurship Monitor

Invest NI Support (2011-12 to 2015-16)

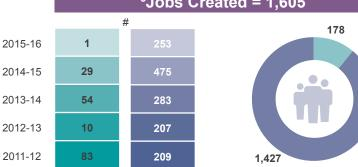


3

6

34

0



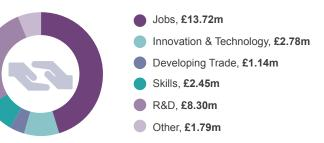
£9.99m

89

Type of Support

1.868

10



299

232

371

Notes

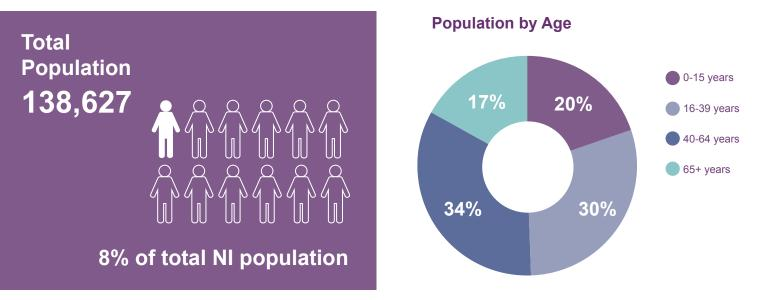
1.Does not include £1.37m of support to External Delivery Organisations or universities, which contributes towards £2.01m of investment, as this benefits businesses across all of NI.

2. Totals may not add as a business can be supported in more than one year and can move from local to externally-owned during the 5 year period.

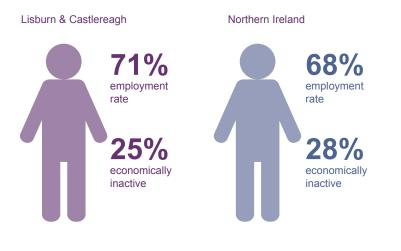
3. Jobs Promoted are jobs that businesses plan to create in coming years. Jobs Created are already in place. It is not possible to directly compare the two.

Statistical Context

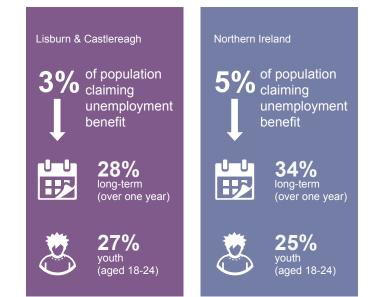
Population (2014)



Labour Market (2014)



Labour market is composed of Economically Inactive and Economically Active (latter includes those in employment AND those seeking work)



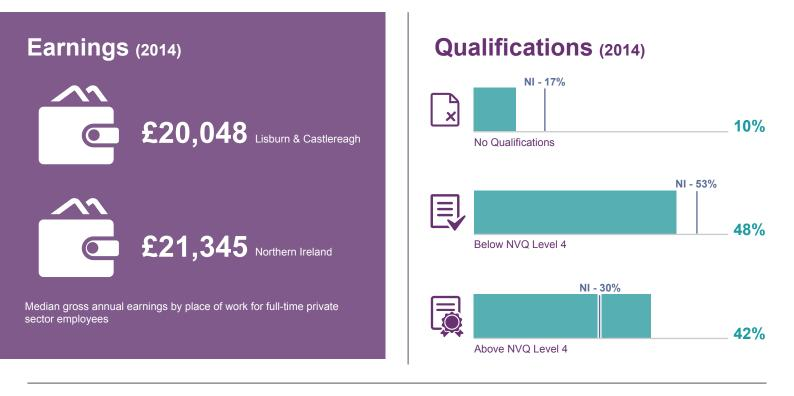
Jobs (2013)



*These figures do not include the self-employed or agricultural labour

Public/Private Sector Employment





Business Base (2014)

Number of Registered Businesses

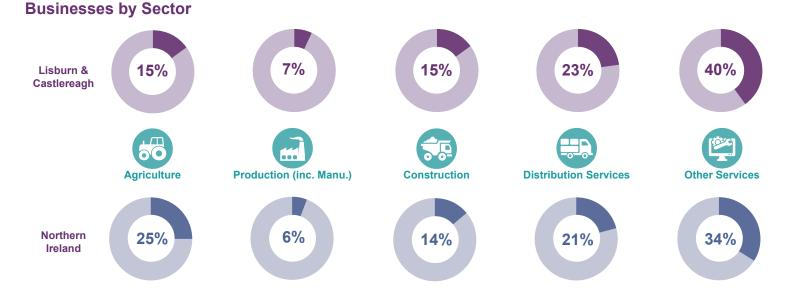


(This accounts for 6% of all the businesses in Northern Ireland)

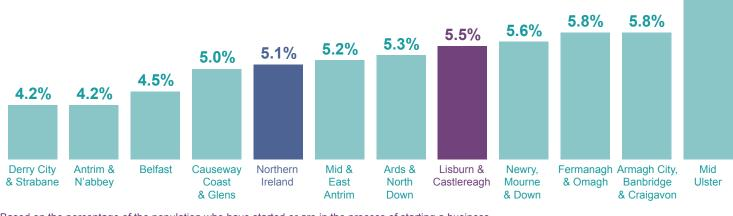
Businesses by Size



Sub-totals based on rounded data



Entrepreneurship (2003-2014)



Based on the percentage of the population who have started or are in the process of starting a business

Tourism

Tourism Jobs (2013)

Total jobs in Lisburn & Castlereagh 3,824 tourism jobs (8% of all jobs in Northern Ireland are within the tourist industry) Accommodation (2014) Visitor Attractions (2014) visits to visitor attractions Divis and Black Mountain Visitors Centre was the 4 32 58 most popular visitor attraction in 2014 B&Bs Hotels Self-catering

investni.com

corporate information June 2016

Find out more about Tourism NI

6.6%