
Prime Cattle Conformation and Fat Class Report Quarter 4 2022

Source: Livestock and Meat Commission

10 January 2023 Date: bulletin@lmcni.com Contact: Website www.lmcni.com

Title:





5

0.0%

0.0%

2.9%

1.8%

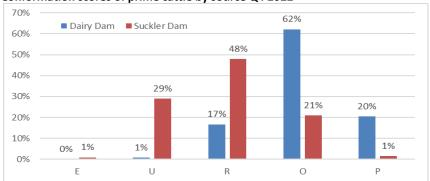
Proportion of total prime cattle by grade (5 point scale)

	1	1 2		4	5	
E	0.1%	0.3%	0.1%	0.0%	0.0%	
U	0.5%	5.4%	7.8%	2.2%	0.1%	
R	0.6%	7.0%	17.1%	8.5%	0.5%	
0	0.9%	8.3%	20.7%	9.6%	0.4%	
Р	1.5%	4.5%	3.5%	0.6%	0.0%	

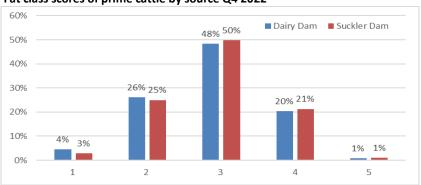
Source of prime cattle during Q4 2021 vs Q4 2022

	2021	2022
Suckler	55.2%	54.2%
Beef Cross	32.2%	33.2%
Dairy Sired	12.5%	12.5%

Conformation scores of prime cattle by source Q4 2022



Fat class scores of prime cattle by source Q4 2022



Conformation scores of heifers Q4 2022

Year	Е	U	R	0	Р
2021	0.2%	16.5%	40.5%	36.7%	6.1%
2022	0.2%	14.5%	37.7%	40.0%	7.5%

Fat class scores of heifers Q4 2022

Year	1 2 3		4	5				
2021	1.7%	9.7% 43.6	43.6%	41.6%	3.4%			
2022	2.4%	% 13.7% 46.7%		35.1%	2.1%			
Fat class scores of steers Q4 2022								

Conformation scores of steers Q4 2022

Year	E	U	R	0	Р
2021	0.4%	18.0%	33.0%	38.1%	10.6%
2022	0.4%	16.7%	31.1%	40.1%	11.7%

Year	1	2 3		4	5				
2021	3.3%	25.6%	55.7%	15.3%	0.2%				
2022	3.7%	28.3%	54.4%	13.4%	0.2%				
Fat class scores of young bulls Q4 2022									

Conformation scores of young bulls Q4 2022

Year	E	U	R	0	Р	Year	1	2	3
2021	2.1%	20.4%	30.8%	36.6%	10.1%	2021	6.5%	50.7%	39.9%
2022	1.8%	18.8%	29.9%	37.4%	12.1%	2022	8.0%	58.2%	31.9%

LMC does not guarantee the accuracy or completeness of any third party information provided in or included with this publication. LMC hereby disclaims any responsibility for error, omission or inaccuracy in the information, misinterpretation or any other loss, disappointment, negligence or damage caused by reliance on third party information.